MINI CATALOGUE











WE HAVE WHAT YOU WANT

Availability excellence is our mission. Several big Midlands based warehouses and production facilities hold millions of pounds worth of products and components ready for rapid despatch to valued customers throughout the UK and Europe.



READY TO USE

Not everyone wants to build a chair when delivered, no matter how easy. Our Good2Go service means you will receive a chair that has been hand-built at our factory, quality checked and signed off ready for you to use straight away.



TRY BEFORE YOU BUY

Before investing in an excellent quality chair why not test drive it first? Our sample service means you can try a product you are interested in for up to a week to ensure it "fits" you.



PLANNING YOUR SPACE

If you are looking to create a larger new office space with multiple workstations let us help you with our planning service.

It will ensure you make the most efficient use of your valuable space and create a pleasant environment.





EXPRESS DELIVERY

Our dedicated fleet of vehicles, and strong partnerships with key specialist logistics partners, means we achieve express delivery. Just as importantly our low damage model means items are in A1 shape when you receive them.



LET US TAKE THE STRAIN

From a single desk to a full office fit-out, our highly experienced delivery & installation teams deliver to any floor (subject to access), unpack, assemble and put in place. They even take away the packaging. A turnkey service to take care of everything for you.



GUARANTEED TO HELP

All our products carry a full warranty, backed by our UK based company, covering up to 10 years. Our confidence in the quality we achieve safeguards your investment in these exceptional office interior creations.



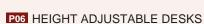
WEBSITE

You can learn more about these products, their features and benefits as well as look at specification sheets, exciting videos and extra image content by going to the website.

DESKING

We provide a wide range of options suitable for various environments, including contract-based and modular systems, classic desks, collaborative bench setups, and ergonomic Sit-Stand choices for health-conscious individuals.

Our offerings go beyond individual workspaces, encompassing solutions for boardrooms, meeting rooms, training facilities, conference spaces, breakout areas, and home offices.



P17 BLACK SERIES

P18 OSLO BENCH DESKS

P28 EVOLVE PLUS BENCH DESKS

P36 IMPULSE DESKS

P58 HOME OFFICE DESKS

P76 HIGH GLOSS FURNITURE

P82 OFFICE SCREENS





STORAGE

We provide a wide range of options suitable for various environments, including contract-based and modular systems, classic desks, collaborative bench setups, and ergonomic Sit-Stand choices for health-conscious individuals.

Our offerings go beyond individual workspaces, encompassing solutions for boardrooms, meeting rooms, training facilities, conference spaces, breakout areas, and home offices.



P72 IMPULSE STORAGE

P86 QUBE BY BISLEY STORAGE

P92 SECURITY



In the realm of office furnishings that can positively impact your well-being, seating undoubtedly takes a prime position.

We offer an extensive selection of chairs to suit all budgets and requirements, each backed by comprehensive warranties.

Our design team, who have substantial expertise in this specialised area, collaborate closely with our manufacturing units to produce exceptional seating solutions tailored for the modern office environment.















P122 TASK & OPERATOR

P152 HEAVY DUTY

P158 EXECUTIVE

P194 VISITOR & CONFERENCE

P216 STUDIO SOFT SEATING

P224 AGILE SOFT SEATING





ACCESSORIES

Much like a home, an office also benefits from those personal touches that make it uniquely inviting.

Our range extends beyond the essentials to include coat stands, desk organisers, and various supplementary components.

These finishing touches contribute to creating a well-equipped and comfortable workspace, making the daily routine more enjoyable.







P35 EVOLVE PLUS BENCH ACCESSORIES

P80 DESK ACCESSORIES

P236 WORKSPACE & ACCESSORIES

FURNITURE RANGES



FURNITURE RANGES



p18





HEIGHT ADJUSTABLE DESKING RANGE

OLSO RANGE

EVOLVE PLUS BENCH RANGE

IMPULSE CONTRACT FURNITURE RANGE







ITALIA TABLE RANGE



CONFERENCE & MEETING TABLES



AIR BACK TO BACK SIT-STAND

HEIGHT ADJUSTABLE DESKING

Sedentary working has now become widely recognised as one of the biggest health threats in the modern office.

Employees sitting at desks for long periods of time risk a possibility of developing a variety of conditions. Our Sit-Stand height adjustable desking provides a solution to the health at work challenge.

By using our Sit-Stand desking with a choice of four widths, three frames and six finishes, users will enjoy better general health that will also improve their efficiency at work.

Healthy and happy employees equal increased productivity and efficiency.



CRAFTSMANSHIP

Dual motors effortlessly elevate and securely uphold a maximum load of 120kg on your adaptable desktop.



USER FRIENDLY

The units are equipped with four memory presets, allowing you to store preferred positions for sitting, perching, and standing, with an extra slot to spare.



FEATURE RICH

Feature rich design includes 3 pin and USB power sockets and data cable points.



EXTEND

Furniture that grows with your team: Air Back to Back furniture's bench format means that this desk range can seamlessly grow with your team

FINISH OPTIONS





Beech (BCH)
*Please note the Black top finish is only available with cable ports.

AIR BACK TO BACK SIT-STAND





SLIMLINE 2 POD HEIGHT ADJUSTABLE DESK



Code	Width	Depth	Height	RRP
600mm Deep Tops w	ith Cable Ports			
HASCP2P12600	1200mm	1245mm	665-1315mm	£2,221
HASCP2P14600	1400mm	1245mm	665-1315mm	£2,247
HASCP2P16600	1600mm	1245mm	665-1315mm	£2,268
HASCP2P18600	1800mm	1245mm	665-1315mm	£2,291

- Smooth, powerful electronic dual motors
- 4 programmable optional memory height settings
- Large 665-1315mm height range
- Premium 120kg weight capacity
- Anti-trap safety stop feature
- Digital LED display
- Integrated with three UK plug sockets, two data ports, a USB-C and a USB port on each desk





2 POD HEIGHT ADJUSTABLE DESK NEW!



- Smooth, powerful electronic dual motors
- 4 programmable optional memory height settings
- Large 665-1315mm height range
- Premium 120kg weight capacity
- Anti-trap safety stop feature
- Digital LED display
- Integrated with three UK plug sockets, two data ports, a USB-C and a USB port on each desk

Code	Width	Depth	Height	RRP
800mm Deep Tops w	ith Scalloped E	dge		
HASSE2P12800	1200mm	1645mm	665-1315mm	£2,221
HASSE2P14800	1400mm	1645mm	665-1315mm	£2,247
HASSE2P16800	1600mm	1645mm	665-1315mm	£2,268

Code	Width	Depth	Height	RRP	
800mm Deep Tops with Cable Ports					
HASCP2P12800	1200mm	1645mm	665-1315mm	£2,221	
HASCP2P14800	1400mm	1645mm	665-1315mm	£2,247	
HASCP2P16800	1600mm	1645mm	665-1315mm	£2,268	
HASCP2P18800	1800mm	1645mm	665-1315mm	£2,291	

Code	Width	Depth	Height	RRP
Olso 800mm Deep To	pps with Scallo	ped Edge		
OSHA2P12	1200mm	1645mm	665-1315mm	£2,221
OSHA2P14	1400mm	1645mm	665-1315mm	£2,247
OSHA2P16	1600mm	1645mm	665-1315mm	£2,268























Grey Oak (GRY) Beech (BCH) Maple (MPE)
*Please note the Black top finish is only available with cable ports

Oak (OAK)

() Walnut (WNT)

) White (WHT)

Black* (BLK) Oslo Option

SLIMLINE 4 POD HEIGHT ADJUSTABLE DESK NEW!

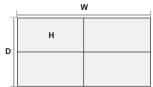






Code	Width	Depth	Height	RRP
600mm Deep Tops w	ith Cable Ports			
HASCP4P12600	2400mm	1245mm	665-1315mm	£4,442
HASCP4P14600	2800mm	1245mm	665-1315mm	£4,494
HASCP4P16600	3200mm	1245mm	665-1315mm	£4,536
HASCP4P18600	3600mm	1245mm	665-1315mm	£4,582

- Smooth, powerful electronic dual motors
- 4 programmable optional memory height settings
- Large 665-1315mm height range
- Premium 120kg weight capacity
- Anti-trap safety stop feature
- Digital LED display
- Integrated with three UK plug sockets, two data ports, a USB-C and a USB port on each desk





4 POD HEIGHT ADJUSTABLE DESK



Code	Width	Depth	Height	RRP		
800mm Deep Tops with Scalloped Edge						
HASSE4P12800	2400mm	1645mm	665-1315mm	£4,442		
HASSE4P14800	2800mm	1645mm	665-1315mm	£4,494		
HASSE4P16800	3200mm	1645mm	665-1315mm	£4,536		
Code	Width	Depth	Height	RRP		

Width	Depth	Height	RRP
ith Cable Ports			
2400mm	1645mm	665-1315mm	£4,442
2800mm	1645mm	665-1315mm	£4,494
3200mm	1645mm	665-1315mm	£4,536
3600mm	1645mm	665-1315mm	£4,582
	ith Cable Ports 2400mm 2800mm 3200mm	ith Cable Ports 2400mm 1645mm 2800mm 1645mm 3200mm 1645mm	2400mm 1645mm 665-1315mm 2800mm 1645mm 665-1315mm 3200mm 1645mm 665-1315mm

Code	wiath	Depth	neignt	KKF		
Olso 800mm Deep Tops with Scalloped Edge						
OSHA4P12	2400mm	1645mm	665-1315mm	£4,442		
OSHA4P14	2800mm	1645mm	665-1315mm	£4,494		
OSHA4P16	3200mm	1645mm	665-1315mm	£4,536		





- Smooth, powerful electronic dual motors
- 4 programmable optional memory height settings
- Large 665-1315mm height range
- Premium 120kg weight capacity
- Anti-trap safety stop feature
- Digital LED display
- Integrated with three UK plug sockets, two data ports, a USB-C and a USB port on each desk



White Legs (*S) Legs (*W) Legs (*B)



















Black

Grey Oak (GRY)

Beech (BCH) Maple (MPE) *Please note the Black top finish is only available with cable ports.

Oak (OAK)

Walnut (WNT)

White (WHT)

Oslo Option Black* (BLK) (White with Warm Oak trim)

SLIMLINE 6 POD HEIGHT ADJUSTABLE DESK NEW!

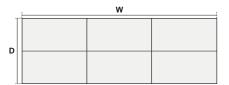







Code	Width	Depth	Height	RRP
600mm Deep Tops w	ith Cable Ports	·		
HASCP6P12600	3600mm	1245mm	665-1315mm	£6,663
HASCP6P14600	4200mm	1245mm	665-1315mm	£6,741
HASCP6P16600	4800mm	1245mm	665-1315mm	£6,804
HASCP6P18600	5400mm	1245mm	665-1315mm	£6,873

- Smooth, powerful electronic dual motors
- 4 programmable optional memory height settings
- Large 665-1315mm height range
- Premium 120kg weight capacity
- Anti-trap safety stop feature
- Digital LED display
- Integrated with three UK plug sockets, two data ports, a USB-C and a USB port on each desk





6 POD HEIGHT ADJUSTABLE DESK NEW!



- Oslo Option
- Smooth, powerful electronic dual motors
- 4 programmable optional memory height settings
- Large 665-1315mm height range
- Premium 120kg weight capacity
- Anti-trap safety stop feature
- Digital LED display
- Integrated with three UK plug sockets, two data ports, a USB-C and a USB port on each desk

Code	Width	Depth	Height	RRP	
800mm Deep Tops with Scalloped Edge					
HASSE6P12800	3600mm	1645mm	665-1315mm	£6,663	
HASSE6P14800	4200mm	1645mm	665-1315mm	£6,741	
HASSE6P16800	4800mm	1645mm	665-1315mm	£6,804	

Code	Width	Depth	Height	RRP
800mm Deep Tops w	ith Cable Ports			
HASCP6P12800	3600mm	1645mm	665-1315mm	£6,663
HASCP6P14800	4200mm	1645mm	665-1315mm	£6,741
HASCP6P16800	4800mm	1645mm	665-1315mm	£6,804
HASCP6P18800	5400mm	1645mm	665-1315mm	£6,873

Code	Width	Depth	Height	RRP
Olso 800mm Deep To	op with Scallop	ed Edge		
OSHA6P12	3600mm	1645mm	665-1315mm	£6,663
OSHA6P14	4200mm	1645mm	665-1315mm	£6,741
OSHA6P16	4800mm	1645mm	665-1315mm	£6,804

	—	W	
D			





















White Legs (*S) Legs (*W) Legs (*B)

Black

Grey Oak (GRY) Beech (BCH)

Maple (MPE) *Please note the Black top finish is only available with cable ports

Oak (OAK)

Walnut (WNT)

White (WHT)

Black* (BLK) Oslo Option (White with Warm Oak trim)

AIR BACK-TO-BACK DESK ACCESSORIES





Black Extendable Cable Management Tray (Universal)



Universal (Strap) PC Holder



Cable Spine





HALB12-16GRY Linking Bar

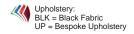




Code	Colour	Width	Depth	Height	RRP
Cable Managemer			Deptiii	rioigiit	Tata
HACTWHT	White	800mm	174mm	75mm	£84
HACTSILV	Silver	800mm	174mm	75mm	£84
HACTBLK	Black	800mm	174mm	75mm	£84
UCTWHT	White	660-1150mm	110mm	113mm	£104
UCTSILV	Silver	660-1150mm	110mm	113mm	£104
UCTBLK	Black	660-1150mm	110mm	113mm	£104
Linking Bar					
HALB12-16WHT	White	1600mm	-	-	£62
HALB12-16GRY	Silver	1200-1600mm	-	-	£62
HALB12-16BLK	Black	1200-1600mm	-	-	£62
HALB18WHT	White	1800mm	-	-	£62
HALB18GRY	Silver	1800mm	-	-	£62
HALB18BLK	Black	1800mm	-	-	£62
Cable Spine					
HABBCSWHT	White	1320mm	-	-	£99
HABBCSSILV	Silver	1320mm	-	-	£99
HABBCSBLK	Black	1320mm	-	-	£99
PC Holder					
IP000091	Silver	205mm	465mm	450mm	£154
Monitor Arms					
SMABLK	Black	-	-	-	£175
DMABLK	Black	-	-	-	£263

BACK-TO-BACK SCREENS NEW!







HACS12BBBLK Air Back-To-Back 1200 x 800 Screen


Back-To-Back Screens

Code	Width	Depth	Height	RRP	44
HASC12BB	1200mm	20mm	800mm	£212	£288
HASC14BB	1400mm	20mm	800mm	£238	£314
HASC18BB	1600mm	20mm	800mm	£260	£336
HASC16BB	1800mm	20mm	800mm	£282	£359





4 Pod 1400 Air Back-To-Back Desk, White Legs with 2x 1400 x 800 Screen



AIR HEIGHT ADJUSTABLE DESKING



AIR SIT-STAND



SLIMLINE HEIGHT ADJUSTABLE DESK WITH CABLE PORTS



Code	Width	Depth	Height	RRP
600mm Deep T	ops with Cable	Ports		
HASCP126	1200mm	600mm*	660-1310mm	£1,058
HASCP146	1400mm	600mm*	660-1310mm	£1,070
HASCP166	1600mm	600mm*	660-1310mm	£1,080
HASCP186	1800mm	600mm*	660-1310mm	£1,091

^{*}Please note that the foot plate is 700mm

- Space saving slimline 600mm deep desktop
- Dual 80mm cable management ports
- Smooth, powerful electronic dual motors
- 4 programmable optional memory height settings
- Large 660-1310mm height range
- Premium 120kg weight capacity
- Anti-trap safety stop feature
- Digital LED display
- Choice of 7 wood finishes and 3 leg colours



HEIGHT ADJUSTABLE DESK



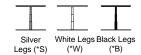


& Black Leg

Width	Depth	Height	RRP				
800mm Deep Tops with Cable Ports							
1200mm	800mm	660-1310mm	£1,058				
1400mm	800mm	660-1310mm	£1,070				
1600mm	800mm	660-1310mm	£1,080				
1800mm	800mm	660-1310mm	£1,091				
Width	Depth	Height	RRP				
800mm Deep Tops without Cable Ports							
ops without Ca	ble Ports						
ops without Ca 1200mm	ble Ports 800mm	660-1310mm	£1,052				
		660-1310mm	£1,052 £1,064				
1200mm	800mm						
	1200mm 1400mm 1600mm 1800mm	1200mm 800mm 1400mm 800mm 1600mm 800mm 1800mm 800mm	Deps with Cable Ports 1200mm 800mm 660-1310mm 1400mm 800mm 660-1310mm 1600mm 800mm 660-1310mm 1800mm 800mm 660-1310mm				

- Full depth 800mm desktop
- Dual 80mm cable management ports
- Smooth, powerful electronic dual motors
- 4 programmable optional memory height settings
- Large 660-1310mm height range
- Premium 120kg weight capacity
- Anti-trap safety stop feature
- Digital LED display
- Choice of 7 wood finishes and 3 leg colours




















Grey Oak (GRY) Beech (BCH) Maple (MP *Please note the Black top finish is only available with cable ports.

Walnut (WNT) White (WHT)

Black* (BLK)

HEIGHT ADJUSTABLE TRIANGULAR PISTE FOOT (OPTIONAL EXTRA)



- Triangular piste design
- Adds extra stability

*Foot pair option only, desk frame not included. See page 13.

Code	Colour	Width	Depth	Height	RRP
AIRPSTFTWHT*	White	100mm	600mm	462mm	£109
AIRPSTFTSILV*	Silver	100mm	600mm	462mm	£109
AIRPSTFTBLK*	Black	100mm	600mm	462mm	£109



AIR STEEL MODESTY PANELS (OPTIONAL EXTRA)







- Modesty panel
- Sleek steel design sturdy under-desk fixture
- Helps to maintain privacy
- Suitable for height adjustable & standard desks

Code	Colour	Width	Depth	Thickness	RRP
HAMPWHT*	White	1000mm	500mm	1.2mm	£140
HAMPSILV*	Silver	1000mm	500mm	1.2mm	£140
HAMPBLK*	Black	1000mm	500mm	1.2mm	£140

^{*}Please note that the price shown is for the modesty panel only.

AIR SIT-STAND DESK ACCESSORIES



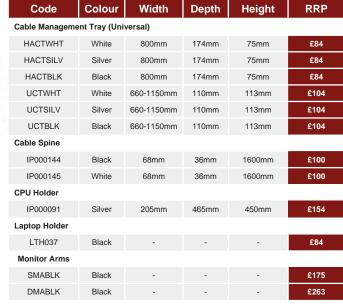




Universal (Strap) CPU Holder



(Universal)



Air Sit-Stand Leg Frame Only

Code	Options	RRP
HASLF	Silver Leg Frame Only	£995
HAWLF	White Leg Frame Only	£995
HABLF	Black Leg Frame Only	£995








AIR DESK MOUNTED SCREENS







HASC14BLK 1400 x 400 Air Desk Mounted Black Screen

Air Desk Mounted Screens

Code	Width	Depth	Height	RRP	≪ ()
HASC12	1200mm	20mm	400mm	£154	£203
HASC14	1400mm	20mm	400mm	£167	£216
HASC16	1600mm	20mm	400mm	£175	£251
HASC18	1800mm	20mm	400mm	£188	£264

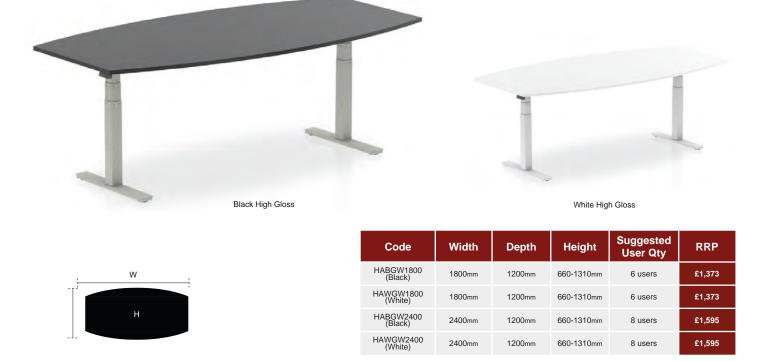


AIR SIT-STAND

HEIGHT ADJUSTABLE BOARDROOM TABLES



HIGH GLOSS HEIGHT ADJUSTABLE WRITABLE BOARDROOM TABLES







BLACK SERIES

HEIGHT ADJUSTABLE DESK WITH CABLE PORTS

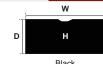


- Powerful twin motors provide smooth movement
- 4x pre-programmable height settings
- Adjustable feet, for levelling and anti-rock
- 40mm per second height adjustment speed
- 120kg weight capacity



Code	widii	Depui	neigni	NNF			
600mm Deep Top With Cable Ports							
HASBS126BLK	1200mm	600mm*	660-1310mm	£1,058			
HASBS146BLK	1400mm	600mm*	660-1310mm	£1,070			
HASBS166BLK	1600mm	600mm*	660-1310mm	£1,080			
HASBS186BLK	1800mm	600mm*	660-1310mm	£1,091			
*Please note that the	foot plate is 70	0mm					
Code	Width	Depth	Height	RRP			
800mm Deep Top	With Cable Por	rts					
HASBS128BLK	1200mm	800mm	660-1310mm	£1,058			
HASBS148BLK	1400mm	800mm	660-1310mm	£1,070			
LIACDC4CODLIZ	1000	000	000 4040	C4 000			

800mm

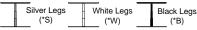


660-1310mm

Black (BLK)

£1,091







Black



Width

Code

IPLSTBS188BLK

HASBS188BLK

1800mm



White Frame

POST LEG STRAIGHT TABLES



RRP

Suggested

User Qty

- Sleek All-Black finish
- Sturdy 25mm thick top
- Dual cable ports and central cut-out
- Sturdy cylinder post leg
- 2mm protective edging
- Heat resistant finish



600mm Deep Top With Cable Ports							
IPLSTBS126BLK	1200mm	600mm	740mm	2 users	£368		
IPLSTBS146BLK	1400mm	600mm	740mm	2-4 users	£393		
IPLSTBS166BLK	1600mm	600mm	740mm	4 users	£411		
IPLSTBS186BLK	1800mm	600mm	740mm	4 users	£446		
Code	Width	Depth	Height	Suggested User Qty	RRP		
Code 800mm Deep Top		•	Height		RRP		
		•	Height		RRP		
800mm Deep Top	With Cable F	Ports	Ü	User Qty			

Height

740mm

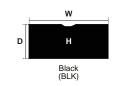
Depth

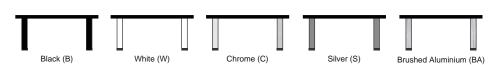
800mm





1800mm









OSLO RANGE

In Norway, they call it design fortreffelighet, we call it design excellence. Oslo bench desking is the embodiment of that philosophy.

It melds beautifully structured polar white desktops with a polished solid timber curved leg. The natural tone of the wood legs is reflected with a highlighted desktop edge that blends with the natural wood hue. A flyover desktop appears to float above the strong frame giving a spacious look to the ensemble.

Wire management has been created with a triple port design to the tops enabling cables to be fed through a large centra scallop or a side cable wave at each end. Even uneven flooring is no problem with discreet floor levellers fitted on every leg to adjust to different planes.

The white tops are made from high-grade MFC which are heat and stain resistant and provide every office with a Scandinavian oye appell (or eye appeal as we say).

OSLO BENCH



BACK TO BACK POD OF TWO DESKS PAGE 21



BACK TO BACK TWO POD DESK EXTENSION KIT PAGE 21



BACK TO BACK POD OF FOUR DESKS PAGE 22



BACK TO BACK POD OF SIX DESKS PAGE 22



SINGLE STARTER DESK PAGE 23



SINGLE ROW DESK EXTENSION KIT PAGE 23



SINGLE ROW POD OF TWO DESK SET PAGE 24



SINGLE ROW POD OF THREE DESK SET PAGE 24



OSLO ACCESSORIES PAGE 25



OSLO BOARDROOM TABLE RANGE PAGE 26



OSLO AIR SIT STAND DESK PAGE 25



OSLO AIR BACK TO BACK SIT STAND DESK PAGE 25



OSLO BENCH

Inject some Scandinavian design delight into your workspace with the Oslo Bench. The natural wood legs support a flyover desktop in stunning polar White with a wood highline contract edge.

Oslo creates a stunning working environment that encourages teamwork, efficiency and provides a stylish workspace that anyone would aspire to inhabit.

Desks feature:

- Triple cable management scallops
- Flyover sliding desktops
- Integrated location for screens
- 25mm heat and stain resistant tops
- 2mm thick ABS colour contrast edging
- Strong steel subframe
- Floor levellers

Step 1

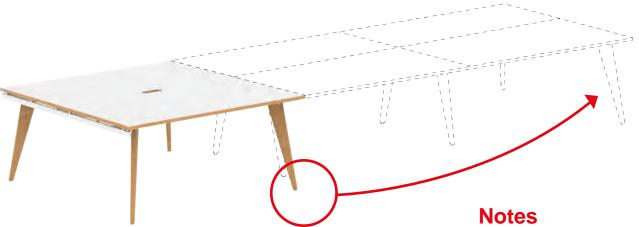
Decide on either a single starter desk or a back-to-back pod of two desks (shown below in colour)

Step 2

Add an extension unit to match with your starter set-up in Step 1.

This means an extension single desk unit, or a twin desk unit depending on the original starter choice.

The dotted line indicates how a back-to-back extension adds to a back-to-back starter desk set.



Each extension desk comes with a smaller inset leg unit, which gives users improved leg space under the desk and provides an economical way to extend the starter desk.

One of the two full-depth leg units that come with the starter unit then goes at the end of the desking suite as shown with the dotted line on the right to finish off the run.



OSLO BACK TO BACK POD OF TWO STARTER DESKS



- Back to back desk set-up for teamwork pod
- Solid wood Warm Oak finish legs
- Two user desk configuration
- 25mm thick desktop surface
- Scalloped edge for easy cable management
- Adjustable feet for floor levelling



Code	Width	Depth	Height	RRP
OS2P12	1200mm	1600mm	750mm	£1,004
OS2P14	1400mm	1600mm	750mm	£1,031
OS2P16	1600mm	1600mm	750mm	£1,061




OSLO BACK TO BACK TWO POD DESK EXTENSION KIT

- Back to back desk extension set for the expansion of two pod desk set
- Inset leg system provides optimal user space
- Solid wood Warm Oak finish legs
- 25mm thick desktop surface
- Scalloped edge and sliding tops for easy cable management
- Adjustable feet for floor levelling

Code	Width	Depth	Height	RRP
OSXT12	1200mm	1600mm	750mm	£658
OSXT14	1400mm	1600mm	750mm	£686
OSXT16	1600mm	1600mm	750mm	£716





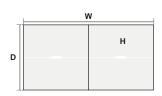
OSLO BACK TO BACK POD OF FOUR DESKS



- Four user desk configuration
- Can be further extended using two pod extension desk sets
- Solid wood Warm Oak finish legs

Code	Width	Depth	Height	RRP
OS4P12	2400mm	1600mm	750mm	£1,630
OS4P14	2800mm	1600mm	750mm	£1,684
OS4P16	3200mm	1600mm	750mm	£1,745





OSLO BACK TO BACK POD OF SIX DESKS

- Inset leg system provides optimal user space
- Can be further expanded using two pod extension desk sets
- Solid wood Warm Oak finish legs
- Six user desk configuration
- 25mm thick desktop surface
- Scalloped edge for easy cable management
- Adjustable feet for floor levelling

Code	Width	Depth	Height	RRP
OS6P12	3600mm	1600mm	750mm	£2,252
OS6P14	4200mm	1600mm	750mm	£2,338
OS6P16	4800mm	1600mm	750mm	£2,427



	<u> </u>	w	
D		н	

Options: White with

OSLO SINGLE STARTER DESK



- Single desk starter unit
- Height adjusting floor levellers
- Solid wood Warm Oak finish legs
- Traditional rectangular shape
- 800mm depth workspace surface
- 25mm thick desktop surface
- Adjustable feet for floor levelling

Code	Width	Depth	Height	RRP
OSS12	1200mm	800mm	750mm	£583
OSS14	1400mm	800mm	750mm	£596
OSS16	1600mm	800mm	750mm	£612



OSLO SINGLE DESK EXTENSION KIT

- Extension unit to add to starter desk
- Height adjusting floor levellers
- Solid wood Warm Oak finish legs
- Traditional rectangular shape
- 800mm depth workspace surface
- Adjustable feet for floor levelling

Code	Width	Depth	Height	RRP
OSR112	1200mm	800mm	750mm	£423
OSR114	1400mm	800mm	750mm	£439
OSR116	1600mm	800mm	750mm	£452



OSLO SINGLE ROW POD OF TWO DESK SET



- Two single desks in a row
- Can be further expanded using single extension desk sets
- Solid wood Warm Oak finish legs

Code	Width	Depth	Height	RRP
OSR212	2400mm	800mm	750mm	£974
OSR214	2800mm	800mm	750mm	£1,003
OSR216	3200mm	800mm	750mm	£1,031



OSLO SINGLE ROW POD OF THREE DESK SET

- Three single desks in a row
- Further expansion with single extension desk sets
- Solid wood Warm Oak finish legs

Code	Width	Depth	Height	RRP
OSR312	3600mm	800mm	750mm	£1,365
OSR314	4200mm	800mm	750mm	£1,407
OSR316	4800mm	800mm	750mm	£1,452



OSLO AIR SIT-STAND DESKS





- Full depth 800mm desktop
- Smooth, powerful electronic dual motors
- 4 programmable optional memory height settings
- Large 660-1310mm height range
- Premium 120kg weight capacity
- Anti-trap safety stop feature
- Digital LED display
- · Optional modesty panel

OSLO AIR SIT-STAND DESKS

Code	Width	Depth	Height	RRP
OSSHA12	1200mm	800mm	660-1310mm	£1,072
OSSHA14	1400mm	800mm	660-1310mm	£1,084
OSSHA16	1600mm	800mm	660-1310mm	£1,094

OSLO BACK TO BACK AIR SIT-STAND DESKS

Code	No. of Desks	Width	Depth	Height	RRP
OSHA2P12WHT	2	1200mm	1645mm	665-1315mm	£2,221
OSHA2P14WHT	2	1400mm	1645mm	665-1315mm	£2,247
OSHA2P16WHT	2	1600mm	1645mm	665-1315mm	£2,268

^{*}For full Back To Back Air Sit-Stand desks please see page 8-10

DESKTOP SCREEN & CABLE MANAGEMENT

DESKTOP SCREEN





Code	Width	Depth	Height	RRP	«
LES12	1200mm	25mm	400mm	£198	£240
LES14	1400mm	25mm	400mm	£220	£262
LES16	1600mm	25mm	400mm	£227	£269

OSLO CABLE MANAGEMENT TRAY



Code	Width	Depth	Height	RRP
OBCTW*	1100mm	200mm	200mm	£104
UTCSILV	660-1150mm	110mm	113mm	£104
UTCWHT	660-1150mm	110mm	113mm	£104
UTCBLK	660-1150mm	110mm	113mm	£104

^{*}OBCTW only suitable with the back to back or boardroom table configurations.

OSLO SQUARE BOARDROOM TABLE



- Single solid wood top
- Height adjusting feet
- Solid wood Warm Oak finish legs



OSLO BOARDROOM TABLE EXTENSION KIT

- Single solid wood top
- Height adjusting feet
- Inset leg system provides optimal user space
- Solid wood Warm Oak finish legs

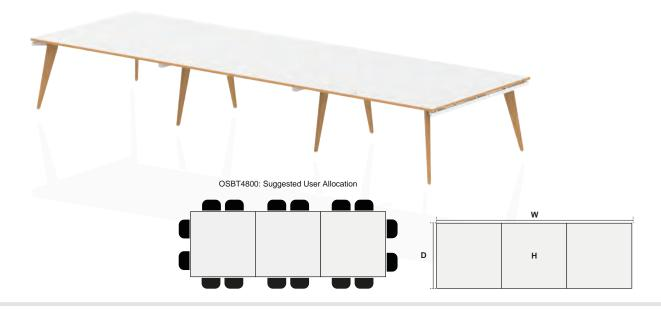
Code	Width	Depth	Height	Suggested User Qty	RRP
OSBTXT1600	1600mm	1600mm	750mm	6 users	£721
	D	H	Sc	uggested User Alloca	tion

OSLO EXTENDED RECTANGULAR BOARDROOM TABLE



- Inset leg system provides optimal user space
- Can be further extended using Boardroom Extension Unit
- Floor levelling feet
- Solid wood Warm Oak finish legs

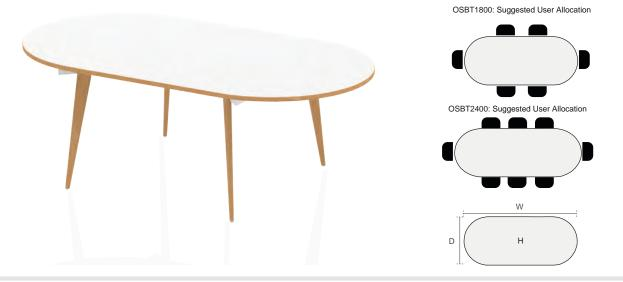
Code	Width	Depth	Height	Suggested User Qty	RRP
OSBT3200	3200mm	1600mm	750mm	12 users	£1,756
OSBT4800	4800mm	1600mm	750mm	16 users	£2,444



OSLO OVAL BOARDROOM TABLE

- Oval shaped standalone unit
- Floor levelling feet
- Solid wood Warm Oak finish legs

Code	Width	Depth	Height	Suggested User Qty	RRP
OSBT1800	1800mm	1000mm	750mm	6 users	£784
OSBT2400	2400mm	1000mm	750mm	8 users	£854





EVOLVE PLUS BENCH

Experience workspace perfection with the Evolve Plus bench desking system.

It's more than just a desk; it's a masterpiece of design and engineering that effortlessly transforms your workspace into a thriving hub of creativity and collaboration.

Starting with a single starter desk, you can expand your workspace limitlessly by adding extension desks. Our thoughtfully designed configurations, including double, triple, and six-pod setups, to open up endless possibilities.

To enhance your workspace's visual appeal, we offer a diverse selection of wood-finished sliding tops that seamlessly complement our storage and Impulse ranges.

Embrace the evolution of workspace with Evolve Plus, where design and functionality harmonise to meet your ever-changing business needs.

EVOLVE PLUS BENCH



BACK TO BACK POD OF TWO DESKS PAGE 31



BACK TO BACK TWO POD DESK EXTENSION KIT PAGE 31



BACK TO BACK POD OF FOUR DESKS PAGE 32



BACK TO BACK POD OF SIX DESKS PAGE 32



SINGLE STARTER DESK PAGE 33



SINGLE ROW DESK EXTENSION KIT PAGE 33



SINGLE ROW POD OF TWO DESK SET PAGE 34



SINGLE ROW POD OF THREE DESK SET PAGE 34



DESKTOP SCREEN PAGE 35



CABLE MANAGEMENT BASKET PAGE 35



MOUNTED PC HOLDER PAGE 35

EVOLVE PLUS BENCH



Future proof your desking solutions with the system that can grow, reduce or alter shape easily and without fuss.

Evolve Plus desks can start with a single starter desk, or a back-to-back two desk pod. Extension units of varying sizes economically add to the length of the desking run, encouraging teamworking and maximising valuable space.

Desks feature:

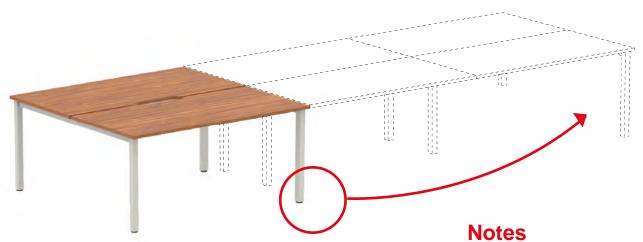
- Scalloped wire management cut-out
- Integrated fitting locator for Evolve Plus screens
- 25mm tops with 2mm protective ABS edging
- Sliding tops for easy wire management
- Six stunning finishes
- Floor levellers
- Telescopic extendable beam pack

Step 1

Decide on either a single starter desk or a back-to-back pod of two desks (shown below in colour)

Step 2

Add an extension desk to match your single or back-to-back starter desk choice. The extension can be any width you decide. The dotted line drawing shows a typical back-to-back extension with a back-to-back starter unit.



Each extension desk comes with a smaller mini leg unit. This gives users improved leg space under the desk and provides an economical way to extend the starter desk. The full depth leg unit that comes with the starter unit goes at the end of the desking suite as shown on the far right of the line drawing to finish off a run.

















Black Frame (B)

Oak (OAK)

EVOLVE PLUS

BACK TO BACK POD OF TWO STARTER DESKS



- Back to back desk set-up for teamwork pod
- Floor levellers
- Sliding top for easy cable management
- Connecting frame system allows for easy adaptability
- Stylish powder coated goal post leg design
- Double cable ports for easy cable management
- 25mm thick tops with 2mm protective edging
- Adjustable feet
- Sliding top for easy cable management
- Choice of 6 wood finishes and 3 leg colours



Code	Width	Depth	Height	RRP
B2P12	1200mm	1600mm	750mm	£945
B2P14	1400mm	1600mm	750mm	£968
B2P16	1600mm	1600mm	750mm	£1,019



EVOLVE PLUS BACK TO BACK TWO POD DESK EXTENSION KIT

- Back to back desk extension set for the expansion of Two Pod desk set
- Inset leg system provides optimal user space
- Sliding top for easy cable management
- Choice of 6 wood finishes and 3 leg colours



Code	Width	Depth	Height	RRP
BXT12	1200mm	1600mm	750mm	£779
BXT14	1400mm	1600mm	750mm	£803
BXT16	1600mm	1600mm	750mm	£836





















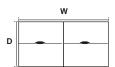
EVOLVE PLUS BACK TO BACK POD OF FOUR DESKS



- Four user desk configuration
- Inset leg system provides optimal user space
- Can be further expanded using two pod extension desk sets
- Sliding top for easy cable management
- Choice of 6 wood finishes and 3 leg colours

Code	Width	Depth	Height	RRP
B4P12	2400mm	1600mm	750mm	£1,649
B4P14	2800mm	1600mm	750mm	£1,694
B4P16	3200mm	1600mm	750mm	£1,774






EVOLVE PLUS BACK TO BACK POD OF SIX DESKS

- Six user desk configuration
- Inset leg system provides optimal user space
- Can be further expanded using two pod extension desk sets
- Sliding top for easy cable management
- Choice of 6 wood finishes and 3 leg colours

Code	Width	Depth	Height	RRP
B6P12	3600mm	1600mm	750mm	£2,352
B6P14	4200mm	1600mm	750mm	£2,422
B6P16	4800mm	1600mm	750mm	£2,533

















Oak (OAK)



Black Frame (B)

Grey Oak (GRY)

Walnut (WNT)

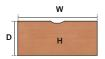
EVOLVE PLUS SINGLE STARTER DESK



- · Single desk starter unit
- Height adjusting floor levellers
- Choice of 6 wood finishes and 3 leg colours



Code	Width	Depth	Height	RRP
BS12	1200mm	800mm	750mm	£433
BS14	1400mm	800mm	750mm	£449
BS16	1600mm	800mm	750mm	£463



EVOLVE PLUS SINGLE ROW DESK EXTENSION KIT

- Extension unit to add to starter desk
- Space-saving column legs
- Height adjusting floor levellers
- Choice of 6 wood finishes and 3 leg colours



Code	Width	Depth	Height	RRP
BR112	1200mm	800mm	750mm	£421
BR114	1400mm	800mm	750mm	£437
BR116	1600mm	800mm	750mm	£456





















Silver Frame (S)

White Frame (W)

Black Frame (B)

Grey Oak (GRY)

Beech (BCH)

Maple (MPE)

Oak (OAK)

Walnut (WNT)

White (WHT)


EVOLVE PLUS SINGLE ROW POD OF TWO DESK SET



- Two single desks in a row
- 2 user desk configuration
- Can be further expanded using single extension desk sets
- Integral floor levellers
- Choice of 6 wood finishes and 3 leg colours



Code	Width	Depth	Height	RRP
BR212	2400mm	800mm	750mm	£801
BR214	2800mm	800mm	750mm	£831
BR216	3200mm	800mm	750mm	£851



EVOLVE PLUS SINGLE ROW POD OF THREE DESK SET

- Three single desks in a row
- Further expansion with single extension desk sets
- Integral floor levellers
- Choice of 6 wood finishes and 3 leg colours

	BR314	4200mm	800mm	750mm	£1,120
	BR316	4800mm	800mm	750mm	£1,142
	BRSTO	4600////	SOUTH	rsumm	21,142
Beech Top with Silver Legs	D		W		

Code

BR312

Width

3600mm

800mm

















RRP £1,073

p34

Black Frame (B)

Grey Oak (GRY)

Beech (BCH)

Maple (MPE)

Oak (OAK)

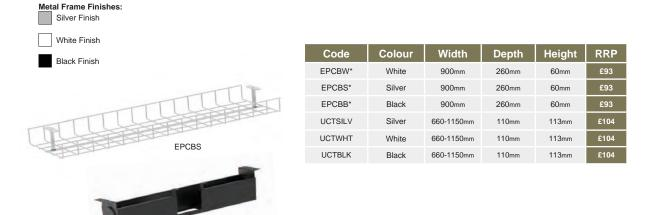
Walnut (WNT)

White (WHT)

DESKTOP SCREEN (FOR EVOLVE PLUS)



CABLE MANAGEMENT TRAY (FOR EVOLVE PLUS)



*EPCB cable trays only suitable for back to back desking.

MOUNTED PC HOLDER

UCTBLK*



Code	Height	Width	Depth	RRP
IP000091	205mm	465mm	450mm	£154
Monitor Arms	Colour			
SMABLK	Black	-	-	£175
DMABLK	Black	-	4	£263



4



IMPULSE FURNITURE

In today's business landscape, it's crucial for companies to optimise their work environments for both efficiency and aesthetics.

Enter our Impulse contract range of desks and storage, a leading choice in the UK. These furniture solutions are proudly designed in the UK, offering a selection of seven distinctive wood finishes.

You can customise your suite further with a choice of Black, White or Silver steel legs. The steel frames feature a resilient powder coating, ensuring durability in every use. Each desk unit includes essential features like cable ports, floor levellers, and sleek Silver sweep handles as standard on storage items.

Revitalise your office space and provide your team with a more productive workspace with Impulse Office Furniture.

IMPULSE FURNITURE



CONTRACT CANTILEVER DESKS PAGE 42



CONTRACT CABLE MANAGED DESKS PAGE 46



CONTRACT FIXED PEDESTAL DESK RANGE PAGE



CONTRACT PANEL END DESK RANGE PAGE



CONTRACT TWO TONE DESKS PAGE



BACK TO BACK POD OF TWO STARTER BENCH DESKS PAGE 39



BACK TO BACK TWO POD BENCH DESK EXTENSION KIT PAGE 39



BACK TO BACK POD OF FOUR BENCH DESKS PAGE 39



BACK TO BACK POD OF SIX BENCH DESKS PAGE 40



SINGLE STARTER BENCH DESKS PAGE 40



SINGLE ROW DESK EXTENSION KIT PAGE 40




SINGLE ROW POD OF TWO DESKS PAGE 41



SINGLE ROW POD OF THREE DESKS PAGE 41



DESKTOP SCREEN PAGE 41



CABLE MANAGEMENT TRAY PAGE 41



IMPULSE PLUS BENCH

Future proof your desking solutions with the system that can grow, reduce or alter shape easily and without fuss.

Select either single starter desk or double back-to-back two pod bench system. By then adding the respective extension units you can extend the bench system to accommodate users as required.

Desks feature:

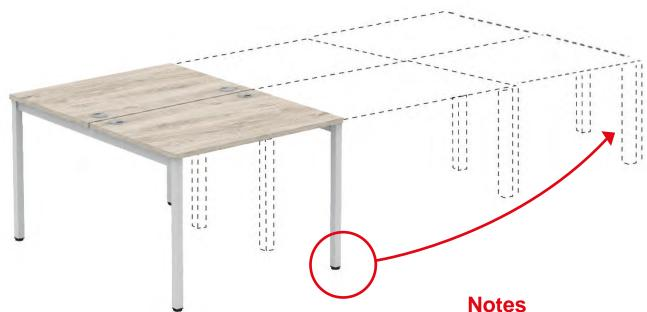
- Connecting frame system allows for easy adaptability
- Stylish powder coated goal post leg design
- Double cable ports for easy cable management
- 25mm thick tops with 2mm protective edging
- Adjustable Feet
- Choice of 7 wood finishes and 3 leg colours
- 2mm thick ABS colour contrast edging
- Strong steel subframe
- Floor levellers

Step 1

Decide on either a single starter desk or a back-to-back pod of two desks (shown below in colour)

Step 2

Add an extension desk to match your single or back-to-back starter desk choice. The extension can be any width you decide. The dotted line drawing shows a typical back-to-back extension with a back-to-back starter unit.



Each extension desk comes with a smaller mini leg unit. This gives users improved leg space under the desk and provides an economical way to extend the starter desk. The full depth leg unit that comes with the starter unit goes at the end of the desking suite as shown on the far right of the line drawing to finish off a run.



















IMPULSE PLUS

BACK TO BACK POD OF TWO STARTER DESKS





Code	Width	Depth	Height	RRP
IMB2P12	1200mm	1600mm	750mm	£945
IMB2P14	1400mm	1600mm	750mm	£968
IMB2P16	1600mm	1600mm	750mm	£1019
IMB2P18	1800mm	1600mm	750mm	£1,071

- Connecting frame system allows for easy adaptability
- Stylish powder coated goal post leg design
- Double cable ports for easy cable management
- 25mm thick tops with 2mm protective edging
- Adjustable feet
- User configuration
- Choice of 7 wood finishes and 3 leg colours

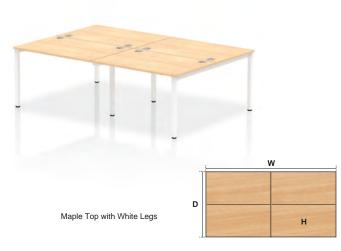
BACK TO BACK TWO POD DESK EXTENSION KIT



Code	Width	Depth	Height	RRP
IMBXT12	1200mm	1600mm	750mm	£779
IMBXT14	1400mm	1600mm	750mm	£803
IMBXT16	1600mm	1600mm	750mm	£836
IMBXT18	1800mm	1600mm	750mm	£888

- Connecting frame system allows for easy adaptability
- Stylish powder coated goal post leg design
- Double cable ports for easy cable management
- 25mm thick tops with 2mm protective edging
- Adjustable feet
- User configuration
- Choice of 7 wood finishes and 3 leg colours

BACK TO BACK POD OF FOUR DESKS



Code	Width	Depth	Height	RRP
IMB4P12	2400mm	1600mm	750mm	£1,649
IMB4P14	2800mm	1600mm	750mm	£1,694
IMB4P16	3200mm	1600mm	750mm	£1,774
IMB4P18	3600mm	1600mm	750mm	£1,878

- Connecting frame system allows for easy adaptability
- Stylish powder coated goal post leg design
- Double cable ports for easy cable management
- 25mm thick tops with 2mm protective edging
- Adjustable feet
- User configuration
 - Choice of 7 wood finishes and 3 leg colours



















Walnut (WNT)

IMPULSE PLUS BACK TO BACK POD OF SIX DESKS





- · Connecting frame system allows for easy adaptability
- Stylish powder coated goal post leg design
- Double cable ports for easy cable management
- 25mm thick tops with 2mm protective edging
- Adjustable feet
- User configuration
- Choice of 7 wood finishes and 3 leg colours

Code	Width	Depth	Height	RRP
IMB6P12	3600mm	1600mm	750mm	£2,352
IMB6P14	4200mm	1600mm	750mm	£2,422
IMB6P16	4800mm	1600mm	750mm	£2,533
IMB6P18	5400mm	1600mm	750mm	£2,689

SINGLE STARTER DESK



- · Connecting frame system allows for easy adaptability
- Stylish powder coated goal post leg design
- Double cable ports for easy cable management
- 25mm thick tops with 2mm protective edging
- Adjustable feet
- Choice of 7 wood finishes and 3 leg colours

Code	Width	Depth	Height	RRP
IMBS12	1200mm	800mm	750mm	£433
IMBS14	1400mm	800mm	750mm	£449
IMBS16	1600mm	800mm	750mm	£463
IMBS18	1800mm	800mm	750mm	£489

SINGLE ROW DESK EXTENSION KIT



- Connecting frame system allows for easy adaptability
- Stylish powder coated goal post leg design
- Double cable ports for easy cable management
- 25mm thick tops with 2mm protective edging
- · Adjustable feet
- Choice of 7 wood finishes and 3 leg colours

Code	Width	Depth	Height	RRP
IMBSXT12	1200mm	800mm	750mm	£421
IMBSXT14	1400mm	800mm	750mm	£437
IMBSXT16	1600mm	800mm	750mm	£456
IMBSXT18	1800mm	800mm	750mm	£482













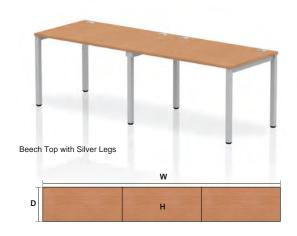






SINGLE ROW POD OF TWO DESK SET





- Connecting frame system allows for easy adaptability
- Stylish powder coated goal post leg design
- Double cable ports for easy cable management
- 25mm thick tops with 2mm protective edging
- Adjustable feet
- User configuration
- Choice of 7 wood finishes and 3 leg colours

Code	Width	Depth	Height	RRP
IMBS212	2400mm	800mm	750mm	£801
IMBS214	2800mm	800mm	750mm	£831
IMBS216	3200mm	800mm	750mm	£851
IMBS218	3600mm	800mm	750mm	£903

SINGLE ROW POD OF THREE DESK SET



- Connecting frame system allows for easy adaptability
- Stylish powder coated goal post leg design
- Double cable ports for easy cable management
- 25mm thick tops with 2mm protective edging
- Adjustable feet
- User configuration
- Choice of 7 wood finishes and 3 leg colours

Code	Width	Depth	Height	RRP
IMBS312	3600mm	800mm	750mm	£1,073
IMBS314	4200mm	800mm	750mm	£1,120
IMBS316	4800mm	800mm	750mm	£1,142
IMBS318	5400mm	800mm	750mm	£1,220

IMPULSE DESKTOP SCREEN



			4	Upholstery: BLK = Black BLU = Blue UP = Bespo	
Code	Width	Depth	Height	RRP	**
LES8	800mm	25mm	400mm	£187	£229
LES10	1000mm	25mm	400mm	£192	£234
LES12	1200mm	25mm	400mm	£198	£240
LES14	1400mm	25mm	400mm	£220	£262
LES16	1600mm	25mm	400mm	£227	£269
LES18	1800mm	25mm	400mm	£253	£324

IMPULSE CABLE MANAGEMENT TRAY



Code	Colour	Width	Depth	Height	RRP
EPCBW*	White	950mm	315mm	66mm	£93
EPCBS*	Silver	950mm	315mm	66mm	£93
EPCBB*	Black	950mm	315mm	66mm	£93
UCTSILV	Silver	660-1150mm	110mm	113mm	£104
UCTWHT	White	660-1150mm	110mm	113mm	£104
UCTBLK	Black	660-1150mm	110mm	113mm	£104

*Only suitable with the back to back configurations.





















Black (BLK) p41

IMPULSE CONTRACT DESKS

WITH CANTILEVER LEG





PRECISION CRAFTSMANSHIP

Experience unwavering stability with twin leg uprights forming a robust base. Enhanced by robot-engineered welded frames, our desks offer unparalleled strength, ensuring a steadfast platform for your workspace.



FULL-FEATURED

Built-in 80mm cable ports and adjustable floor levellers contribute to crafting a harmoniously balanced and organised workspace.



REFINED FUSION


Crafted with precision, our desks boast sleek, defined design lines accentuated by high-definition wood finishes atop durable epoxy powder-coated leg frames.



EXTENSIVE RANGE

Upgrade your workspace with an extensive choice of leg and finish options as well as add-on storage options. Elevate your desk experience effortlessly.

FINISH OPTIONS



SLIMLINE STRAIGHT DESK WITH CANTILEVER LEG






Code	Width	Depth	Height	RRP
MIRDC86	800mm	600mm	730mm	£276
MIRDC106	1000mm	600mm	730mm	£289
MIRDC126	1200mm	600mm	730mm	£295
MIRDC146	1400mm	600mm	730mm	£333
MIRDC166	1600 _{mm}	600mm	730mm	£346
MIRDC186	1800mm	600mm	730mm	£358

- Traditional rectangular shape
- 600mm depth workspace surface
- 25mm thick desktop surface
- Dual cable management ports
- Adjustable feet for floor levelling
- Dual leg uprights for extra strength

STRAIGHT DESK WITH CANTILEVER LEG



Code	Width	Depth	Height	RRP
IRDC10	1000mm	800mm	730mm	£310
IRDC12	1200mm	800mm	730mm	£327
IRDC14	1400mm	800mm	730mm	£358
IRDC16	1600mm	800mm	730mm	£370
IRDC18	1800mm	800mm	730mm	£396

- Traditional rectangular shape
- 800mm depth workspace surface
- 25mm thick desktop surface
- Dual cable management ports
- Dual leg uprights for extra strength
- Adjustable feet for floor levelling

STRAIGHT DESK WITH SINGLE FIXED PEDESTAL

2 DRAWERS



Dual fixed pedestals are only available
on the 1600 & 1800 desks. The single
pedestals are not compatible with the
1000 desks.

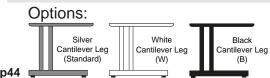


Code	Width	Depth	Height	RRP
MIRDC12FP2	1200mm	800mm	730mm	£608
MIRDC14FP2	1400mm	800mm	730mm	£639
MIRDC16FP2	1600mm	800mm	730mm	£651
MIRDC18FP2	1800mm	800mm	730mm	£677

3 DRAWERS

Code	Width	Depth	Height	RRP
MIRDC12FP3	1200mm	800mm	730mm	£612
MIRDC14FP3	1400mm	800mm	730mm	£643
MIRDC16FP3	1600mm	800mm	730mm	£655
MIRDC18FP3	1800mm	800mm	730mm	£681

- Traditional rectangular shape
- 25mm thick desktop surface
- Dual cable management ports
- Adjustable feet for floor levelling
- Dual leg uprights for extra strength



STRAIGHT DESK WITH DOUBLE FIXED PEDESTALS





- Traditional rectangular shape
- 800mm depth workspace surface
- 25mm thick desktop surface
- Dual cable management ports
- Dual leg uprights for extra strength
- Adjustable feet



1X2 DRAWER & 1X3 DRAWER PEDESTALS

Code	Width	Depth	Height	RRP
MIRDC16FP2FP3	1600mm	800mm	730mm	£936
MIRDC18FP2FP3	1800mm	800mm	730mm	£962

2X2 DRAWER PEDESTALS

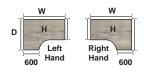
Code	Width	Depth	Height	RRP
MIRDC16FP2FP2	1600mm	800mm	730mm	£932
MIRDC18FP2FP2	1800mm	800mm	730mm	£958

2X3 DRAWER PEDESTALS

Code	Width	Depth	Height	RRP
MIRDC16FP3FP3	1600mm	800mm	730mm	£940
MIRDC18FP3FP3	1800mm	800mm	730mm	£966

CRESCENT DESK





Code	Width	Depth	Height	RRP
ICDLC14 Left Hand	1400mm	1200mm/800mm	730mm	£470
ICDRC14 Right Hand	1400mm	800mm/1200mm	730mm	£470
ICDLC16 Left Hand	1600mm	1200mm/800mm	730mm	£484
ICDRC16 Right Hand	1600mm	800mm/1200mm	730mm	£484
ICDLC18 Left Hand	1800mm	1200mm/800mm	730mm	£501
ICDRC18 Right Hand	1800mm	800mm/1200mm	730mm	£501

- Maximum working space
- 25mm thick desktop surface
- Triple cable management ports
- Adjustable feet for floor levelling
- Left & right handed desks available
- Dual leg uprights for extra strength

CORNER DESK



Code	Width	Depth	Height	RRP
ICCDC12	1200mm	1200mm/600mm	730mm	£437

- Metal to metal fixings
- 3 cable ports
- Deep modesty panel (5") allow compatibility of most screen clamps





Beech (BCH)











IMPULSE CONTRACT DESKS WITH CABLE MANAGEMENT CANTILEVER LEG







CABLE MANAGEMENT SOLUTIONS

Specially designed cable management panels effortlessly handle power, IT, and communication wiring within the space.



FUNCTIONAL WORKSTATIONS

Included floor levellers and 2mm ABS protective edges contribute to enhancing user comfort and the functional aspects of the product.



MODERN DESIGN

Designer decor panels, featuring intricate perforations, serve a dual purpose: not only do they make a striking visual statement, but they also serve a practical function.



FINISH OPTIONS

Select from six captivating high-definition wood grain finishes or opt for a striking White variant.

FINISH OPTIONS



SLIMLINE STRAIGHT DESK WITH CABLE MANAGED LEG





Code	Width	Depth	Height	RRP
MIRDW86	800mm	600mm	730mm	£361
MIRDW106	1000mm	600mm	730mm	£373
MIRDW126	1200mm	600mm	730mm	£380
MIRDW146	1400mm	600mm	730mm	£417
MIRDW166	1600mm	600mm	730mm	£430
MIRDW186	1800mm	600mm	730mm	£443

- Rectangular shaped desk
- 25mm thick desktop surface
- Dual cable management ports
- Pop-out side panel for discreet cable management
- Choice of seven stunning finishes
- Adjustable feet for floor levelling

STRAIGHT DESK WITH CABLE MANAGED LEG



Code	Width	Depth	Height	RRP
IRDW10	1000mm	800mm	730mm	£395
IRDW12	1200mm	800mm	730mm	£412
IRDW14	1400mm	800mm	730mm	£443
IRDW16	1600mm	800mm	730mm	£455
IRDW18	1800mm	800mm	730mm	£480

- Rectangular shaped desk
- 25mm thick desktop surface
- Dual cable management ports
- · Pop-out side panel for discreet cable management
- Choice of seven stunning finishes
- · Adjustable feet for floor levelling

STRAIGHT DESK WITH SINGLE FIXED PEDESTAL





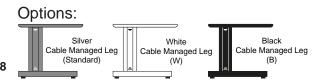
2 DRAWERS

Code	Width	Depth	Height	RRP
MIRDW12FP2	1200mm	800mm	730mm	£693
MIRDW14FP2	1400mm	800mm	730mm	£724
MIRDW16FP2	1600mm	800mm	730mm	£736
MIRDW18FP2	1800mm	800mm	730mm	£761

3 DRAWERS

Code	Width	Depth	Height	RRP
MIRDW12FP3	1200mm	800mm	730mm	£697
MIRDW14FP3	1400mm	800mm	730mm	£728
MIRDW16FP3	1600mm	800mm	730mm	£740
MIRDW18FP3	1800mm	800mm	730mm	£765

- 25mm thick desktop surface
- Dual cable management ports
- Adjustable feet for floor levelling



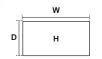
STRAIGHT DESK WITH DOUBLE FIXED PEDESTALS





	05 11:1 1 11
•	25mm thick desktop surface

•	Duai cable management ports
•	Adjustable feet for floor levelling



Code	Width	Depth	Height	RRP
MIRDW16FP2FP3	1600mm	800mm	730mm	£1,021
MIRDW18FP2FP3	1800mm	800mm	730mm	£1,046

2X2 DRAWER PEDESTALS

Code	Width	Depth	Height	RRP
MIRDW16FP2FP2	1600mm	800mm	730mm	£1,017
MIRDW18FP2FP2	1800mm	800mm	730mm	£1,042

2X3 DRAWER PEDESTALS

Code	Width	Depth	Height	RRP
MIRDW16FP3FP3	1600mm	800mm	730mm	£1,025
MIRDW18FP3FP3	1800mm	800mm	730mm	£1,050


CRESCENT DESK



Code	Width	Depth	Height	RRP
ICDLW14 Left Hand	1400mm	1200mm/800mm	730mm	£554
ICDRW14 Right Hand	1400mm	800mm/1200mm	730mm	£554
ICDLW16 Left Hand	1600mm	1200mm/800mm	730mm	£568
ICDRW16 Right Hand	1600mm	800mm/1200mm	730mm	£568
ICDLW18 Left Hand	1800mm	1200mm/800mm	730mm	£585
ICDRW18 Right Hand	1800mm	800mm/1200mm	730mm	£585

- Crescent shaped desk gives maximum working space
- 25mm thick desktop surface
- Triple cable management ports
- Adjustable feet for floor levelling
- Left & right handed desks available
- Pop-out side panel for discreet cable management

CORNER DESK



Code	Width	Depth	Height	RRP
ICCDCM12	1200mm	1200mm/600mm	730mm	£521

- Metal to metal fixings
- 3 cable ports
- Deep set modesty panel (5") allows for compatibility of most screen clamp fittings















Grey Oak (GRY)

Beech (BCH)

Maple (MPE)

Oak (OAK)

Walnut (WNT)

White (WHT)

Black (BLK)

IMPULSE CONTRACT DESKS WITH PANEL END LEG





SOLID & SLEEK

Sturdy 25mm thick high-definition panel legs offer a sleek and appealing aesthetic, elevating the ambiance of any office space.



PROPERLY POSITIONED

Enhance Stability with included floor levellers for optimal support



VAST RANGE


Choose between a standard 800mm depth or a sleek 600mm slimline desk format



SUBTLE HARMONY

Consistent wood-grained styling creates harmony in your space.

FINISH OPTIONS



SLIMLINE STRAIGHT DESK WITH PANEL END LEG





Code	Width	Depth	Height	RRP
MIRDP86	800mm	600mm	730mm	£276
MIRDP106	1000mm	600mm	730mm	£289
MIRDP126	1200mm	600mm	730mm	£295
MIRDP146	1400mm	600mm	730mm	£333
MIRDP166	1600mm	600mm	730mm	£346
MIRDP186	1800mm	600mm	730mm	£358

- Rectangular shaped desk
- 25mm thick desktop surface
- Dual cable management ports
- 25mm thick wood MFC panel legs
- Adjustable feet

STRAIGHT DESK WITH PANEL END LEG

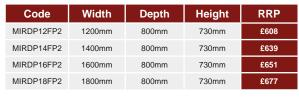


Code	Width	Depth	Height	RRP
IRDP10	1000mm	800mm	730mm	£310
IRDP12	1200mm	800mm	730mm	£327
IRDP14	1400mm	800mm	730mm	£358
IRDP16	1600mm	800mm	730mm	£370
IRDP18	1800mm	800mm	730mm	£396

- Rectangular shaped desk
- 25mm thick desktop surface
- Dual cable management ports
- 25mm thick wood MFC panel legs
- Adjustable feet

STRAIGHT DESK WITH SINGLE FIXED PEDESTAL

2 DRAWERS



3 DRAWERS

Code	Width	Depth	Height	RRP
MIRDP12FP3	1200mm	800mm	730mm	£612
MIRDP14FP3	1400mm	800mm	730mm	£643
MIRDP16FP3	1600mm	800mm	730mm	£655
MIRDP18FP3	1800mm	800mm	730mm	£681

- Maximum working space
- 25mm thick desktop surface
- Dual cable management ports
- Adjustable feet for floor levelling



Beech (BCH)



Grey Oak









Select the finish by adding the colour suffix to the end of the product code; an example code: IRDP12OAK is a Straight 1200mm desk, with panel end leg and an oak finish.

Maple (MPE)

STRAIGHT DESK WITH DOUBLE FIXED PEDESTALS





- Traditional rectangular shape
- 800mm depth workspace surface
- 25mm thick desktop surface
- Dual cable management ports
- Solid panelled leg support



1X2 DRAWER & 1X3 DRAWER PEDESTALS

Code	Width	Depth	Height	RRP
MIRDP16FP2FP3	1600mm	800mm	730mm	£936
MIRDP18FP2FP3	1800mm	800mm	730mm	£962

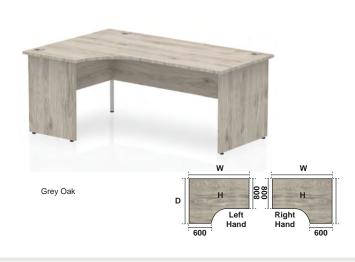
2X2 DRAWER PEDESTALS

Code	Width	Depth	Height	RRP
MIRDP16FP2FP2	1600mm	800mm	730mm	£932
MIRDP18FP2FP2	1800mm	800mm	730mm	£958

2X3 DRAWER PEDESTALS

Code	Width	Depth	Height	RRP
MIRDP16FP3FP3	1600mm	800mm	730mm	£940
MIRDP18FP3FP3	1800mm	800mm	730mm	£966

CRESCENT DESK



Code	Width	Depth	Height	RRP
ICDLP14 Left Hand	1400mm	1200mm	730mm	£470
ICDRP14 Right Hand	1400mm	1200mm	730mm	£470
ICDLP16 Left Hand	1600mm	1200mm	730mm	£484
ICDRP16 Right Hand	1600mm	1200mm	730mm	£484
ICDLP18 Left Hand	1800mm	1200mm	730mm	£501
ICDRP18 Right Hand	1800mm	1200mm	730mm	£501

- Maximum working space
- 25mm thick desktop surface
- Triple cable management ports
- 25mm thick wood MFC panel legs
- Adjustable feet
- Left & right handed desks available

CORNER DESK



Code	Width	Depth	Height	RRP
ICCDP12	1200mm	1200mm	730mm	£437

- 3 cable ports
- Deep set modesty panel (5") allows for compatibility from our range of screens

Maple (MPE)

Oak (OAK)

Walnut (WNT)

5 5

White (WHT) Bla

NEW!

IMPULSE CONTRACT DESKS WITH TWO TONE PANEL END LEG





APPEALING DESIGN

The captivating two-tone panel design imbues these workspaces with a sophisticated and luxurious designer allure.




TWO TONE EFFECT

Wood grain tops in high-definition finish, contrasted with brilliant white side sections.



ELEVATING PRIVACY


Floor-to-Desktop side panels and deep front modesty panel for comprehensive coverage.



ASSORTED WOOD COLOURS

Enhanced protection with 2mm abs self-colored edging, built-in cable ports, and robust metal fittings.

FINISH OPTIONS



SLIMLINE STRAIGHT DESK WITH PANEL END LEG





Code	Width	Depth	Height	RRP
MIRDP86	800mm	600mm	730mm	£276
MIRDP106	1000mm	600mm	730mm	£289
MIRDP126	1200mm	600mm	730mm	£295
MIRDP146	1400mm	600mm	730mm	£333
MIRDP166	1600mm	600mm	730mm	£346
MIRDP186	1800mm	600mm	730mm	£358

- Rectangular shaped desk
- 25mm thick wood grain finished
- MFC panel legs
- Adjustable feet
- Dual cable management ports



STRAIGHT DESK WITH PANEL END LEG



Code	Width	Depth	Height	RRP
MIRDP10	1000mm	800mm	730mm	£310
MIRDP12	1200mm	800mm	730mm	£327
MIRDP14	1400mm	800mm	730mm	£358
MIRDP16	1600mm	800mm	730mm	£370
MIRDP18	1800mm	800mm	730mm	£396

- Rectangular shaped desk
- 25mm thick wood grain finished
- Adjustable feet
- Dual cable management ports



STRAIGHT DESK WITH SINGLE FIXED PEDESTAL



2 DRAWERS

Code	Width	Depth	Height	RRP
MIRDP12FP2	1200mm	800mm	730mm	£608
MIRDP14FP2	1400mm	800mm	730mm	£639
MIRDP16FP2	1600mm	800mm	730mm	£651
MIRDP18FP2	1800mm	800mm	730mm	£677

3 DRAWERS

Code	Width	Depth	Height	RRP
MIRDP12FP3	1200mm	800mm	730mm	£612
MIRDP14FP3	1400mm	800mm	730mm	£643
MIRDP16FP3	1600mm	800mm	730mm	£655
MIRDP18FP3	1800mm	800mm	730mm	£681



- Maximum working space
- 25mm thick desktop surface
- Dual cable management ports



Adjustable feet for floor levelling



NEW!

Select the finish by adding the colour suffix to the end of a product code; an example code: MIRDP126**OAKWHT** is a 600 Deep, Straight 1200mm desk, with p56 panel legs and an oak top finish.

STRAIGHT DESK WITH DOUBLE FIXED PEDESTALS





1X2 DRAWER & 1X3 DRAWER PEDESTALS

Code	Width	Depth	Height	RRP
MIRDP16FP2FP3	1600mm	800mm	730mm	£936
MIRDP18FP2FP3	1800mm	800mm	730mm	£962

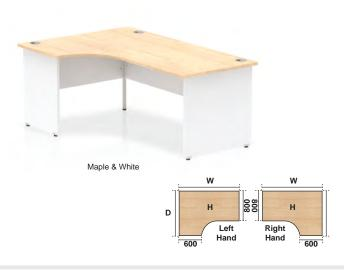
2X2 DRAWER PEDESTALS

Code	Width	Depth	Height	RRP
MIRDP16FP2FP2	1600mm	800mm	730mm	£932
MIRDP18FP2FP2	1800mm	800mm	730mm	£958

2X3 DRAWER PEDESTALS

Code	Width	Depth	Height	RRP
MIRDP16FP3FP3	1600mm	800mm	730mm	£940
MIRDP18FP3FP3	1800mm	800mm	730mm	£966

CRESCENT DESK



Code	Width	Depth	Height	RRP
ICDLP14 Left Hand	1400mm	1200mm	730mm	£470
ICDRP14 Right Hand	1400mm	1200mm	730mm	£470
ICDLP16 Left Hand	1600mm	1200mm	730mm	£484
ICDRP16 Right Hand	1600mm	1200mm	730mm	£484
ICDLP18 Left Hand	1800mm	1200mm	730mm	£501
ICDRP18 Right Hand	1800mm	1200mm	730mm	£501

- Maximum working space
- Triple cable management ports
- 25mm thick wood grain finished MFC panel legs
- Adjustable feet
- Left & right handed desks available

CORNER DESK



- 3 cable ports
- Deep set modesty panel (5") allows for compatibility of most screen clamp fittings



Beech & White





NEW!

White Black

Black & White (BLKWHT)



HOME OFFICE

The Fleur Smart Storage Desk is a versatile solution for adaptable workspaces. Its rotating desktop cleverly pivots over storage units, ensuring a neat and tidy design when not in use. With two fixed shelves, two deep drawers, and a dual workspace, it offers comprehensive functionality.

On the other hand, the Chester Boutique Console Desk merges style with practicality. Featuring dark grey oak wood finishes complemented by an antiqued gunmetal grey frame, it exudes elegance. The generously sized integrated drawer provides swift and convenient storage, creating a graceful blend of contemporary and classic styles.

CHESTER BOUTIQUE DESK





- Stylish Dark Grey Oak finish wood effect
- Antiqued gunmetal grey frame
- Varnished brass style frame
- Console style desktop with integrated drawer
- H Frame with floor levelling feet



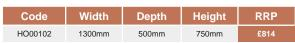
FLEUR SMART STORAGE DESK





Code	Width	Depth	Height	RRP
HO00101	1300mm	500mm	750mm	£814

Grey Oak



- Desktop easily and conveniently stows away
- 360° rotating, castor mounted desktop
- Dual extra large drawers
- Two fixed shelves
- Substantial 40mm thick desktop
- Assembled in Left or Right-handed formations
- Foolscap filing rails on bottom drawer





Options:



White

Grey Oak



IMPULSE ITALIA RANGE

Introducing the Impulse Italia Range, where elegance meets functionality to redefine your space.

Immerse yourself in the essence of Italian-inspired design, meticulously crafted to elevate every corner of your environment. From sleek office furnishings to refined lounge pieces, this collection embodies sophistication, offering a touch of European allure to your setting.

Crafted with precision and style, each item in the Impulse Italia Range harmonises timeless aesthetics with modern practicality. Whether it's the boardroom, the lounge, or collaborative spaces, these pieces are designed to make a statement while ensuring comfort and durability.

Discover a world of sophistication and style with the Impulse Italia Range—where each piece reflects the heritage of Italian craftsmanship, transforming your space into a haven of elegance and functionality.



PRODUCTIVE DESIGN

The robust pillar design prevents leg traps and obstructions under the table, optimising the available space efficiently.



ELEGANT SIMPLICITY

Modern style and durability: brushed steel post leg and base finish



EXTENSIVE SELECTION

An array of round, rectangular, and square shapes offer boundless possibilities for interconnecting meeting and conference tables.



VERSATILE COLOUR RANGE

Tables are available in a choice of five wood finishes and one white finish, perfectly complementing any meeting space

FINISH OPTIONS



ITALIA ROUND TABLE



W D H

For 475mm high use suffix L, for 720mm high use suffix M, for 1145mm high use suffix H. Follow this with the colour suffix for your finish of choice.

- Brushed stainless steel effect circular base (580mm diameter)
- Brushed stainless steel pillar (76mm diameter)
- Weighted base provides stability

25mm thick desktop profile

• Two part bolted frame system

Code	Width	Depth	Suggested User Qty	Height	RRP	Height	RRP	Height	RRP
IPTRM6	600mm	600mm	2 users	L:475mm	£373	M:720mm	£383	H:1145mm	£422
IPTRM8	800mm	800mm	3-4 users	L:475mm	£395	M:720mm	£404	H:1145mm	£446
IPTRM10	1000mm	1000mm	4 users	L:475mm	£458	M:720mm	£478	H:1145mm	£502
IPTRM12	1200mm	1200mm	4-6 users	L:475mm	£475	M:720mm	£502	H:1145mm	£517

ITALIA SQUARE TABLE

For 475mm high use suffix L, for 720mm high use suffix M, for 1145mm high use suffix H. Follow this with the colour suffix for your finish of choice.

- 25mm thick desktop profile
- Brushed stainless steel effect circular base (580mm diameter)
- Brushed stainless steel pillar (76mm diameter)
- Weighted base provides stability
- Two part bolted frame system



Beech



ITALIA RECTANGLE TABLE - 800MM DEEP



For 475mm high use suffix L, for 720mm high use suffix M, for 1145mm high use suffix H. Follow this with the colour suffix for your finish of choice.

- 25mm thick desktop profile
- Dual, brushed stainless steel effect circular base (580mm diameter)
- Brushed stainless steel pillars (76mm diameter)
- · Weighted base provides stability
- Two part bolted frame system

Code	Width	Depth	Suggested User Qty	Height	RRP	Height	RRP	Height	RRP
IPTFR12	1200mm	800mm	4 users	L: 475mm	£669	M:720mm	£692	H:1145mm	£749
IPTFR14	1400mm	800mm	4-6 users	L: 475mm	£682	M:720mm	£705	H:1145mm	£771
IPTFR16	1600mm	800mm	6 users	L: 475mm	£692	M:720mm	£717	H:1145mm	£794
IPTFR18	1800mm	800mm	6 users	L: 475mm	£705	M:720mm	£728	H:1145mm	£817

Select the finish by adding the colour suffix to the end of a product code; an example code: IPTRM12HGRY is a High 1200mm Round Table and a Grey Oak top finish.













Grey Oak (GRY)

Beech (BCH)

Maple (MPE)

Oak (OAK)

Walnut (WNT)

RRP

£422 £442

£488

ITALIA RECTANGLE TABLE - 600MM DEEP





For 475mm high use suffix L, for 720mm high use suffix M, for 1145mm high use suffix H. Follow this with the colour suffix for your finish of choice.

- 25mm thick desktop profile
- Dual, brushed stainless steel effect circular base (580mm diameter)
- Brushed stainless steel pillars (76mm diameter)
- Weighted base provides stability
- Two part bolted frame system

	W	
D	Н	

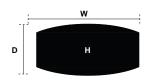
Code	Width	Depth	Suggested User Qty	Height	RRP	Height	RRP	Height	RRP
IPTCT12	1200mm	600mm	2-4 users	L:475mm	£663	M:720mm	£689	H:1145mm	£746

ITALIA HIGH GLOSS TABLE

Black Gloss Black (BGW) For 475mm high use suffix L, for 720mm high use suffix M, for 1145mm high use suffix H. Follow this with the colour suffix for your finish of choice.

- 25mm thick desktop profile
- Dual, brushed stainless steel effect circular base (580mm diameter)
- Brushed stainless steel pillars (76mm diameter)
 - Weighted base provides stability





Code	Width	Depth	Suggested User Qty	Height	RRP	Height	RRP	Height	RRP
IPTHG18	1800mm	1200mm	6 users	M:475mm	£1,280	M:720mm	£1,306	H:1145mm	£1,372
IPTHG24	2400mm	1200mm	8 users	M:475mm	£1,451	M:720mm	£1,479	H:1145mm	£1,543

ITALIA BOARDROOM TABLE



For 475mm high use suffix L, for 720mm high use suffix M, for 1145mm high use suffix H. Follow this with the colour suffix for your finish of choice.

- 25mm thick desktop profile
- Dual, brushed stainless steel effect circular base (580mm diameter)
- Brushed stainless steel pillars (76mm diameter)
- Weighted base provides stability
- Two part bolted frame system



Code	Width	Depth	Suggested User Qty	Height	RRP	Height	RRP	Height	RRP
IPTBT18	1800mm	1000mm	6 users	L:475mm	£778	M:720mm	£805	H:1145mm	£865
IPTBT24	2400mm	1000mm	8 users	L:475mm	£875	M:720mm	£903	H:1145mm	£967



Beech (BCH)







Walnut (WNT)



p63

White (WHT)

IMPULSE BOX FRAME TABLES



SEMI-CIRCLE TABLE

- Impulse free standing meeting table
- Height adjusting feet
- 18mm thick top
- Large, sturdy legs



w



ROUND TABLE Suggested RRP Code Width Depth Height **User Qty** ISLC12 1200mm 1200mm 740mm 4 users £298 Attractive Silver coated box leg Height adjusting feet w 2mm ABS protective edging 18mm thick top

Maple

Width

1200mm

1600mm

Width

1600mm

Grey Oak

Height

740mm

740mm

Height

740mm

Depth

800mm

800mm

Depth

695mm

White

RRP

£226

£310

RRP

£288

Suggested

User Qty

4 users

6 users

Suggested

User Qty

4 users

Walnut

STRAIGHT TABLE

Beech

- Attractive Silver coated box leg
- Height adjusting feet

Oak

2mm ABS protective edging





Code

ISLTT16

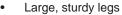
Code

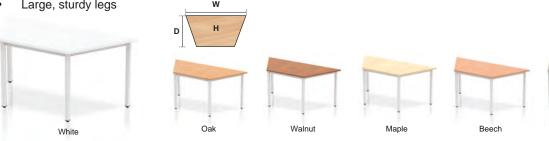
ISLST12

ISLST16

TRAPEZIUM TABLE

- Impulse free standing meeting table
- Height adjusting feet
- 18mm thick top

















Grey Oak

Silver Frame (S)

Grey Oak (GRY)

Beech (BCH)

Maple (MPE)

Oak (OAK)

Walnut (WNT)

IMPULSE POST LEG TABLES



SEMI-CIRCLE TABLE

- Impulse free standing meeting table
- Height adjusting feet
- 25mm thick top
- Large and sturdy tubular leg





ROUND TABLE

- Choice of 5 cylinder leg finishes
- Height adjusting feet
- 2mm ABS protective edging











Beech

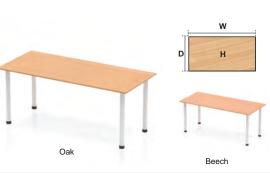


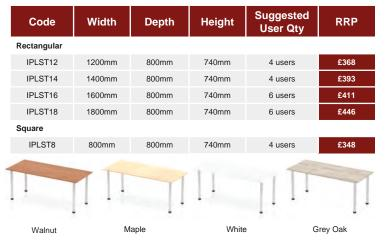


w

STRAIGHT TABLE

- Choice of 5 cylinder leg finishes
- Height adjusting feet





TRAPEZIUM TABLE

- Impulse free standing meeting table
- Height adjusting feet
- 25mm thick top
- Large and sturdy tubular leg























FOLDING TABLES

TRAPEZIUM TABLE



- Table folds easily for space efficient storage
- · Provides excellent team working environment
- 2mm ABS protective edging
- Heat resistant
- Chrome plated steel legs




Code	Width	Depth	Height	Suggested User Qty	RRP
IFT1600 Trapezium	1600mm	695mm	715mm	3 users	£445



SEMI-CIRCLE TABLE

- Table folds easily for space efficient storage
- Provides excellent team working environment
- 2mm ABS protective edging
- Heat resistant
- Chrome plated steel legs





Code	Width	Depth	Height	Suggested User Qty	RRP
IFS1600 Semi-Circle	1600mm	800mm	715mm	3 users	£445















White

Beech (BCH)

Maple (MPE)

Oak (OAK)

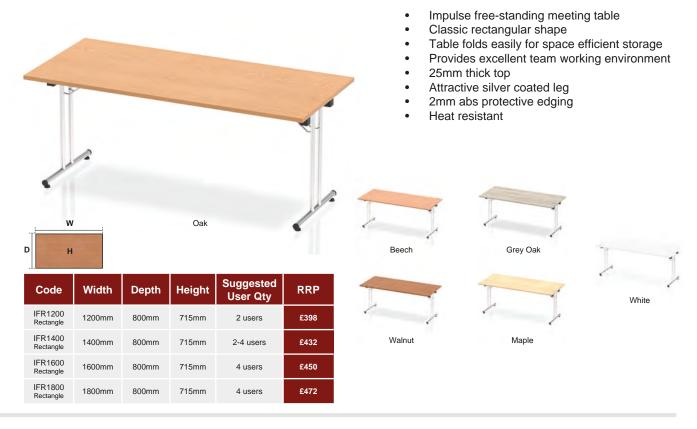
Walnut (WNT)

White (WHT)

FOLDING & FLIP-TOP TABLES

FOLDING TABLE









Beech (BCH)









POST LEG BOARDROOM TABLE





1800 Walnut

- High definition wood or White grain finish
- Integrated floor levellers
- 5 leg choices available, see page 67 for details

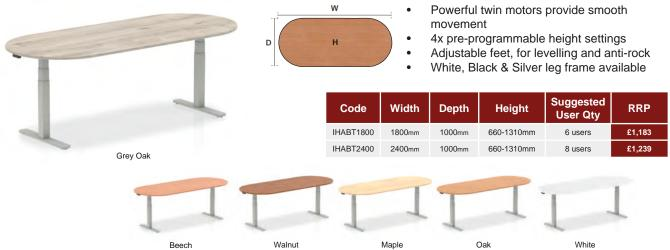
Code	Width	Depth	Height	Suggested User Qty	RRP
IBT1800	1800mm	1000mm	740mm	6 users	£553
IBT2400	2400mm	1000mm	740mm	8 users	£602



HEIGHT ADJUSTABLE BOARDROOM TABLE

1800 Maple





PANEL LEG BOARDROOM TABLE



- Detailed wood grain or white finishes
- Integrated floor levellers
- Distinctive arrowhead legs

	D H
Oak	

Code	Width	Depth	Height	Suggested User Qty	RRP
MIBT18P	1800mm	1000mm	730mm	6 users	£553
MIBT24P	2400mm	1000mm	730mm	8 users	£602















White (WHT)

Beech (BCH)

Maple (MPE)

Oak (OAK)

Walnut (WNT)

COFFEE TABLE



- Stylish panel legs
- Available in two sizes
- Floor levellers included







FREE-STANDING ROUND TABLE

Oak





- Distinctive arrowhead legs
- Floor levellers included
- High definition tops

Code	Width	Depth	Height	Suggested User Qty	RRP
MIRMT10	1000mm	1000mm	730mm	4 users	£363
MIRM1200	1200mm	1200mm	730mm	4 users	£378















Grey Oak (GRY)

Beech (BCH)

Walnut (WNT)

White (WHT)

p71



STORAGE

Our superb selection of storage solutions, encompassing pedestals, desk storage cupboards, and bookcases, effortlessly complements the Impulse, Evolve Plus, and even Air Sit Stand ranges. Elevate your work environment with these graceful enhancements, meticulously crafted to blend both form and function seamlessly.

Our pedestals transcend the realm of simple storage units. Imbued with precision and meticulous attention to detail, these pedestal units seamlessly integrate with your desk, providing discreet storage for your essentials while elevating the aesthetic appeal of your workspace.

For those in search of comprehensive storage solutions, our desk storage cupboards stand as the ideal choice. Crafted with versatility as a guiding principle, these cupboards offer generous space for the organised storage of your documents, stationery, and personal belongings, all within easy reach.

Introduce an element of refined sophistication to your office or study with our curated collection of bookcases. These timeless pieces not only serve as elegant showcases for your literary treasures but also present versatile storage alternatives for your convenience.

EVOLVE PLUS & IMPULSE

STORAGE PEDESTALS

5 FEARS

DESK HIGH PEDESTALS



3 Drawer

IDHP3800 3 Drawer

- Lockable drawers
- Fully extending telescopic drawer runners
- 1 filing drawer
- Superior construction
- 600mm & 800mm deep options

Code	Width	Depth	Height	RRP
IDHP3600	430mm	600mm	730mm	£373
IDHP3800	430mm	800mm	730mm	£408

MOBILE PEDESTALS



- Lockable drawers
- Fully extending telescopic drawer runners
- Lockable castors
- Superior construction
- 2 drawer pedestal includes 1 filing drawer

Code	Width	Depth	Height	RRP
IMP2*	430mm	500mm	575mm	£293
IMP3*	430mm	500mm	575mm	£293

TALL UNDER DESK PEDESTALS





NUDP3 Narrow Under Desk

- 3 Lockable drawers
- Fully extending telescopic drawer runners
- Extra tall mobile pedestal
- 1 filing drawer

Code	Width	Depth	Height	RRP
NUDP3	300mm	550mm	695mm	£348
UDP3	440mm	550mm	695mm	£367

Note: Under desk pedestals do not fit underneath 600mm depth or Bench desks

FIXED PEDESTALS



- Lockable drawers
- Fully extending telescopic drawer runners
- FP2 includes 1 filing drawer

Code	Width	Depth	Height	RRP
FP1	440mm	550mm	157mm	£251
FP2	440mm	550mm	473mm	£281
FP3	440mm	550mm	473mm	£285

Note: Fixed pedestals are not compatible with 600mm deep desks

Code: FP1 = 1 Drawer option.

STEEL PEDESTALS



- Tough steel construction
- Suspended pen tray organiser included
- Fully extending ball bearing drawer runners

nt RRP	2
£350	,
£350	,
£350	,
Y	n £350

Note: Steel pedestals are not compatible with 600mm deep desks

SLIMLINE STEEL PEDESTALS



- Tough steel construction
- Suspended pen tray organiser included
- · Slimline width

Code	Width	Depth	Height	RRP
SLMPWHITE	300mm	520mm	595mm	£330
SLMPBLACK	300mm	520mm	595mm	£330
SLMPSILVER	300mm	520mm	595mm	£330

Note: Steel pedestals are not compatible with 600mm deep desks













White (WHT) Black (BLK) p73

STORAGE BOOKCASES



- Can be converted to Impulse cupboard with ease
- Discreet floor levellers
- Robust 25mm shelves
- Adjustable shelving positions

Code	Width	Depth	Height	RRP
IB800	800mm	400mm	800mm	£242
IB1200	800mm	400mm	1200mm	£306
IB1600	800mm	400mm	1600mm	£412
IB2000	800mm	400mm	2000mm	£458
ICO2000	800mm	400mm	2000mm	£517



4 Shelf Open Bookcase





IB1600

3 Shelf Bookcase





2 Shelf Bookcase Single Shelf Bookcase

EVOLVE & IMPULSE STORAGE CUPBOARDS



- Strong 18mm backboards
- Lockable full length doors
- Discreet floor levellers
- Robust 25mm adjustable shelves

Code	Width	Depth	Height	RRP
IC800	800mm	400mm	800mm	£329
IC1200	800mm	400mm	1200mm	£377
IC1600	800mm	400mm	1600mm	£497
IC2000	800mm	400mm	2000mm	£646



IDH600 800mm 600mm 730mm £377







IC1600 3 Shelf Cupboard



IC1200 2 Shelf Cupboard



IC800 Single Shelf Cupboard



IDH600 Single Shelf, Extra Depth Cupboard









NEW!

Black (BLK)

Grey Oak (GRY)

Beech (BCH)

Maple (MPE)

Oak (OAK)

Walnut (WNT)

White (WHT)

EVOLVE PLUS & IMPULSE

STORAGE FILING CABINETS

5 LEARS

FILING CABINETS

4 DRAWERS

- 4 lockable drawers
- Fully extending telescopic drawer runners
- Floor levellers
- Stylish Silver handles



FILING CABINETS 3 DRAWERS

- 3 lockable drawers
- Fully extending telescopic drawer runners
- Floor levellers
- Stylish Silver handles



FILING CABINETS 2 DRAWERS

Width

2 lockable drawers

IFC4WNT

Fully extending telescopic drawer runners

Depth

Height

RRP

£414

Floor levellers

Code

IFC2

• Stylish Silver handles

	IFC2MPE IFC2GRY
IEC2OAK	

IFC2WHT

DESK HIGH SIDE FILERS 2 DRAWERS

- Fully extending telescopic drawer runners
- Floor levellers
- Stylish Silver handles
- Fits on the end of an Impulse desk





IFC2BCH

Beech (BCH)

IFC2WNT








Walnut (WNT)



White (WHT) p75



HIGH GLOSS

Elevate your meetings to a level of inspiration, where every interaction resonates with confidence and quality. Our captivating High Gloss furniture collection accomplishes just that, transforming your meeting space into a conference atmosphere that radiates sophistication.

Available in striking White or polished Black super sheen finish, our furniture suites feature impressive 25mm tops that exude a sense of luxury and durability. The tables are expertly mounted on sleek Silver curved legs, supported by a Silver sub-frame, and thoughtfully equipped with built-in floor levellers for impeccable stability.

Enhance your workspace with our range of storage solutions, including matching cupboards and a generously proportioned double-width one-top credenza unit. These elements seamlessly integrate with the High Gloss furniture, offering functional storage solutions without compromising on style or elegance.

Complete the ensemble with our extensive selection of visitor and conference chairs, allowing you to customise your meeting space to your exact specifications. With our High Gloss furniture, you'll not only create a space that commands attention but also one that inspires collaboration and excellence.

HIGH GLOSS



BOARDROOM TABLES PAGE 78



CUPBOARDS PAGE 79

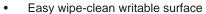


DUAL CREDENZA CUPBOARDS PAGE 79

WRITABLE BOARDROOM TABLES



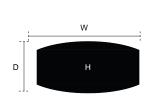




- Extra large table to seat up to 8 people
- Floor levellers included
- Stylish slow curve boat shape
- MDF High gloss surface

Code	Width	Depth	Height	Suggested User Qty	RRP
BGW1800BT (Black)	1800mm	1200mm	800mm	6 users	£1,078
WGW1800BT (White)	1800mm	1200mm	800mm	6 users	£1,078
BGW2400BT (Black)	2400mm	1200mm	800mm	8 users	£1,329
WGW2400BT (White)	2400mm	1200mm	800mm	8 users	£1,329







HIGH GLOSS HEIGHT ADJUSTABLE WRITABLE BOARDROOM TABLES

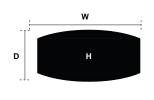
- Powerful twin motors provide smooth movement
- 4x pre-programmable height settings
- Adjustable feet, for levelling and anti-rock
- White, Black & Silver leg frame available



Code	Width	Depth	Height	Suggested User Qty	RRP
HABGW1800BT (Black)	1800mm	1200mm	660-1310mm	6 users	£1,373
HAWGW1800BT (White)	1800mm	1200mm	660-1310mm	6 users	£1,373
HABGW2400BT (Black)	2400mm	1200mm	660-1310mm	8 users	£1,595
HAWGW2400BT (White)	2400mm	1200mm	660-1310mm	8 users	£1,595

Leg colour options: Silver (SBT), White (WBT).
Example code: HAWGW2400SBT is a 2400 Writable Boardroom
Table in White High Gloss with Silver Height Adjustable Legs.







DESK HIGH CUPBOARDS



- Stunning high gloss finish
- Discreet floor levellers included
- Lockable cupboard doors

Code	Width	Depth	Height	RRP
DHCB01 (Black)	800mm	600mm	725mm	£776
DHCW01 (White)	800mm	600mm	725mm	£776





DESK HIGH DUAL CREDENZA CUPBOARDS

- Dual cupboard unit
- 4 lockable doors
- 25mm high gloss top

Code	Width	Depth	Height	RRP
1000909 (Black)	1600mm	600mm	725mm	£1,772
1000908 (White)	1600mm	600mm	725mm	£1,772





DESK ACCESSORIES

CABLE MANAGEMENT BASKET(UNIVERSAL)



Code	Width	Depth	Height	RRP
ICB800SLV	800mm	115mm	55mm	£112
ICB10SILV	1000mm	115mm	55mm	£123
ICB12SLV	1200mm	115mm	55mm	£129
ICB14SLV	1400mm	115mm	55mm	£134
ICB16SLV	1600mm	115mm	55mm	£145
UCTSILV	660-1150mm	110mm	113mm	£104
UCTWHT	660-1150mm	110mm	113mm	£104
UCTBLK	660-1150mm	110mm	113mm	£104

CABLE MANAGEMENT TRAY (UNIVERSAL)



Code	Colour	Width	Depth	Height	RRP
HACTBLK	Black	800mm	174mm	75mm	£84
HACTSLV	Silver	800mm	174mm	75mm	
HACTWHT	White	800mm	174mm	75mm	£84

Fits All Impulse and Air Height Adjustable Desking

ACCESSORIES



Code		Size	Size Weight Limit		Tilt Range	RRP
Laptop Holde	r					
LTH037	10" to 2	27"		5kg	-	£84
Code	Heigl		Weig		Rotation	RRP
Monitor Arms	3					
SMABLK	160-410	mm	7.5kg		360°	£175
DMABLK	160-410	mm	7	.5kg	360°	£263
Code	Colour	Wi	dth	Depth	Height	RRP
CPU Holder						
IP000091	Silver	205	5mm	465mm	450mm	

CABLE MANAGEMENT SPINE



Cable Spine (for Standard Height Desk)

Name	Code	Width	Depth	Height	RRP
Black Cable Spine	SP116	68mm	36mm	630mm	£129
Grey Cable Spine	SP116G	68mm	36mm	630mm	£129
White Cable Spine	SP1160	68mm	36mm	630mm	£129

Cable Spine (for Sit Stand Desk)

Name	Code	Width	Depth	Height	RRP
Black Cable Spine	IP000144	68mm	36mm	1600mm	£100
White Cable Spine	IP000145	68mm	36mm	1600mm	£100
Grey Cable Spine	IP000146	68mm	36mm	1600mm	

(See page 6 - 17 for Air Sit-Stand desking).

DESKTOP SCREEN (FOR IMPULSE DESK)



Screen clamp fits any desktop of a thickness between 15-25mm with 40mm clearance inset on the edge.

Upholstery: BLK = Black Fabric BLU = Blue Fabric UP = Bespoke Upholstery Metal Finishes: S = Silver Finish W = White Finish

B = Black Finish

Also available in White

Desktop Screen

Code	Width	Depth	Height	RRP	«
ISS800	800mm	25mm	400mm		£229
ISS1000	1000mm	25mm	400mm		£234
ISS1200	1200mm	25mm	400mm		£240
ISS1400	1400mm	25mm	400mm		£262
ISS1600	1600mm	25mm	400mm		£269
ISS1800	1800mm	25mm	400mm		£324

Desktop Screen Feet (Set of 2)

•	•	•
Code	Colour	RRP
LETCP	Silver	
LETCPW	White	£35


STEEL MOBILE PEDESTALS



Name	Code	Width	Depth	Height	RRP
Silver Pedestal	SMPSILVER	390mm	505mm	600mm	£350
Black Pedestal	SMPBLK	390mm	505mm	600mm	£350
White Pedestal	SMPWHITE	390mm	505mm	600mm	£350

Name	Code	Width	Depth	Height	RRP
Silver Slim Pedestal	SLMPSILVER	300mm	520mm	595mm	£330
Black Slim Pedestal	SLMPBLACK	300mm	520mm	595mm	£330
White Slim Pedestal	SLMPWHITE	300mm	520mm	595mm	£330

Steel pedestals suitable for desks with a minimum depth of 800mm



IMPULSE PLUS SCREENS

Elevate your workspace with Impulse Plus screens for desking, where function meets style in perfect harmony. These screens have been precisely designed to enhance your work environment, providing both privacy and an aesthetic touch that complements your office decor.

Our Impulse Plus screens come with a choice of upholstery that can be tailored to your personal taste, allowing you to create a workspace that reflects your unique style. Whether you prefer a classic, understated look or a bold, vibrant statement, our range of upholstery options ensures your screens seamlessly integrate with your office aesthetics.

These screens are not just about aesthetics; they also serve a practical purpose. They provide the privacy you need to concentrate on your tasks while reducing distractions. Their versatile design allows for easy integration with various desk configurations, making them a valuable addition to any workspace.

Experience the perfect blend of form and function with Impulse Plus screens for desking, where your choice of upholstery adds a touch of sophistication and personalisation to your workspace. Elevate your office environment and transform it into a haven of productivity and style.



EXTENSIVE VARIETY

Our screens are available in an array of different shapes and sizes, each coming equipped with clamps to seamlessly attach to our Impulse desking or with feet for effortless floor placement.



DURABLE

Each screen features frames coated with thermoset polyester powder, foam treated for combustion modification, and fabrics designed to be flame retardant, all aimed at ensuring the utmost safety and quality standards.



ABUNDANT TONES

Our screens are typically available in a huge range of fabrics and colours. We have, however, selected the nine most popular to make ordering simple.



RAPID PRODUCTION

Our screens can be supplied typically within five working days of order making it one of the largest express delivery screen ranges available today.

FINISH OPTIONS



Light Grey (LGY)



Palm Green (GRN)



Powder Blue (PBL)



Royal Blue (RBL)



Sky Blue (SBL)



Beige (BGE)



Black



Burgundy (BGY)



Lead (LED)

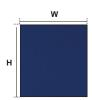
IMPULSE PLUS SCREENS

FLOOR SCREENS

- Free-standing floor screens with stabilising feet included
- Excellent at absorbing sound



Code	Width	Depth	Height	RRP
SFR165120	1200mm	28mm	1650mm	£596
SFR165160	1600mm	28mm	1650mm	£629
SFR180120	1200mm	28mm	1800mm	£634
SFR180160	1600mm	28mm	1800mm	£659




VISION SCREENS

- Clear acrylic shatter-proof vision panels
- Gives an overview of office or public areas
- Combustion modified foam as standard

Code	Width	Depth	Height	RRP
SFH165120	1200mm	28mm	1650mm	£764
SFH180120	1200mm	28mm	1800mm	£780
SFH165160	1600mm	28mm	1650mm	£824
SFH180160	1600mm	28mm	1800mm	£834





Add colour code to the end of the product code.



Beige (BGE)



















Sky Blue (SBL)

BACKDROP SCREENS

- Our backdrop screens have a 20cm screen surface area below the top of the desk.
- The height relates to the screen size from desktop to top of the screen.
- All backdrops have a 5mm gap at the back of the desk for cable feed



Also available in 800mm and 1000mm options.

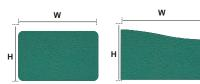
Oblong Backdrop Screens

Code	Width	Depth	Height	RRP
SBRCR40120	1200mm	20mm	400mm	£346
SBRCR40140	1400mm	20mm	400mm	£352
SBRCR40160	1600mm	20mm	400mm	£364
SBRCR40180	1800mm	20mm	400mm	£407
Wayo Backdron	Scroone			

Wave Backdrop Screens

SBRCW40120	1200mm	20mm	400mm	£346
SBRCW40140	1400mm	20mm	400mm	£352
SBRCW40160	1600mm	20mm	400mm	£364
SBRCW40180	1800mm	20mm	400mm	£407






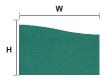
See page 6 for Air Sit-Stand Height Adjustable Desks

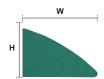
DESKTOP SCREENS

- Sound absorbing acoustic qualities
- Defines working space area
- Flame retardant fabric to BS476-Part 7
- · Combustion modified foam as standard









Oblong Straight Corner

0 0				
Code	Width	Depth	Height	RRP
SDR4580	800mm	28mm	450mm	£284
SDR45100	1000mm	28mm	450mm	£301
SDR45120	1200mm	28mm	450mm	£308
SDR45140	1400mm	28mm	450mm	£311
SDR45160	1600mm	28mm	450mm	£315
SDR45180	1800mm	28mm	450mm	£372
Wave Straight 0	Corner			
SDW4580	800mm	28mm	450mm	£335
SDW45100	1000mm	28mm	450mm	£353
SDW45120	1200mm	28mm	450mm	£360
SDW45140	1400mm	28mm	450mm	£362
SDW45160	1600mm	28mm	450mm	£366
SDW45180	1800mm	28mm	450mm	£424
Angle Desktop	Screens			
SDA4580	800mm	28mm	450mm	£319
SDA45100	1000mm	28mm	450mm	£336
SDA45120	1200mm	28mm	450mm	£340
SDA45140	1400mm	28mm	450mm	£343
SDA45160	1600mm	28mm	450mm	£348

Oblong Rounded Corners

1800mm

SDA45180

SDRCR4080	800mm	28mm	400mm	£286			
SDRCR40100	1000mm	28mm	400mm	£293			
SDRCR40120	1200mm	28mm	400mm	£301			
SDRCR40140	1400mm	28mm	400mm	£307			
SDRCR40160	1600mm	28mm	400mm	£313			
SDRCR40180	1800mm	28mm	400mm	£355			
Wave Rounded Corner							
SDRCW4080	800mm	28mm	400mm	£286			
SDRCW40100	1000mm	28mm	400mm	£293			
SDRCW40120	1200mm	28mm	400mm	£301			
SDRCW40140	1400mm	28mm	400mm	£307			
SDRCW40160	1600mm	28mm	400mm	£313			
SDRCW40180	1800mm	28mm	400mm	£355			

28mm

Add colour code to the end of the product code.

















Royal Blue (RBL)



Sky Blue (SBL) p85



QUBE STEEL STORAGE

Introducing Qube Steel Storage – a testament to strength, durability, and organisation. Our extensive range includes filing cabinets, tambour units, and stationery cupboards, all meticulously crafted to enhance your storage solutions.

In the realm of office storage, our filing cabinets exemplify security and accessibility. Crafted from robust steel, they provide a secure repository for your vital documents, ensuring swift and convenient access when required. With various sizes and configurations available, locating the ideal fit for your office is effortless.

For those seeking streamlined, space-saving storage solutions, our tambour units are the answer. Featuring a unique sliding door mechanism, they not only optimise space but also infuse a touch of sophistication into your workspace. Moreover, our Qube Steel Storage is proudly made in Britain, assuring you of exceptional quality and reliability.



QUBE STEEL STORAGE



2 DRAWER FILING CABINETS PAGE 88



3 DRAWER FILING CABINETS PAGE 88



4 DRAWER FILING CABINETS PAGE 88



TALL TAMBOUR CUPBOARDS PAGE 89



TAMBOUR CUPBOARDS PAGE 89



TALL 2 DOOR CUPBOARDS PAGE 90



2 DOOR CUPBOARDS PAGE 90



STEEL LOCKERS PAGE 91



STEEL STORAGE ACCESSORIES PAGE 91

QUBE BY BISLEY FILING CABINETS



2 DRAWER FILING CABINET



Code	Width	Depth	Height	RRP
BIS2FC	470mm	622mm 711mm		£391

Comes in Goose Grey, White & Black finishes as standard.

- Flush front letter box drawer pulls with integrated contents badge holders
- Light texture epoxy powder coated
- Fully lockable
- Integral anti-tilt safety mechanism fitted
- Manufacturer's guarantee
- Soft, protective feet
- Supplied assembled as standard
- · Integrated contents badge

3 DRAWER FILING CABINET



Code	Width	Depth	Height	RRP
BIS3FC	470mm	622mm	1016mm	£479

Comes in Goose Grey, White & Black finishes as standard.

- Flush front letter box drawer pulls with integrated contents badge holders
- Light texture epoxy powder coated
- Fully lockable
- Integral anti-tilt safety mechanism fitted
- Manufacturer's guarantee
- Soft, protective feet
- · Supplied assembled as standard
- Integrated contents badge

4 DRAWER FILING CABINET



Code	Width	Depth	Height	RRP
BIS4FC	458mm	622mm	1321mm	£520

Comes in Goose Grey, White or Black finishes as standard.

- Flush front letter box drawer pulls with integrated contents badge holders
- Light texture epoxy powder coated
- Fully lockable
- Integral anti-tilt safety mechanism fitted
- Manufacturer's guarantee
- Soft, protective feet
- Supplied assembled as standard
- Integrated contents badge







Select your colour by adding the relevant colour code suffix to the item; e.g. BIS3FCBLK = 3 Drawer Filing Cabinet in Black



Goose Grey (GRY)

QUBE BY BISLEY STEEL TAMBOUR CUPBOARDS



1970MM TALL TAMBOUR CUPBOARD



Code	Width	Depth	Height	RRP
BIS2ST	1000mm	470mm	1970mm	£902

Comes in Goose Grey & White finishes as standard. Black finish is made to order.

Supplied ready to add own choice of internal fittings and shelves (page 91).

- Tough, epoxy powder coated finish
- Supplied ready to take internals to suit users needs
- Light textured paint treatment
- Triple point locking for maximum security
- Soft, protective feet
- Attractive discreet handle
- Matching colour doors
- Strong high grade steel carcass

1000MM TALL TAMBOUR CUPBOARD

Code	Width	Depth	Height	RRP
BIS1ST	1000mm	470mm	1000mm	£756

Comes in Goose Grev & White finishes as standard. Black finish is made to order.

Supplied ready to add own choice of internal fittings and shelves (page 91).



Black (Made to order) BIS1STBLK

Goose Grey BIS1STGRY

White

- Tough, epoxy powder coated finish
- Supplied ready to take internals to suit users needs
- Light textured paint treatment
- Triple point locking for maximum security
- Soft, protective feet
- 5 year manufacturers guarantee
- Attractive discreet handle
- Matching colour doors
- Strong high grade steel carcass





p89

QUBE BY BISLEY STEEL STATIONERY CUPBOARD



1806MM TALL 2 DOOR CUPBOARD



1000MM TALL 2 DOOR CUPBOARD

- Stunning epoxy powder coated treatment
- Supplied with 1 shelf
- Light textured paint finish
- Triple locking for maximum security
- High grade steel carcass
- Supplied assembled

Code	Width	Depth	Height	RRP
BISC1	914mm	400mm	1000mm	£510

Comes in Goose Grey, White or Black finishes as standard.

Additional shelves (BISCSBLK) can be ordered and added if required (page 91).



BISC1BLK



Goose Grey BISC1GRY



White BISC1WHT





Goose Grey (GRY)

QUBE BY BISLEY STEEL LOCKER





Options	Code	Width	Depth	Height	RRP
1 Door	BISL1D450	305mm	457mm	1800mm	£345
2 Doors	BISL2D450	305mm	457mm	1800mm	£456
4 Doors	BISL4D450	305mm	457mm	1800mm	£520
6 Doors	BISL6D450	305mm	457mm	1800mm	£617

- Stunning epoxy powder coated treatment
- Light textured paint finish
- Triple locking for maximum security
- High grade steel carcass Supplied assembled

Comes in Goose Grey as standard, White or Black finishes are made to order.







Black (BLK)

Goose Grey (GRY)

White (WHT)

QUBE BY BISLEY STEEL STORAGE ACCESSORIES



Cupboard Shelf BISCSBLK



Lateral Filing Frame BISLFSBLK


Options	Code	Width	Depth	RRP
Cupboard Shelf*	BISCSBLK	910mm	350mm	£45

*Only compatible with the Stationary Cupboard.

Options	Code	Width	Depth	RRP
Tambour Shelf*	BISTSBLK	910mm	390mm	£45
Lateral Filing Frame*	BISLFSBLK	905mm	390mm	£51
Roll Out Shelf*	BISRRSGRY	800mm	406mm	£221
Suspended Frame*	BISRSFGRY	828mm	406mm	£248

^{*}Only compatible with the Tambour Cupboard.

Roll out fittings recommended for the bottom half of unit only.



SECURITY

In the contemporary workplace, security has assumed an unparalleled significance. Safeguarding confidential documents, invaluable assets, and financial records has become a paramount concern. Furthermore, in an era where we carry an increasing number of valuable items, ensuring their secure storage when not in use is equally imperative.

Enter Phoenix, the United Kingdom's foremost expert in office and home security. With an unwavering commitment to protection, we take pride in offering an extensive array of Phoenix security products that cater to your specific needs.

Explore the pages ahead to discover a showcase of Phoenix's most sought-after security solutions. From state-of-the-art safes to cutting-edge locking systems, we provide the peace of mind you need in today's security-conscious world. Trust Phoenix to safeguard what matters most to you, both in the office and at home.

SECURITY

CASH DEPOSIT SECURITY SAFE



- SECURITY PROTECTION: Recommended for overnight cash cover of £3276 cash or £32760 valuables.
- DEPOSIT FACILITY: Fitted with a special Phoenix tilting baffle plate to ensure that the contents cannot be 'fished out'.
- CONSTRUCTION: Constructed with a 12mm steel plate door and 6mm body.
- FIXING: Supplied with fixing bolts for concrete floors.







Front Loading Cashier Deposit safe for 24 hour cash management.

COMMERCIAL KEY CABINET



- SPECIAL FEATURES: Each unit comes with adjustable hook bars and number labels to suit.
- The 400 and 600-hook units are double door cabinets.
- FIXING: The cabinets have pre-drilled fixing holes for wall mounting.
- LOCKING: Fitted with a high quality cylinder key lock or electronic code lock with 4 digit user code.
- FINISH: Finished in a high quality durable powder coated finish.

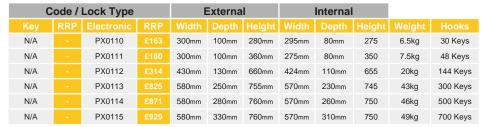
eries of high quality Key Cabinets ranging from 42 hooks up to 600 hook units.

C	oae /	соск туре		I I	=xterna	ll.	internai				
Key	RRP	Electronic	RRP	Width	Depth	Height	Width	Depth	Height	Weight	Hooks
PX0047	£121	PX0046	£255	270mm	80mm	350mm	N/A	N/A	N/A	4kg	42 Hooks
PX0051	£139	PX0050	£284	300mm	80mm	450mm	N/A	N/A	N/A	6kg	64 Hooks
PX0055	£184	PX0054	£334	380mm	80mm	550mm	N/A	N/A	N/A	7kg	100 Hooks
PX0059	£254	PX0058		380mm	140mm	550mm	N/A	N/A	N/A	11kg	200 Hooks
PX0063	£267	PX0062	£536	380mm	205mm	550mm	N/A	N/A	N/A	14kg	300 Hooks
PX0067	£368	PX0066	£704	730mm	140mm	550mm	N/A	N/A	N/A	20kg	400 Hooks
PX0070	£529	PX0069	£889	730mm	205mm	550mm	N/A	N/A	N/A	28kg	600 Hooks

CYGNUS KEY DEPOSIT SAFE



- SECURITY: When bolted to a wall these key safes provide defence against burglaries aimed at stealing car keys, house keys etc.
- FIXING: Ready prepared for fixing to the wall with bolts supplied.
- SPECIAL FEATURES: A key deposit slot, allowing keys to be deposited without the need to open the safe.
- KEY TAGS: Supplied complete with a selection of coloured key rings.
- LOCKING: Advanced electronic locking with anti-tamper solenoid.





The Phoenix Cygnus series of Electronic key deposit safes are available in capacities of 30 - 700 keys

TITAN FIRE & SECURITY SAFE



- FIRE PROTECTION (PAPER): Tested to the International NT Fire 017 - 60 fire test standard, at the Swedish SP Testing Centre providing 60 minutes fire protection for paper documents.
- FIRE PROTECTION (DIGITAL MEDIA):: Tested to MTC - DIP120 - 60DMA fire test standard, providing 60 minutes fire protection for digital media, DVD's, USB memory sticks.
- SECURITY PROTECTION: Recommended for an overnight cash risk of £2184 or £21840 valuables and is also ready prepared for floor fixing with fixing bolts for concrete floors supplied.
- FITTINGS: Fitted with a high quality key lock (2 keys supplied) or high security electronic lock.













Code / Lock Type			External			Internal					
Key	RRP	Electronic	RRP	Width	Depth	Height	Width	Depth	Height	Weight	Volume
PX0344	£468	PX0342	£504	410mm	365mm	360mm	320mm	234mm	260mm	28kg	19 Litres
PX0347		PX0345		350mm	430mm	410mm	260mm	304mm	320mm	34kg	25 Litres
PX0350	£646	PX0348	£682	400mm	440mm	515mm	300mm	300mm	405mm	53kg	36 Litres

The Phoenix Titan is a modern, compact, fire and security resistant safe designed to meet the need for residential and business use.

VELA HOME & OFFICE









- SECURITY PROTECTION: Recommended for overnight cash cover of £1092 cash or £10920
- CONSTRUCTION: Vela safes supplied as standard with twin live locking bolts and concealed internal hinges for increased security.
- LOCKING: Advanced electronic locking with anti-tamper solenoid.
- FIXING: Ready prepared for fixing to the floor or wall, with fixing bolts supplied for brick walls or concrete floors.
- LIGHTING: Fitted with a bright LED interior light so that the contents can easily be seen, even in the most dimly lit cupboards.











ı		Code /	Lock Type			External			Internal			
	Key	RRP	Electronic	RRP	Width	Depth	Height	Width	Depth	Height	Weight	Volume
	PX0367	£119	PX0366		310mm	200mm	200mm	305mm	160mm	195mm	4.5kg	10 Litres
	PX0369	£139	PX0368	£152	350mm	250mm	250mm	340mm	185mm	240mm	6kg	15 Litres
	PX0371	£225	PX0370	£236	450mm	365mm	250mm	440mm	300mm	240mm	12kg	31 Litres
	N/A		PX0372	£275	350mm	310mm	500mm	345mm	300mm	495mm	19kg	51 Litres

THE PHOENIX VELA SERIES is designed for use at home or in the office for storage of valuables, cash and important documents. with its high quality key-lock or user friendly electronic lock it is ideal for multiple applications.

DATACOMBI SAFE



- FIRE PROTECTION (PAPER): Tested to Swedish NT Fire 017 - 90 Paper. Providing 90 minutes fire protection for paper documents.
- FIRE PROTECTION (DATA): Tested to Swedish NT Fire 017 - 90dis. Providing 90 minutes fire protection for CD's, DVD's, tapes and all forms of data storage.
- SECURITY PROTECTION: Recommended for an overnight cash risk of £2730 or £27300 valuables.
- FITTINGS: Complete with height adjustable shelf and a lockable drawer.
 - DROP TEST: Drop tested from 9.1 meters for resistance to the impact of falling through the burning floors of a building or the collapse of the building.













	Code / Lock Type			External			Internal				
Key	RRP	Electronic	RRP	Width	Depth	Height	Width	Depth	Height	Weight	Volume
PX0139	£1,818	PX0137	£1,893	500mm	500mm	640mm	375mm	330mm	510mm	103kg	63 Litres
PX0142	£2,057	PX0140	£2,136	520mm	520mm	820mm	380mm	330mm	670mm	134kg	84 Litres

FIRE RANGER SAFE















Code / Lock Type			External			Internal					
Key	RRP	Electronic	RRP	Width	Depth	Height	Width	Depth	Height	Weight	Volume
-		PX0188	£2,225	600mm	520mm	1225mm	506mm	415mm	1082mm	66kg	230 Litres
-		PX0191	£3,882	930mm	520mm	1225mm	814mm	415mm	1050mm	87g	359 Litres
-		PX0194	£3,614	930mm	520mm	1950mm	814mm	415mm	1810mm	133kg	615 Litres
-	-	PX0197	£4,468	1250mm	520mm	1950mm	1134mm	415mm	1810mm	190kg	851 Litres

The Phoenix Fire Ranger sets new standards for protection against fire and burglary attack in an economic, convenient and attractive format.

- FIRE PROTECTION (PAPER): Provides 30 minutes fire protection for paper records at 500°C.
- SECURITY PROTECTION: Recommended for overnight cash cover of £1638 or valuables cover of £16380
- DOOR CONSTRUCTION: High security 3-way espagnolette bolt work provides great strength and attack resistance.
- FITTINGS: Supplied with 2 height adjustable shelves that also includes hanging rails for lateral files as standard.

FORTRESS SECURITY SAFE











	Code/L	ock Type		External		Internal					
Key	RRP	Electronic	RRP	Width	Depth	Height	Width	Depth	Height	Weight	Volume
PX0207	£436	PX0206	£639	350mm	300mm	220mm	270mm	190mm	140mm	15kg	7 Litres
PX0209	£568	PX0208	£771	450mm	350mm	350mm	365mm	240mm	270mm	25kg	24 Litres
PX0211	£807	PX0210	£1,014	450mm	350mm	550mm	365mm	240mm	470mm	37kg	42 Litres
PX0213	£1,221	PX0212	£1,425	445mm	400mm	805mm	360mm	290mm	715mm	54kg	74 Litres
PX0215	£1,679	PX0214	£1,886	440mm	400mm	1000mm	360mm	300mm	815mm	65kg	99 Litres

The Phoenix Fortress SS1180 series is a range of high security safes designed and tested to the latest European test standards.

- SECURITY PROTECTION: Tested to the prestigious European S2 Security standard EN14450 giving cash cover of £4368 or Valuables cover of £43680
- APPROVALS: UK Police approved (Secured by Design scheme) and the Association of Insurance Surveyors (AiS).
- CONSTRUCTION: Double wall construction with anti drill plates.
- FIXING: Ready prepared for floor fixing, with fixing bolts for concrete supplied.
- LOCKING: High security VDS Class 1 double bitted key lock or electronic locking with time delay function.

SEATING

'We've got your back'



Additional support for the long term user that requires further head and neck support.

It is one of the very few areas in the office that will provide an improvement in health and efficiency.

Seating has developed massively, even in the last decade. Now users weight, build, usage and tasks all contribute to finding the perfect product.

Feature-rich posture, task, ergonomic, operator, heavy duty and 24 hour chairs all provide outstanding support and comfort - and that translates to more efficiency at work.

This guide helps explain some of the features that make our chairs the envy of everyone.

Backrest

Backrests are available as either fixed or adjustable to provide a variety of options.

Armrests

Armrests can be static loop style or height adjusting to fit each individual user. Further options include flip back or folding arms that can be easily stowed.



Lumbar

The most critical area of the S shape spine is the lumbar. We have fixed and adjustable lumbar support options, the latter either operated by twist grip or inflating bulbs.

Seat Tilt

This will give the user a rocking action that can be tension adjusted. The seat tilt can also be locked in a variety of positions when coincided with a lock/tilt mechanism.

Mechanism & Levers

This determines the 'action' of the product. The way the seat moves in relation to the back. All levers are ergonomically shaped and placed for ease-of-use.

Castors -

All our swivel chairs have twin wheel, high impact castors. This ensures they run smoothly over the average eight miles they travel each year.

Seat Slide

Users with longer or shorter legs often choose to use a seat slide for the optimum seating position for their personal needs.

Seat Height

A gas lift strut makes adjusting chair height easy. Lifting the lever releases the automatic gas piston and allows the chair to rise.

SEATING RANGES





VISITOR & CONFERENCE

STUDIO SOFT SEATING

AGILE SOFT SEATING

MOVEMENT AND PRODUCT ICONS



GAS HEIGHT ADJUSTMENT

Power assisted gas safety lift to raise height of seat.



KNEE TILT

Scissor shaped forward mounted tilt. This tilts the chair from the back of the knee; avoiding pressure points.



RATCHET BACKREST

Drop the backrest to the lowest position and as you lift it to different heights, it locks on a ratchet.



HEADREST

Provides support to head and neck muscles.



SYNCHRONISED **TILT MECHANISM**

Backrest and seat recline together with approx 2:1 ratio in free float or locked action.



ANTI-SHOCK

Prevents user being thrown forward when back or seat adjustments are released.



ADJUSTABLE LUMBAR SUPPORT

Enhances lower back comfort with variable support feature.



ADJUSTABLE HEADREST

Headrest moves for optimum support and comfort.



SEAT ANGLE ADJUSTMENT

Seat angle is adjusted by a lever to meet ideal sitting position.



AUTO TILT TENSIONER

Automatically adjusts the tension on tilt mechanisms to suit individual needs.



INTEGRAL LUMBAR

A lumbar support within the chair to support lower back.



POSTURE SEATING

Chairs designed & engineered to provide supreme comfort, support & healthimproving features.



ADJUSTABLE OR FREE FLOAT BACK

Permanent Contact Back (PCB) can be locked or can be free to float at any angle.



TILT TENSION ADJUSTMENT

Alters the amount of pressure required to tilt a chair depending on weight, build or preference.



FIXED ARMRESTS

Provides forearm support for mouse and monitor users.



WEIGHT

The maximum weight is stated in the icon, typically 125kgs. We also have heavier ratings up to 222kgs.



INDEPENDENT SEAT & BACK

Asynchronous adjustment. Seat & backrest can be locked in any position independently.



SEAT SLIDE

Adjusts the seat depth to fit your lower body and reduce any pressure trap points.



HEIGHT ADJUSTABLE ARMREST

Armrests with various heights for better forearm support and comfort.



USAGE

Most chairs are rated to perform throughout a normal eight hour working day.



INFINITE LOCK MECHANISM

Two lever: Adjust seat and back recline angle as one. Lockable in any reclined position.



SEAT DEPTH ADJUSTMENT

Change the seating area for larger/ smaller size to suit longer/shorter legs.



FOLDING ARMREST

Arms that can fold away to enable users to get closer to desk.

Certain products are designed and built for 24-hour usage, EN5459 Certification is the official certification that confirms this.



LOCK TILT MOTION

Single lever locks chair in upright position or allows free tilting movement.



HEIGHT ADJUSTABLE BACKREST

Allows variation of back height to suit different builds and preferences.



ADJUSTABLE ARMREST

Sometimes called a 3D arm; they adjust for height, width and depth providing ultimate personalisation.



GUARANTEE

All chairs come with a one-year minimum guarantee, while higher-grade options provide warranties of three and five years



Items accompanied by a one-year warranty include one year of protection for mechanical components and one year of coverage for upholstery.



Items accompanied by a two-year warranty include two years of coverage for mechanical components and one year of protection for upholstery.



Items accompanied by a three-year warranty offer three years of assurance for mechanical components and one year of coverage for upholstery.



Items accompanied with a five-year guarantee provide a five-year warranty for mechanical parts and two years of coverage for upholstery.



BESPOKE UPHOLSTERY

The presence of this icon on any product indicates that it is suitable for upholstery in a range of materials and colours. More details can be found on page 240.



POSTURE SEATING

In the United Kingdom, work-related musculoskeletal disorders, particularly caused by back pain and poor posture, lead to a significant loss of working hours.

Our range of innovative, stylish, and high-quality posture chairs has been meticulously designed to offer exceptional support and a high degree of adjustability. These chairs are tailored to accommodate your optimal sitting position, ensuring comfort and well-being. Each chair within our posture collection boasts multiple functions, empowering users to configure their chairs to suit their specific requirements, taking into consideration factors such as height, weight, build, and intended usage.

Investing in posture seating isn't just a commitment to enhanced efficiency and comfort; it's a crucial investment in your overall health and well-being.

POSTURE SEATING



CHIROPRACTOR ENDORSED CHAIRS



It takes a very special design to win the approval of one of the UK's top specialist chiropractors. Leading healthcare professional Robert Bateman has tested and endorsed our posture chairs.

Dr Bateman comments:

"Back pain is currently the largest reported reason for sickness absence. The staff that use a chair promoting good posture with the correct support will be more productive and efficient with a noticeable increase in customer satisfaction and decreased absence levels. The correct chair is not an expense; it is an investment in your bottom line profitability."







CHIRO PLUS RANGE

Back pain and its associated injuries have become the primary culprits behind the loss of work hours, outpacing all other factors. This issue is on the rise, affecting a growing number of individuals, often due to the prevalent poor seating postures in office environments.

Meet the Chiro family, thoughtfully designed with ergonomics in mind, offering comprehensive functionality to suit every individual's unique physique. These chairs come equipped with an array of features and adaptability, ensuring they deliver optimal support to each user. They not only provide relief for those grappling with back pain but also act as a preventive measure against posture-related health problems.

Endorsed by the esteemed chiropractor, Dr. Robert Bateman, these chairs not only excel in functionality but also grant you the freedom to customize them with upholstery fabrics of your choice, extending beyond the standard options. The Chiros are not only champions of functionality and quality but have also earned their status as one of our most sought-after and value-driven seating solutions, thanks to their captivating design.









CHIRO PLUS ULTIMATE LEATHER

- Equipped with dual adjustment lumbar support for ultimate comfort
- Synchronised tilting mechanism is lockable in multiple reclined positions
- Multi-position arm pads help prevent repetitive strain injury













Synchronised Tilt Mechanism





Adjustable Backrest

Tilt Tension Adjustment



Twist grip double-sided lumbar adjustment provides height and depth adjustment.



Deep recline tilt back function with height adjustment and 2D headrest adjustment

Option	Code	RRP
Black Leather with Headrest	PO000013	£1,042
Set of Glides	AC000029	+£21
Chrome Glide Set	AC000055	+£57











CHIRO PLUS ULTIMATE FABRIC

- Contoured seat and backrest cushions provide optimal comfort
- Synchronised tilting mechanism is lockable in array of positions
- Fully adjustable, height, lateral & pivoting armrest movement
- Polished aluminium wheelbase









Anti-Shock





Height Adjustable Backrest

Synchronised Tilt Mechanism



Tilt

Adjustable Armrest

Tension Adjustment



Twist grip double-sided lumbar adjustment provides height and depth adjustment.



Deep recline tilt back function with height adjustment and 2D headrest adjustment

Option	Code	RRP
Black Fabric with Headrest	PO000011	£1,016
Set of Glides	AC000029	+£21
Chrome Glide Set	AC000055	+£57



Full Upholstery See page 240 for full details Band 1 Band 2 £1207 £1346 Band 4 £1499 Band 5 £1575 Band 3 £1422 Band 6 £1651



Seat Only Upholstery See page 240 for full details Band 1 Band 2 £1118 £1149 Band 4 £1210 Band 5 £1240





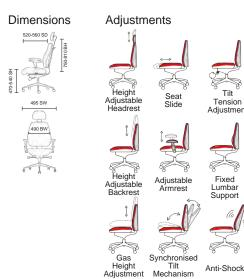






CHIRO PLUS

- Contoured seat and backrest cushions provide optimal comfort
- Synchronised tilting mechanism is lockable in any reclined position
- Fully adjustable, height, lateral & pivoting armrest movement







KCUP0159 Chiro Plus Bespoke Maringa Teal with optional headrest

Options	Code	RRP
Black Fabric without Headrest	PO000001	£859
Black Fabric with Headrest	PO000002	£899
Set of Glides	AC000029	+£21
Chrome Glide Set	AC000055	+£57



Stock Option

 Full Upholstery
 See page 240 for full details

 Band 1
 £1077
 Band 4
 £1273

 Band 2
 £1142
 Band 5
 £1339

Band 6

£1404



 Seat only
 Upholstery
 See page
 240 for full details

 Band 1
 £959
 Band 4
 £1049

 Band 2
 £989
 Band 5
 £1079

 Band 3
 £1019
 Band 6
 £1109










CHIRO HIGH BACK

- Independent seat and back tilt adjustment
- Seat slide depth adjustment
- Air pump lumbar support
- Optional height adjustable or folding height adjustable arms available
- BS 5459-2 24 hour usage tested & certified

Dimensions









Height Adjustable Armrest



OP000245 Chiro High Back Black Fabric



KCUP0097 Chiro High Back Bespoke Bergamot Cherry with optional Height Adjustable Arms

Options	Code	RRP
Black Fabric	OP000245	£486
Blue Fabric	OP000246	£486
Height Adjustable Arms	AC000046	+£64
Height Adjustable & Folding Arms	AC000001	+£80
Set of Glides	AC000029	+£21
Chrome Glide Set	AC000055	+£57

Full Upholstery See page 240 for full details Band 1 Band 2 £546 £576 Band 4 Band 5 £636 Band 3 Band 6 £696



Seat Only Upholstery See page 240 for full details Band 1 £517 Band 2 £532 Band 4 £563 Band 5 £579 Band 3 £548 Band 6

OP000007

Chiro High Back Blue Fabric with Height Adjustable Arms

Stock Options









CHIRO MEDIUM BACK

- Independent seat and back tilt adjustment
- Seat slide depth adjustment
- Air pump lumbar support
- Optional height adjustable or folding height adjustable arms available
- BS 5459-2 24 hour usage tested & certified

Dimensions





Adjustments





Independent









Stock Options



OP000248 Chiro Medium Back Blue Fabric



KCUP1510 Chiro Medium Back Bespoke Ginseng Chilli Seat

Options	Code	RRP
Black Fabric	OP000247	£455
Blue Fabric	OP000248	£455
Height Adjustable Arms	AC000046	+£64
Height Adjustable & Folding Arms	AC000001	+£80
Set of Glides	AC000029	+£21
Chrome Glide Set	AC000055	+£57

Full Upholstery See page 240 for full details Band 1 Band 2 £509 Band 4 Band 5 £590 £536 £617

Band 1 Band 2

Seat Only Upholstery See page 240 for full details Band 4 Band 5 £530 £545 £500



STEALTH II

The Stealth II chair offers a spacious seating experience, providing exceptional comfort and unwavering reliability to all users. This meticulously crafted 24-hour chair is engineered to excel even in the most challenging environments.

The Stealth II comes in two variations: one featuring a full-mesh design and the other boasting a deeply cushioned airmesh fabric with a mesh back configuration. Additionally, it offers the option of height-adjustable headrests for added customisation and support.









STEALTH II












ONYX LEATHER

- Pocket sprung seat
- Asynchronous seat and back adjustments, lockable in any position
- Tall backrest with adjustable headrest
- Inflatable air-pump lumbar support
- A huge array of functions allows the Onyx to be adjusted for multiple users

Dimensions







Gas Height Adjustment



Adjustments



Ratchet Backrest

Independent Back and Seat Tilt



Tilt-Tension Adjustment















Pocket sprung seat cushion provides ultimate support and product longevity.



Option	Code	RRP
Without Headrest	OP000099	£990
With Headrest	OP000098	£1040
Height Adjustable & Folding Arms	AC000045	+£72
Set of Glides	AC000029	+£21
Chrome Glide Set	AC000055	+£57











ONYX FABRIC

Pocket sprung seat

KCUP0433

OP000094

Onyx Black Fabric with Hea

Onyx Bespoke Bergamot Cherry with Headrest

- Asynchronous seat and back adjustments, lockable in any position
- Inflatable air-pump lumbar support
- A huge array of functions allows the Onyx to be adjusted for multiple users

Dimensions





Adjustments



Adjustable Lumbar Support Gas Height Adjustment





Tilt-Tension



Height Adjustable Armrest Adjustment



Optional Height Adjustable Headrest



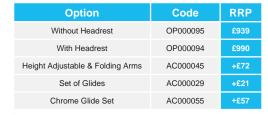
Seat Slide




OP000095 Onyx Black Fabric



KCUP0447 Onyx Bespoke Maringa Teal









ERGO RANGE

Elevate your posture to new heights of excellence with the Ergo Click Plus chair, featuring cutting-edge "fly by wire" technology that empowers you with effortless control over key adjustments. Redefining design and posture support, the ErgoClick sets the gold standard.

Elevate your seating experience with the Ergo Click Plus chair, where every detail is designed to provide you with the utmost comfort and support. Choose between a designer mesh or fabrimesh finish to match your style preferences. Experience the luxury of a multi-functional synchronised tilt mechanism that seamlessly adapts to your every movement, ensuring optimum comfort. The chair also offers the convenience of auto-adjusting lumbar support, guaranteeing your back's well-being. Enjoy flexibility with a seat slide that accommodates your unique seating preferences, and revel in the innovative split backrest design that offers superior support.

Personalise your comfort with ratchet adjustable arms and backrest, finding your ideal position effortlessly. With pivoting soft padded arms enhancing ergonomics and an adjustable headrest to cater to your individual needs, this chair is designed with you in mind. Plus, invest in durability with its chrome robust frame and chic 5-star base, ensuring both longevity and style in your workspace.



Dimensions





Adjustments



ERGO CLICK PLUS MESH

- Multi functional synchronised tilt mechanism
- · Auto adjusting lumbar support
- Ratchet adjustable arms and backrest











ERGO CLICK PLUS FABRIMESH

Adjustments

Dimensions

- Multi functional synchronised tilt mechanism
- Auto adjusting lumbar support
- Ratchet adjustable arms and backrest







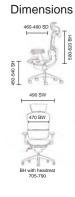


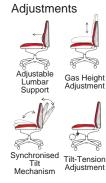


ERGO CLICK FABRIC SEAT

- Revolutionary adaptive backrest pivot system
- Padded adjustable lumbar support
- Padded adjustable armrests
- Ergonomic seat adjustment controls
- Synchronised reclining mechanism











Seat Slide





OP000250	
Ergo Click Black Fabric Seat Black Mesh	Bacl

Option	Code	RRP
Fabric Seat Mesh Back Without Headrest	OP000250	£856
Fabric Seat With Headrest	KC0296	£926
Headrest	AC000041	+£70
Set of Glides	AC000029	+£21
Chrome Glide Set	AC000055	+£57



Stock Option

Seat Upholstery See page 238 for full details

£1001

£1030

£1059

Band 4

Band 5

Band 6

Band 1 £914

Band 2 £943

Band 3 £972









ERGO CLICK MESH SEAT

- Ergonomic arm mounted seat controls
- Revolutionary adaptive backrest pivot system
- Height adjustable backrest with adjustable lumbar support
- Optional height adjustable headrest
- Synchronised reclining mechanism









Tilt-Tension Adjustment



Synchronised Tilt Mechanism Multi Adjustable Arms



Seat Slide





OP000251 Ergo Click Black Mesh Seat Mesh Back Without Headrest

Options	Code	RRP
Mesh Seat Mesh Back Without Headrest	OP000251	£856
Mesh Seat Mesh Back With Headrest	KC0297	£926
Headrest	AC000041	+£70
Set of Glides	AC000029	+£21
Chrome Glide Set	AC000055	+£57

KC0297



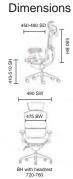


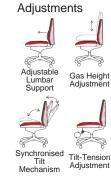




ERGO TWIST FABRIC SEAT

- Revolutionary adaptive backrest pivot system
- Padded adjustable lumbar support
- Padded adjustable armrests
- Ergonomic seat adjustment controls
- Synchronised reclining mechanism





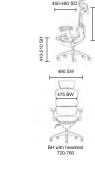




Height Adjustable Armrest



Optional Height Adjustable Headrest







OP000252 Ergo Twist Black Fabric Seat & Mesh Back

Options	Code	RRP
Fabric Seat Mesh Back Without Headrest	OP000252	£526
Fabric Seat Mesh Back With Headrest	KC0298	£596
Headrest	AC000041	+£70
Height Adjustable & Folding Arms	AC000045	+£72
5 Star Chrome Base	AC000061	+£58
Set of Glides	AC000029	+£21

Band 1 Band 2 £584 £613 Band 3 £642

Ergo Twist with Headrest Black Fabric Seat & Mesh Back

Upholstery See page 240 for full details Band 4 £671 Band 5 £700 Band 6 £729

Option



Upholstery With Headrest See page 240 for full details Band 1 £654 Band Band 4 £770 £799 Band 2 £683 Band 5 Band 3 £712 Band 6







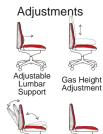


ERGO TWIST MESH SEAT

- Revolutionary adaptive backrest pivot system
- Padded adjustable lumbar support
- Padded adjustable armrests
- Ergonomic seat adjustment controls

Synchronised reclining mechanism

Dimensions





Multi Adjustable Armrests

Seat Slide





OP000253 Ergo Twist Black Mesh Seat Mesh Back

Options	Code	RRP
Mesh Seat Mesh Back Without Headrest	OP000253	£513
Mesh Seat Mesh Back With Headrest	KC0299	£583
Headrest	AC000041	+£70
5 Star Chrome Base	AC000061	+£58
Set of Glides	AC000029	+£21





Ergo Twist Black Mesh Seat Mesh Back With Headrest

SPRY



Dimensions





- Distinctive positive angled design
- Grab handle & kick-back support
- **Dual foot stability**
- Partners perfectly with Air Sit-Stand desks See page 6 17





360 SW	/\
——————————————————————————————————————	↑ /
\bigcirc I	V
)(₋	



Adjustments

Option	Code	RRP
Black Fabric	OP000220	£386



Upholstery See page 240 for full details Band 1 £439 Band 4 £518 Band 5 Band 6 Band 2 £465 £545 £492 Band 3 £571

SITALL DELUXE



Dimensions





Adjustments

Gas Height Adjustment

- Ergonomic gas height adjustment
- Unique saddle seat design
- Partners perfectly with Air Sit-Stand desks See page 6 17
- Self-balancing weighted base provides stability





Stock Option

KCUP1553 Sitall Stool Bespoke Fabric Stevia Blue

Code RRP **Options** Black Fabric BR000303 Red Fabric BR000215 Mandarin Fabric BR000213

Stock Options











DOMINO

If you're aiming for the perfect 100 in your office or home seating, look no further than the Domino chair. Available in sleek black, the Domino offers versatility with options in both leather and fabric upholstery. This chair is expertly crafted to deliver exceptional comfort, unwavering support, and enhanced ergonomics throughout your workday. Notably, it features an adjustable inflating lumbar support system that allows you to fine-tune your seating experience to perfection. Additionally, the Domino boasts ratchet-adjustable arms for a tailored fit, ensuring your arms are comfortably positioned. Completing the package is a pocket sprung seat that adds an extra layer of support and comfort, making this chair an ideal choice for those who demand nothing but the best from their office seating.









DOMINO





TASK & OPERATOR SEATING

Contemporary workplaces face unprecedented demands, characterised by their dynamic and fast-paced nature, where efficiency can make or break success. In this environment, premium seating solutions hold a distinct position. They stand out as one of the rare elements that not only enhance productivity but also contribute to the well-being of users.

Our range of task and operator chairs caters to a wide spectrum of functions, styles, and price ranges that accommodate the bustling workplace. Most importantly, they prioritise the comfort and performance required by office users, empowering them to accomplish their tasks effectively and comfortably.

TASK & OPERATOR SEATING





REGENT







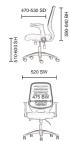
REGENT

- Height adjustable lumbar support
- Independent back and seat angle adjustment
- Cured high density moulded foam

OP000113 Regent Black Fabric & Black Mesh

Anti shock, synchronised recliner mechanism

Dimensions



Adjustments







Tilt Tension Adjustment

Synchronised Tilt Mechanism





Seat Slide

Multi Adjustable Armrests



Ratchet Backrest





Anti-Shock



KCUP0504 Regent Bespoke Seat Tansy Purple

Options	Code	RRP
Fabric Seat Mesh Back	OP000113	£693
Height Adjustable & Folding Arms	AC000045	+£72
Set of Glides	AC000029	+£21
Chrome Glide Set	AC000055	+£57











BARCELONA DELUXE

- Independent seat and backrest angle adjustments
- Ratchet backrest height adjustment
- Height adjustable and pivoting armrests
- Seat slide depth adjustment

Dimensions

Adjustments





Seat Slide













Tilt Tension







OP000243 Barcelona Blue Fabric



OP000241 Barcelona Black Leather

Options	Code	RRP
Black Leather	OP000241	£483
Black Fabric	OP000242	£483
Blue Fabric	OP000243	£483
Height Adjustable & Folding Arms	AC000001	+£80
Set of Glides	AC000029	+£21
Chrome Glide Set	AC000055	+£57











OP000242 Barcelona Black Fabric







FLEX



KC0108

Flex Black Frame & Blue Back with optional headrest







Blue (BL)

Green (GN) Dark Grey (GY)



Moonstone (WT)

Options	Code + Back Colour	RRP
Flex Black Frame	FLB01(BACKCOLOUR)	£572
Flex White Frame	FLW01(BACKCOLOUR)	£572
Black Frame Headrest	OP000053	+£52
White Frame Headrest	OP000054	+£52
5 Star Chrome Base	AC000061	+£58
Set of Glides	AC000029	+£21







ERGO TWIST

Introducing the Ergo Twist, a chair designed to meet the evolving needs of modern workspaces. In today's dynamic offices, where efficiency can be the key to success, the Ergo Twist stands as a testament to quality seating solutions. It not only enhances productivity but also prioritises user well-being. With its innovative features, the Ergo Twist brings a new level of versatility to the workplace. It boasts an adjustable inflating lumbar support system, ratchet-adjustable arms for a customised fit, and a pocket sprung seat for exceptional comfort and support. Whether in leather or fabric upholstery, this chair is the embodiment of style and functionality, offering users the perfect blend of comfort and performance to help them excel in their daily tasks.

ERGO TWIST FABRIC SEAT



Dimensions





Adjustments

Adjustable

Lumbar

Synchronised

Tilt Mechanism



Gas Height Adjustment

Tilt-Tension Adjustment

- Breathable mesh backrest upholstery
- Adjustable lumbar support pad
- Height adjustable headrest
- Synchronised tilting mechanism with anti-shock





Upholstery With Headrest

See page 240 for full details Band 1 £654 Band

£683

Band 2 Band 3

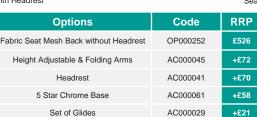
Band 4

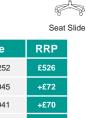
Band 5 Band 6

KC0298 Ergo Twist Black Fabric Seat Mesh Back with Headrest

Options	Code	RRP
Fabric Seat Mesh Back without Headrest	OP000252	£526
Height Adjustable & Folding Arms	AC000045	+£72
Headrest	AC000041	+£70
5 Star Chrome Base	AC000061	+£58
Set of Glides	AC000029	+£21

£770 £799







Height Adjustable Headrest

240 for full details Band 4 £671

Band 6

ERGO TWIST MESH

- Revolutionary adaptive backrest pivot system
- Padded adjustable lumbar support
- Ergonomic seat adjustment controls
- Synchronised reclining mechanism
- Padded 3d adjustable armrests





Ergo Twist Black Mesh Seat Mesh Back

Options	Code	RRP
Mesh Seat Mesh Back Without Headrest	OP000253	£513
Mesh Seat Mesh Back With Headrest	KC0299	£583
Headrest	AC000041	+£70
5 Star Chrome Base	AC000061	+£58
Set of Glides	AC000029	+£21

Dimensions

Upholstery See page

£584

£642

Band 1

Band 3





Adjustments











Seat Slide

Adjustable Armrest





PORTLAND III











- Independent back and seat angle adjustments
- Tested to ANSI/BIFMA X 5.1-2017 strength and endurance standard
- Height adjustable mesh backrest
- Sliding seat depth adjustment





KCUP0490 Portland III Bespoke Myrrh Green

Dimensions





Adjustments





Tilt Tension Adjustment Gas Height Adjustment





Adjustable Lumbar Support



Ratchet Backrest



Seat Slide

Options Code **RRP** £533 Fabric Seat Mesh Back OP000110 +£72 Height Adjustable & Folding Arms AC000045 5 Star Chrome Base AC000061 +£58 AC000029 Set of Glides

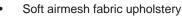
Stock Option





Jpholster	y See	page	240	for fu	II details
Band 1	£580		Ban	d 4	£650
Band 2	£603		Ban	d 5	£674
Band 3	£627		Ban	d 6	£697

PORTLAND II



- Height adjustable lumbar support
- Reclining mechanism lockable in any position













Adjustments

Tilt Tension Adjustment

Gas Height Adjustment





Height

Adjustable Armrest





KCUP0488 Portland II Bespoke Tansy Purple

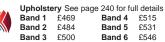
Options	Code	RRP
Fabric Seat Mesh Back	OP000108	£438
Height Adjustable & Folding Arms	AC000045	+£72
5 Star Chrome Base	AC000061	+£58
Set of Glides	AC000029	+£21



Portland II Black Mesh Back







PORTLAND









- Adjustable lumbar support cushion
- Reclining adjustment with tension control
- Soft airmesh fabric upholstery





KCUP0478 Portland Bespoke Ginseng Chilli

Options	Code	RRP
Black Fabric Seat Mesh Back	OP000105	£373
Height Adjustable & Folding Arms	AC000045	+£72
5 Star Chrome Base	AC000061	+£58
Set of Glides	AC000029	+£21

Dimensions





Adjustments



Adjustable Lumbar Support



Lock Tilt Mechanism



Stock Options





Upholstery See page 240 for full details Band 1 £421 Band 4 £493 Band 1 £445 Band 3 £469

Band 4 Band 5 Band 6



PORTLAND HD







- Large seat & back make this chair suitable for heavy duty use
- Deeply cushioned seat and backrest provide optimum comfort
- Height adjustable armrests

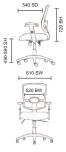




KCUP0459 Portland HD Black Mesh Bespoke Stevia Blue

Options	Code	RRP
Fabric Seat Mesh Back	OP000106	£668
5 Star Chrome Base	AC000061	+£58
Set of Glides	AC000029	+£21

Dimensions







Gas Height Adjustment



Lock Tilt Mechanism



Adjustable Lumbar Support



CHIRO HIGH BACK











- Independent seat and back tilt adjustment
- Seat slide depth adjustment
- Air pump lumbar support
- Optional height adjustable or folding height adjustable arms available
- BS 5459-2 24 hour usage tested & certified





Chiro High Back Blue Fabric with optional Height Adjustable Arms

Band 1

Band 2

Band 3

£517

£548



KCUP0097 Chiro High Back Bespoke Bergamot Cherry with optional Height Adjustable Arms

Options	Code	RRP
Black Fabric	OP000245	£486
Blue Fabric	OP000246	£486
Height Adjustable Arms	AC000046	+£64
Height Adjustable & Folding Arms	AC000001	+£80
Set of Glides	AC000029	+£21
Chrome Glide Set	AC000055	+£57

Seat Only Upholstery See page 240 for full details

Band 4

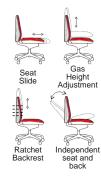
Band 5

Band 6

£563

£594

Adjustments **Dimensions**







Height Adjustable Armrest

CHIRO MEDIUM BACK	





£546

£576

£606



Adjustments

Full Upholstery See page 240 for full details

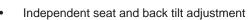
Band 4 Band 5

Band 6



£636 £666

£696



- Seat slide depth adjustment
- Air pump lumbar support
- Optional height adjustable or folding height adjustable arms available

optional Height Adjustable Arms

Stock Options

Dimensions

Band 1 Band 2

Band 3







Ratchet **Backrest**

Independent

Adjustable

Lumbar Support

Height Adjustable Armrest









KCUP1510 Chiro Medium Back Bespoke Ginseng Chilli Seat

Options	Code	RRP
Black Fabric	OP000247	£455
Blue Fabric	OP000248	£455
Height Adjustable Arms	AC000046	+£64
Height Adjustable & Folding Arms	AC000001	+£80
Set of Glides	AC000029	+£21
Chrome Glide Set	AC000055	+£57

Band 1

Seat Only Upholstery See page 240 for full details £485 Band 4 £530 £500 Band 5 Band 3 £515 Band 6

Full Upholstery See page 240 for full details Band 1 £509 Band 4 Band 5 £590 Band 2 £617 £563 Band 3 Band 6 £644



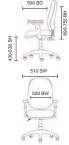




GALAXY

- Contoured backrest provides superior comfort and support
- Tested to ANSI/BIFMAX 5.1-2017 strength and endurance standards
- Height adjustable backrest
- Independent seat and back angle adjustments

Dimensions



Adjustments





Independent Back and Seat Tilt

Tilt Tension Adjustment













OP000066 Galaxy Blue Fabric

Options	Code	RRP
Black Fabric	OP000064	£480
Blue Fabric	OP000066	£480
Black Leather	OP000068	£480
Seat Slide	AC000037	+£49
Height Adjustable & Folding Arms	AC000045	+£72
5 Star Chrome Base	AC000061	+£58
Set of Glides	AC000029	+£21



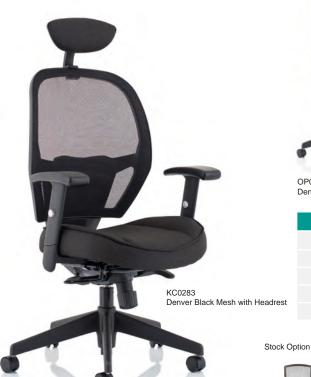
DENVER BLACK MESH







- Suitable for use in both the office and home working environments
- This chair comes complete with height adjustable arms
- Fully synchronised tilt mechanism





Options

Black Mesh without Headrest

Black Mesh with Headrest

5 Star Chrome Base

Set of Glides

OP000234 Denver Black Mesh



RRP

£490 £529

+£58

+£21

Adjustments



Gas Height Adjustment



Lumbar Support

Seat Slide

Tilt Tension

Optional Fixed



Height Adjustable Armrest



AC000061

Code

OP000234

KC0283 AC000039

AC000029



JET BLACK FABRIC








- Triple lever asynchronous mechanism
- Tilt tension control
- Built in headrest







Dimensions





Adjustments





Adjustment



LISBON







- Twist grip lumbar adjustment
- Tested to ANSI/BIFMA X 5.1-2017 strength and endurance standards
- Three lever multi position mechanism
- Adjustable arms included
- Tension adjustable tilt





OP000074 Lisbon Blue Fabric

Dimensions







Gas Height Adjustment



Height Adjustable Armrest



Tilt Tension Adjustment

Ratchet

Backrest

Options	Code	RRP
Black Fabric	OP000073	£390
Blue Fabric	OP000074	£390
Seat Slide	AC000037	+£49
Set of Glides	AC000029	+£21
Chrome Glide Set	AC000055	+£57

Stock Options







 Upholstery See page 240 for full details

 Band 1
 £449
 Band 4
 £537

 Band 2
 £478
 Band 5
 £567

 Band 3 £508

Band 6 £596

STORM



Dimensions





- Triple lever mechanism with asynchronous back & seat adjustment
- Tested to ANSI/BIFMAX 5.1-2017 strength and endurance standards
- Deep cushioned seat and back
- Ratchet backrest height adjustment

Tension adjustable tilt









Adjustments





Height Adjustable Armrest

Tilt Tension

Options Code **RRP** Black Fabric OP000127 Blue Fabric OP000128 £447 Black Leather OP000129 £447 +£72 Height Adjustable & Folding Arms AC000045 Seat Slide AC000037 +£49 Set of Glides AC000029 +£21 +£57 Chrome Glide Set AC000055









p135

ESME FABRIC







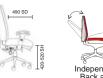
- Sculptured seat & back for the ultimate in back support
- Fitted with adjustable ratchet back & height adjustable arms
- Triple lever asynchronous adjustment with tension control





Esme Blue Fabric

Dimensions







Gas Height Adjustment

Adjustments





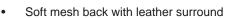
Adjustment

Height Adjustable Armrest

Ratchet Backrest

Options	Code	RRP
Black Fabric	OP000232	£431
Blue Fabric	OP000233	£431
5 Star Chrome Base	AC000061	+£58
Height Adjustable & Folding Arms	AC000045	+£72
Set of Glides	AC000029	+£21

VICTOR II





- Lumbar support strap
- Optional adjustable leather headrest
- Tilting action with lock feature



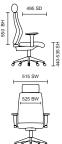




Adjustments



Dimensions







Tilt Tension Adjustment

Lock Tilt Mechanism

Options	Code	RRP
Black Leather Black Mesh without Headrest	EX000075	£362
Black Leather Black Mesh with Headrest	KC0160	£414
Headrest	AC000008	+£52
5 Star Chrome Base	AC000061	+£58
Height Adjustable & Folding Arms	AC000045	+£72
Set of Glides	AC000029	+£21



EX000075 Victor II Black Leather Black

PALMA

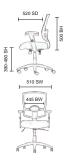






- Height adjustable lumbar support
- Adjustable arms as standard
- Soft mesh seat
- Gas lift with single lever tilt and lock mechanism





Adjustments Dimensions





Adjustable Lumbar Support



Mechanism

Options	Code	RRP
Black Mesh	OP000104	£409
5 Star Chrome Base	AC000061	+£58
Set of Glides	AC000029	+£21

Stock Option



FULLER





Reclining function with weight tension adjustment



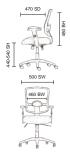








Dimensions











Tilt Tension Adjustment Mechanism



Lock

Code **Options RRP** £396 Black Mesh OP000210 +£58 5 Star Chrome Base AC000061 Set of Glides AC000029







RELAY AIRMESH







- Airmesh, bespoke fabric or soft bonded leather seat options
- Tested to EN1335 strength and endurance standards
- Silver accent styling
- Folding boomerang arms

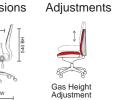




KCUP0506 Relay Bespoke Myrhh Green Seat with Black Back

Options	Code	RRP
Black Airmesh Seat with Black Back	OP000115	£370
Black Airmesh Seat with Silver Back	OP000116	£370
Height Adjustable Arms	OP000164	+£56
Height Adjustable & Folding Arms	AC000045	+£72
5 Star Chrome Base	AC000061	+£58
Set of Glides	AC000029	+£21









Infinite Lock Mechanism



Tilt Tension Adjustment



Stock Option





 Upholstery
 See page 240 for full details

 Band 1
 £411
 Band 4
 £472

 Band 2
 £431
 Band 5
 £493
 Band 1 £411 Band 2 £431 Band 3 £452 Band 6 £513

RELAY LEATHER







- Airmesh, bespoke fabric or soft bonded leather seat options
- Tested to EN1335 strength and endurance standards

mmumm

ampanajaa

- Silver accent styling
- Folding boomerang arms





Code	RRP
OP000117	£370
OP000118	£370
OP000164	+£56
AC000045	+£72
AC000061	+£58
AC000029	+£21
	OP000117 OP000118 OP000164 AC000045 AC000061

Adjustments **Dimensions**



Infinite Lock











ZEUS







- Breathable black airmesh seat with stitch detail as standard
- Easy foldaway armrests included
- Tension adjustable tilt





KCUP0709 Zeus Bespoke Senna Yellow

Adjustments Dimensions







Tilt Tension Control

Lock Tilt Mechanism



Folding Armrest

Options	Code	RRP
Black Fabric Seat with Black Mesh Back	OP000140	£326
5 Star Chrome Base	AC000061	+£58
Set of Glides	AC000029	+£21

Upholstery See page 240 for full details

Band 4 £441 Band 5 £464 Band 6 £487

Band 1 £372 Band 2 £395 Band 3 £418

THE MAVE BLACK MESH



Dimensions





- Stylish & comfortable budget operator chair
- Stay-cool airmesh seat fabric
- Tested to ANSI/BIFMA X 5.1-2017 strength and endurance standards
- Large, contoured fine mesh backrest
- Tension sensitive tilt control



KCUP1265 Mave Bespoke Tabasco Orange

	H 802
1	52
HI	47/
T	6 11

Tilt Tension Adjustment

Adjustments





Lock Tilt Mechanism



Options Code **RRP** £225 Black Fabric Seat with Black Mesh Back EX000193 +£58 5 Star Chrome Base AC000061 Height Adjustable Arms OP000164 +£56 Height Adjustable & Folding Arms +£72 AC000045 Set of Glides AC000029 +£21

Stock Option







	Opiloisi	CI.
١	Band 1	£2
	Band 2	£3
	Rand 3	53

ry See page 240 for full details Band 4 £365 Band 5 £393 Band 6 £421 281 309 Band 3 £337

MALAGA







- Cushioned polyurethane seat and back
- Fully ergonomic with a tilting back mechanism
- Extra tall high rise version with foot ring included
- · Wipe clean surfaces throughout



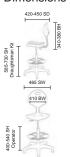


OP000088 Malaga

Stock Option

Options	Code	RRP
Black Polyurethane with Draughtsman Kit	OP000089	£339
Malaga Black Polyurethane	OP000088	£261
5 Star Chrome Base	AC000061	+£58
Set of Glides	AC000029	+£21

Dimensions



Adjustments



Seat Depth Adjustment

FL	OF	REN	1CE	OPERATOR
		` 		OFLINATOR











- 5 star chrome base
- Stylish stay-clean white shell
- Fabric upholstered seat pad
- Double curvature backrest





Florence Operator Chair Chrome Base Bespoke Tabasco Orange Seat

Option	Code	RRP
Grey Fabric Seat	BR000312	£237







*See page 240 for full details.

Dimensions Adjustments












DURA

- Durable, stylish nylon backrest
- Tested to EN1335 strength and endurance standards
- Breathable airmesh upholstered seat
- Hard wearing fixed armrests included
- Seven backrest colours available









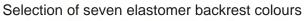




Fixed Arms



KCUP0204 Dura Bespoke Seat Tabasco Orange with Black Back





Black



Orange



Red





Green



Dark Grey



White



OP000015 Dura Black Fabric with Blue Back

Options	Code + Back Colour	RRP
Black Fabric Seat	DURA(BACKCOLOUR)COMPLETE	£265
Height Adjustable Arms	OP000164	+£56
Height Adjustable & Folding Arms	AC000045	+£72
Set of Glides	AC000029	+£21
Chrome Glide Set	AC000055	+£57



JACKSON BLACK LEATHER





Adjustments



- Permanent contact lever adjusted backrest control
- Panelled leather upholstery
- Shaped seat & backrest
- Optional height adjustable armrests







Stock Option



Jackson Black Leather

430 BW

Dimensions









Height Adjustable Backrest



Optional Fixed Arms

Options	Code	RRP
Black Leather without Arms	OP000229	£258
Black Leather with Loop Arms	KC0292	£299
Black Leather with Height Adjustable Arms	KC0284	£319
5 Star Chrome Base	AC000061	+£58
Set of Glides	AC000029	+£21

CAMDEN BLACK MESH





Adjustments



- Single lever mechanism for auto gas lift
- Fixed nylon arms
- Supportive airmesh weave seat and mesh back





Options	Code	RRP
Medium Back Black Mesh	OP000238	£253
5 Star Chrome Base	AC000061	+£58
Set of Glides	AC000029	+£21

Dimensions









Seat Depth Adjustment

Stock Option





Upholstery See page 240 for full details Band 1 £305 Band 2 £331 Band 4 £383 Band 5 £409 Band 3 £357



ECLIPSE PLUS RANGE

Meet the Eclipse family, your versatile everyday operator chair designed to thrive in a multitude of environments, from bustling call centres to the comfort of your home office. With its adaptable backrest that can be reclined and securely locked in any position, or used for continuous contact and support, the Eclipse Plus is the ideal choice for those who require enduring comfort throughout their workday.

Choose from a variety of four standard upholstery options to suit your preference or opt for bespoke upholstery to match corporate branding or personal style. This chair is not only visually appealing but also thoughtfully designed with features like a cushioned seat pad with a waterfall front and a contoured backrest for enhanced comfort. The Eclipse range also offers backrest angle adjustment and the option to include armrests or a Hi Rise Draughtsman kit, ensuring it caters to your specific needs, whatever they may be.







ECLIPSE PLUS XL


- Generously dimensioned seat and back
- Multifunctional mechanism
- Tilt tension adjustment

DE04BL

Eclipse Plus XL Blue Fabric

- Ratchet backrest height adjustment
- Tested to ANSI/BIFMA X 5.1-2017 strength and endurance standards

Dimensions



Adjustments









Tilt Tension Adjustment













DE04COALLP Eclipse Plus XL Charcoal Fabric with Loop Arms

Options	Code + Colour Option	RRP
Fabric Chair	DE04(+Colour Code)	£325
Chair with Loop Arms	DE04()LP	+£41
Chair with Height Adjustable Arms	DE04()HA	+£56
Chair with Height Adjustable & Folding Arms	DE04()FD	+£72
5 Star Chrome Base	AC000061	+£58
Set of Glides	AC000029	+£21



Upholstery See page 240 for full details £391 Band 4 £490 Band 1 Band 2 £424 Band 5



Band 3 £457



Band 6 £556







ECLIPSE PLUS III DELUXE MESH

- Adjustable, cushioned lumbar pad
- Triple lever mechanism for seat height, seat and backrest tilt adjustment
- Back height adjustable
- Dished seat design
- Tested to ANSI/BIFMA X 5.1-2017 strength and endurance standards

DE03DMLTH Eclipse Plus III Deluxe Black Mesh Back with Black Leather Seat

Optional armrests available

Dimensions



Adjustments







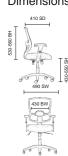
Gas Height Adjustment





Free Float Backrest







DE03DMBLLP Eclipse Plus III Deluxe Black Mesh Back, Blue Seat with Loop Arms

Options	Code + Colour Option	RRP
Deluxe Mesh Back with Fabric Seat	DE03DM(+ Colour Code)	£319
Black Mesh Back with Bonded Leather Seat	DE03DMLTH	£385
Black Mesh Back with Loop Arms	DE03DM()LP	+£41
Black Mesh Back with Height Adjustable Arms	DE03DM()HA	+£56
Height Adjustable & Folding Arms	DM03DM()FD	+£72
5 Star Chrome Base	AC000061	+£58
Set of Glides	AC000029	+£21
Seat Slide	AC000037	+£49



Upholstery See page 240 for full details Band 1 £382 Band 4 £476

Band 2 £413 Band 5 £508 £445 £539 Band 3 Band 6













DE03DMCOALHA

Charcoal Seat with Height Adjustable Arms

Eclipse Plus III Deluxe Mesh Back,

ECLIPSE PLUS III MESH







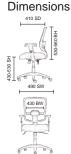
- Breathable, height adjustable mesh backrest
- Triple lever mechanism for seat height, seat and backrest tilt adjustment
- Tested to ANSI/BIFMA X 5.1-2017 strength and endurance standards
- PCB: Permanent contact backrest feature
- Optional armrest choices

DE03MBLLP Eclipse Plus III Black Mesh Back with Blue Fabric Seat & Loop Arms





Bonded Leather Seat Code: LTH



4 T 6	h 6
1	490 SW
6	430 BW
e Arms	

Adjustments Gas Height Adjustment Height Adjustable Backrest



Free Float Backrest

Options	Code + Colour Option	RRP
Mesh Back with Fabric Seat	DE03M(+Colour Code)	£303
Mesh Back with Bonded Leather Seat	DE03MLTH	£369
Mesh Back with Loop Arms	DE03M()LP	+£41
Mesh Back with Height Adjustable Arms	DE03M()HA	+£56
Mesh Back with Height Adjustable & Folding Arms	DE03M()FD	+£72
5 Star Chrome Base	AC000061	+£58
Set of Glides	AC000029	+£21
Seat Slide	AC000037	+£49

ECLIPSE PLUS III



Dimensions

410 SD

490 SW 440 BW

Band 1 £366 Band 2 £397

Band 3 £429





Band 4 £460 Band 5 £492

Band 6 £523

- Breathable, height adjustable mesh backrest
- Triple lever mechanism for seat height, seat and backrest tilt adjustment

Stock Options

Black Fabric Seat Code: BLK

- Height adjustable, padded lumbar support
- ANSI/BIFMAX 5.1-2017 Strength and Endurance tested
- PCB: Permanent contact backrest feature
- Optional armrest choices



Options	Code + Colour Option	RRP
Fabric Chair	DE03(+ Colour Code)	£204
Black Leather Chair	DE03LTH	£270
Loop Arms	DE03()LP	+£41
Height Adjustable Arms	DE03()HA	+£56
Height Adjustable & Folding Arms	DE03()FD	+£72
5 Star Chrome Base	AC000061	+£58
Set of Glides	AC000029	+£21
Seat Slide	AC000037	+£49





Upholstery See page 240 for full details







Height Adjustable Backrest



Free Float



Independent Back and Seat Tilt

















Upholstery See page 240 for full details Band 4 £369 Band 5 £402 Band 6 £435 Band 1 £270 Band 2 £303 Band 3 £336

ECLIPSE PLUS II DELUXE MESH

- Adjustable, cushioned lumbar pad
- Two levers for height and backrest release
- Back height adjustable
- Dished seat design
- Tested to ANSI/BIFMA X 5.1-2017 strength and endurance standards
- Optional armrests available



Options	Code + Colour Option	RRP
Black Mesh Back	DE02DM (+ Colour Code)	£309
Black Mesh Back with Bonded Leather Seat	DE02DMLTH	£355
Black Mesh Back with Loop Arms	DE02DM()LP	+£41
Black Mesh Back with Height Adjustable Arms	DE02DM()HA	+£56
Height Adjustable & Folding Arms	DE02DM()FD	+£72
Draughtsman Kit	KC0179	+£106
5 Star Chrome Base	AC000061	+£58
Set of Glides	AC000029	+£21
Seat Slide	AC000037	+£49

	. o.ag	,	
	Draughtsr	man Kit	
5	Star Chro	me Ba	se
	Set of G	Blides	
	Seat S	Slide	
Stock	Options		
kFabric Seat e: BLK		Fabric Seat s: BL	









Dimensions Adjustments









Free Float Backrest



Adjustable Lumbar Support



Independent Back and Seat Tilt

Upholstery See page 240 for full details

Band 1 £342 Band 2 £358 Band 3 £375

Dimensions

Band 4 £391 Band 5 £408 Band 6 £424

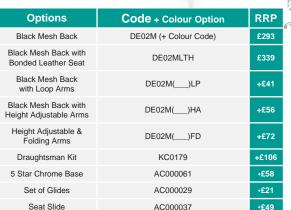
ECLIPSE PLUS II MESH

- Two levers for height and backrest release
- Back height adjustable

DE02DMVINYLBLKHA Eclipse Plus II Deluxe Mesh Back, Leather Seat with Height Adjustable Arms

- Tested to ANSI/BIFMA X 5.1-2017 strength and endurance standards
- Optional armrests available









DE02MBLLPDK

Blue Seat with

Loop Arms















Gas Height Adjustment



Adjustable Backrest



Free Float



Independent

Upholstery See page 240 for full details

Band 1 £327 Band 4 £378 Band 2 £344 Band 5 £395 Band 3 £361 Band 6 £412

DE02MBLKHA Eclipse Plus II Mesh

Back, Black Seat with

Height Adjustable Arms

ECLIPSE PLUS II FABRIC



Adjustments



- Two levers for height and backrest release
- Dished seat design
- Tested to ANSI/BIFMA X 5.1-2017 strength and endurance standards
- Optional armrests available





ance standards	Dimensions
	450 SD
	490-590 SH
02COALHADK ipse Plus II arcoal Fabric with ght Adjustable Arms Oraughtsman Kit	480 SW
	A B B B

480 SW	788	Gas Height Adjustment Height Adjustable Backrest
ur Option	RRP	Backrest
r Code)	£194	M
Н	£240	
)LP	+£41	8
		Eroo Floot



Upholstery See page 240 for full details

Band 4 £364

Band 5 £398

Band 6 £432

Options	Code + Colour Option	RRP
Fabric Chair	DE02 (+Colour Code)	£194
Black Bonded Leather Chair	DE02LTH	£240
Loop Arms	DE02()LP	+£41
Height Adjustable Arms	DE02()HA	+£56
Height Adjustable & Folding Arms	DE02()FD	+£72
Draughtsman Kit	KC0179	+£106
Pump Lumbar	AC000063	+£51
5 Star Chrome Base	AC000061	+£58
Set of Glides	AC000029	+£21
Seat Slide	AC000037	+£49

ECLIPSE PLUS I FABRIC



Band 1 £262

Band 2 £296

Band 3 £330

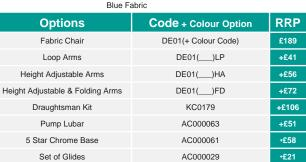




- Height adjustable, padded lumbar support
- Tested to ANSI/BIFMA X 5.1-2017 strength and endurance standards
- PCB: Permanent contact backrest feature
- Optional armrest choices











Band 1 £256 Band 4 £356 Band 2 £289

Band 5 £390 Band 6 £423

p149

Dimensions



Adjustments

Height Adjustable Backrest



Free Float

Upholstery See page 240 for full details

Band 3 £323









IRIS

- Full Mesh Backrest
- Folding Armrests
- Lock Tilt Mechanism
- Lumbar Support
- Adjustable Headrest



Dimensions





Gas Height Adjustment



Tilt
Tension
Adjustment



Lock Tilt Mechanism



Adjustable Lumbar Support





Folding Armrest

KCUP2035 Iris Task Operator Mesh Back Bespoke Tobasco Orange Fabric Seat With Headrest

Options	Code	RRP
Black Fabric Seat	OP000321	£208
Set of Glides	AC000029	+£21
Chrome Glide Set	AC000055	+£57
5 Star Chrome Base	AC000061	+£58













Adjustments



- Comfortable and supportive
- Breathable mesh back
- Folding arms
- Effortless tilt mechanism





Crew Chair with Senna Yellow Fabric Seat

Options	Code	RRP
Black Mesh Chair with Black Fabric Seat	OP000318	£216
Set of Glides	AC000029	+£21
5 Star Chrome Base	AC000061	+£58

Dimensions





Tilt Tension Adjustment



Gas Height Adjustment



Folding Armrest







Upholstery See page Band 1 £261 Band 1 £283 Band 3 £306

240 for full details Band 4 £328 Band 5 £351 Band 6

KNEELING STOOLS







- Easy seat height adjustment by a lever
- Tested to BS7176 strength and endurance standards
- Soft cushion padding
- Castors mounted for easy movement and stability

Dimensions

Adjustments







OP000070 Black Fabric Black Frame



OP000072 Black Fabric Silver Frame



KCUP1291 Myrrh Green Bespoke Fabric Black Frame

Options	Code	RRP
Black Fabric Black Frame	OP000070	£211
Black Fabric Silver Frame	OP000072	£211

Stock Option





Upholstery See page 240 for full details			
Band 1	£251	Band 4	£311
Band 2	£271	Band 5	£331
Band 3	£291	Band 6	£351



HEAVY DUTY SEATING

Embracing diversity in body shapes and sizes, we believe in providing style and satisfaction without compromise. Our 'Heavy Duty' range of products is tailored to accommodate users weighing up to 32 stone (200kg), ensuring that everyone in the office can enjoy a comfortable seating experience that meets their unique requirements.

The components of products within this category are specially designed to meet these demands, featuring a thicker seat pan, uprated gas stem and castors for enhanced durability, generous seating and back panels, thicker and higher density foam for added comfort, more securing bolts with for increased stability, and a robust mechanism with an increased thickness and gauge of steel. With our 'Heavy Duty' products, we prioritise not only style but also the utmost satisfaction and support for all individuals, regardless of their size or shape.

HEAVY DUTY SEATING





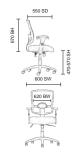




HOUSTON HD

- Anti-shock fully synchronous tilting action
- Tested to ANSI/BIFMA X 5.1-2017 strength and endurance standards
- Designed and engineered for 24-hour heavy duty use
- Extra large dimensions, deep upholstery
- Large padded arms

Dimensions



Adjustments









Anti-Shock







Height Adjustable Armrest







KCUP0993 Houston HD Mesh Back Bespoke Bergamot Cherry Fabric Seat

Options	Code	RRP
Mesh Back Black Fabric Seat	OP000181	£972
Set of Glides	AC000029	+£21



Stock Options

Upholstery See page 240 for full details Band 1 £1019 Band 4 £1089 Band 2 £1042 Band 5 £1113 Band 3 £1066 Band 6 £1136








TEXAS HD

- Reinforced seat and back panels give superior structure quality
- Heavy duty deep contoured seat and back
- Deep panelled upholstery
- Polished chrome accents













Fixed Arms







Options	Code	RRP
Black Leather	EX000115	£749
Set of Glides	AC000029	+£21
Chrome Glide Set	AC000055	+£57







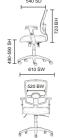




PORTLAND HD

- Large seat & back make this chair suitable for heavy duty use
- Deeply cushioned seat and backrest provide optimum comfort
- Height adjustable armrests

Dimensions



















KCUP0459 Portland HD Black Mesh Bespoke Stevia Blue

Options	Code	RRP
Black Mesh Black Fabric Seat	OP000106	£668
Set of Glides	AC000029	+£21



	Upholste	ry See pa	ge 240 for fu	II details
١	Band 1	£728	Band 4	£818
	Band 2	£758	Band 5	£848
	Band 3	£788	Band 6	£878



EXECUTIVE SEATING

In today's fast-paced corporate landscape, the expectations placed upon modern-day executives have never been greater. These individuals are required to maintain peak efficiency while frequently navigating extended working hours and high-stress environments. Whether you're a mid-manager or a top-level executive, the roles and responsibilities you undertake are multifaceted and demanding.

In such a demanding work environment, the significance of having stylish and comfortable seating cannot be overstated. It goes beyond mere aesthetics; it plays a pivotal role in providing essential support and a range of functions that are vital for achieving optimal performance in the workplace. Whether it's ergonomic design for superior comfort during long hours or adaptable features that cater to the unique needs of each user, having the right seating solution is paramount for executives striving to excel in their roles.

EXECUTIVE SEATING





ZURE RANGE

Embark on a journey to unparalleled comfort with the Zure chair, boldly venturing into new realms of seating satisfaction. Our exceptional range of this distinctively stylish and posture-perfect seating solution offers an array of choices to suit your preferences. Whether you prefer the refined mesh, full upholstery, partial upholstery, or the strikingly flexible elastomer options, Zure has it all.

With carefully contoured seat and backrest, Zure ensures maximum comfort, while its high-quality outer skeleton envelops the user in touchpoint technology. The fabric and leather versions boast padded armrests, not only providing visual appeal but also enhancing comfort. On the elastomer variations, you'll find color-coded armrests adding a touch of vibrancy. The chair's polished aluminium base features highlighted castor detailing, completing its contemporary look.





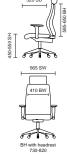


ZURE ELASTOMER

- Adjustable tilt tension control with easy use crank handle
- Coated aluminium base with colour coordinated castors
- Ingenious elastomer surfaces mould to your body shape



Dimensions











Tilt Tension Adjustment





Anti-Shock





KC0165 Zure Orange Elastomer with optional headrest







EX000133 Zure Orange Elastomer

Colour	Options	Code	RRP
Orange Elastomer	With Headrest	KC0165	£875
Orange Elastomer	Without Headrest	EX000133	£769
Grey Elastomer	With Headrest	KC0164	£875
Grey Elastomer	Without Headrest	EX000112	£769
Set of Glides	-	AC000029	+£21
Chrome Glide Set	-	AC000055	+£57











ZURE MESH

- Large, contoured backrest and seat
- Synchro tilt glide mechanism with multi-lock and anti-shock system
- Black frame option available

Dimensions







Synchronised Tilt Mechanism

Tilt Tension Adjustment







Anti-Shock

Gas Height Adjustment





Optional Height Adjustable Headrest

Multi Adjustable Armrests



KCUP1281 Zure Black Frame Charcoal Mesh



EX000111 Zure White Frame Charcoal Mesh



EX000220 Zure Black Frame Charcoal Mesh

Colour	Options	Code	RRP
White Frame	With Headrest	KC0162	£875
White Frame	Without Headrest	EX000111	£769
Black Frame	With Headrest	KCUP1281	£875
Black Frame	Without Headrest	EX000220	£769
Set of Glides	-	AC000029	+£21
Chrome Glide Set	-	AC000055	+£57







KC0162

Zure White Frame Charcoal Mesh with optional headrest

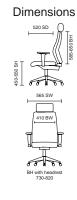






ZURE FABRIC

- Unique and contemporary design
- Stylish, large contoured backrest and seat
- Easy operation ratchet backrest height adjustment





Adjustable Lumbar Support



Tilt Tension Adjustment







Gas Height Adjustment

Optional Height Adjustable Headrest

Multi Adjustable Armrests









KCUP0694 Zure Fully Bespoke Ginseng Chilli

Colour	Options	Code	RRP
Black Fabric	With Headrest	KC0161	£875
Black Fabric	Without Headrest	EX000114	£769
Set of Glides	-	AC000029	+£21
Chrome Glide Set	-	AC000055	+£57



Full Upholstery with Headrest See page 240 for full details

Band 1 Band 2 £992 £1050 Band 3 £1109

Band 4 Band 5 £1167 £1226 Band 6 £1284

Full Upholstery without Headrest See page 240 for full details

Band 1 Band 2 Band 4 Band 5 £946 £982 £840 £875 Band 3 £911 Band 6 £1017







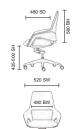




OLIVE

- Integrated wooden detailing
- Luxurious vegan brown leather upholstery
- Supportive back design provides excellent support
- Refined knee tilt reclining, with tension adjustment, adjustable seat height and fixed armrests.

Dimensions













Knee Tilt







Options	Code	RRP
Brown PU Leather	EX000260	£721
Black PU Leather	EX000261	£721
Set of Glides	AC000029	+£21
Chrome Glide Set	AC000055	+£57

Stock Option











LUCIA

- Stunning contemporary design
- Polished aluminum frame, arms, and wheelbase features throughout
- Ergonomically designed seat adjustment controls

Dimensions







Gas Heig Adiustme



Fixed



Tilt Tension Adjustment



Lock Tilt Mechanism







Options	Code	RRP
Black PU Leather	EX000259	£717
Set of Glides	AC000029	+£21
Chrome Glide Set	AC000055	+£57





MIRAGE II







- Unique and contemporary design
- Comfortable nylon woven mesh is breathable, durable and stylish
- Anti-shock synchronised tilting mechanism
- Integral seat slide control





Mirage II Black Mesh

Options	Code	RRP
Black Mesh with Headrest	KC0148	£620
Black Mesh without Headrest	EX000162	£579
Height Adjustable & Folding Arms	AC000045	+£72
Chrome Glide Set	AC000055	+£57
Set of Glides	AC000029	+£21

Dimensions Adjustments





Infinite Lock Mechanism



Seat Slide

Tilt Tension Adjustment



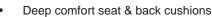




Height Adjustable Armrest



SAVOY HIGH BACK



- Aluminium armrests
- Twin lever mechanism with infinite lock recline
- High chrome arms and base feature





Options	Code	RRP
Black Bonded Leather	EX000067	£687
Chrome Glide Set	AC000055	+£57
Set of Glides	AC000029	+£21

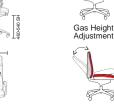






Dimensions







Infinite Lock Mechanism



Fixed Armrest



Tilt Tension Adjustment



CHESTERFIELD







- Traditional rich toned leather faced upholstery
- Deeply buttoned classical styling
- Wooden armrests with matching padded sleeve
- Classic wood finish on arms and base







Gas Height Adjustment







Fixed Armrest

Tilt Tension







Options

Brown Leather

Green Leather

Burgundy Leather

Set of Glides

Code

EX000003

EX000006

EX000004

AC000029

RRP

£428 £428

+£21



CHELSEA







- Generous dimensions on traditional styling
- Height adjustable headrest
- Reclining function with tilt tension



Options	Code	RRP
Black Bonded Leather	EX000001	£499
Set of Glides	AC000029	+£21
Chrome Glide Set	AC000055	+£57











Gas Height Adjustment















CLASSIC

- Luxuriously upholstered in bonded leather
- Generously portioned seat and backrest
- Chrome armrest, frame and wheel detailing
- Available in High back, medium back and complementing visitor versions
- Available in three colours



Dimensions





High Back



Medium Back



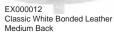




Infinite Lock Mechanism









EX000010 Classic Black Bonded Leather Medium Back

Options	Colour	Code	RRP
Medium Back	Black	EX000010	£525
Medium Back	Tan	EX000011	£525
Medium Back	White	EX000012	£525
High Back	Black	EX000007	£565
High Back	Tan	EX000008	£565
High Back	White	EX000009	£565
Set of Glides	-	AC000029	+£21
Chrome Glide Set	-	AC000055	+£57









MIEN









- Synchronised tilting mechanism, lockable in multiple positions
- Anti-shock reclining with weight tension adjustment
- Polished aluminium armrests and wheelbase





Mien Black & Mink Leather

 Options
 Code
 RRP

 Black Leather
 EX000184
 £611

 Black & Mink Leather
 EX000183
 £611

 Set of Glides
 AC000029
 +£21

 Chrome Glide Set
 AC000055
 +£57

Dimensions Adjustments



ılt Lensior (djustmeni



Gas Height Adjustment



Synchronised Mech

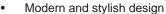


Fixed



Anti-Shock

LULA



· Breathable mesh backrest upholstery

EX000244 Lula Full Mesh Black

Seat height adjustment

Fixed armrests



Options	Code	RRP
Full Mesh Chair	EX000244	£425
5 Star Chrome Base	AC000061	+£58
Set of Glides	AC000029	+£21





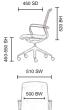






Adjustments

Dimensions





Auto Tilt



Gas Height Adjustment









XENON

- Quality knee tilt mechanism with tilt tension
- High density moulded foam seat and backrest
- One piece seat, backrest and arms
- Integral contoured lumbar support
- Nylon fixed armrests
- Brushed aluminium 5 star base

EX000094 Xenon White Shell Black Fabric KC0226 Xenon White Shell Black Fabric with optional headrest

Dimensions







Adjustments



Knee Tilt





Gas Height Adjustment



Anti-Shock



KCUP1180 Xenon White Shell Bespoke Stevia Blue with optional headrest

Options	Colour	Code	RRP
Without Headrest	Black Fabric	EX000094	£556
With Headrest	Black Fabric	KC0226	£635
Set of Glides	-	AC000029	+£21
Chrome Glide Set	-	AC000055	+£57



 Seat only Upholstery
 See page
 240 for full details

 Band 1
 £604
 Band 4
 £676

 Band 2
 £628
 Band 5
 £700

 Band 3
 £652
 Band 6
 £724



 Full Upholstery
 See page 240 for full details

 Band 1
 £653
 Band 4
 £798

 Band 2
 £701
 Band 5
 £847

 Band 3
 £750
 Band 6
 £895







Full Upholstery with Headrest See page 240 for full details Band 1 Band 2 Band 3 £757 £818 Band 4 £940 Band 5 £1001







Dimensions



Adjustments



HORIZON

- Breathable mesh backrest
- Modern and stylish design
- Unparalleled comfort
- Adjustable headrest & arms





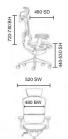




SANDERSON II

- Breathable mesh backrest upholstery
- Adjustable lumbar support pad
- Height adjustable headrest
- Synchronised tilting mechanism with anti-shock

Dimensions



Adjustments









Anti-Shock











Sanderson II Bespoke Seat Stevia Blue

Options	Code	RRP
Black Airmesh Seat	OP000244	£470
Set of Glides	AC000029	+£21
Chrome Glide Set	AC000055	+£57



Upholste	e ry See pag	ge 240 for fu	II detai
Band 1	£507	Band 4	£562
Band 2	£525	Band 5	£581
Band 3	£544	Band 6	£599

Stock Options





ADVOCATE









- Chrome arms and base
- Leather arm sleeves
- Tension adjustable tilt and lock functionality
- Padded shaped back support





Options	Code	RRP
Black Bonded Leather	BR000204	£440
Set of Glides	AC000029	+£21
Chrome Glide Set	AC000055	+£57

Dimensions



Tilt Tension Adjustment



Gas Height Adjustment

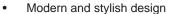


Lock Tilt Motion



Fixed Armrest

PENZA



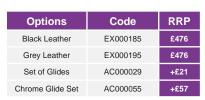
Comfortable deep cushioning

Chrome armrests with cushioned arm pads





EX000195 Penza Grey Leather



















Infinite Tilt Mechanism





WINSOR HIGH BACK







- Bonded leather upholstery
- Deeply padded for comfort
- Hybrid design for exec/high function use
- Lock and tilt mechanism





Options	Code	RRP
High Back	EX000213	£415
5 Star Chrome Base	AC000061	+£58
Set of Glides	AC000029	+£21

Dimensions Adjustments





Gas Height Adjustment



Tilt Tension Adjustment



Lock Tilt Motion



WINSOR MEDIUM BACK







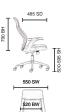
- Bonded leather upholstery
- Deeply padded for comfort
- Hybrid design for exec/high function use
- Lock and tilt mechanism





Options	Code	RRP
Medium Back	EX000212	£382
5 Star Chrome Base	AC000061	+£58
Set of Glides	AC000029	+£21

Adjustments Dimensions





Tilt Tension Adjustment



Gas Height Adjustment



Lock Tilt Motion





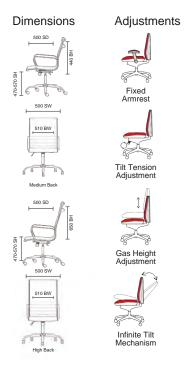





DESIRE

- Modern and stylish design Comfortable deep cushioning
- Chrome armrests with cushioned arm pads











EX000253 Desire Medium Back Black Leather

Options	Colour	Code	RRP
Medium Back	Black Leather	EX000253	£382
Medium Back	White Leather	EX000252	£382
High Back	Black Leather	EX000019	£422
High Back	White Leather	EX000020	£422
Set of Glides	-	AC000029	+£21
Chrome Glide Set	-	AC000055	+£57



ROCKY









Adjustments

- Matching base and arms
- Leather padded arms
- Two lever tilt and lock mechanism





Options	Code	RRP
Black Leather	EX000061	£433
Set of Glides	AC000029	+£21
Chrome Glide Set	AC000055	+£57

Dimensions





Tilt Tension Adjustment



Gas Height Adjustment



Infinite Tilt Mechanism

VEGAS

- Leather integral headrest
- Airmesh and leather seat
- Lumbar bar support
- Two lever infinite lock function









Dimensions







Tilt Tension Adjustment



Gas Height Adjustment



Infinite Tilt Mechanism





Options	Code	RRP
Black Leather & Mesh Back	EX000074	£397
Set of Glides	AC000029	+£21
Chrome Glide Set	AC000055	+£57





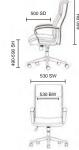




GALLOWAY

- Matching upholstered sweep arms
- Multi-panelled upholstery comfort
- Gunmetal Grey base & arms

Dimensions



Adjustments








Infinite Tilt Mechanism



Tilt Tension Adjustment





EX000031 Galloway Blue Fabric



EX000134 Galloway Black Leather

Options	Code	RRP
Black Fabric	EX000030	£434
Blue Fabric	EX000031	£434
Black Leather	EX000134	£434
5 Star Chrome Base	AC000061	+£58
Set of Glides	AC000029	+£21











EX000030 Galloway Black Fabric







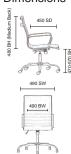




NOLA

- Sleek profiled classic and timeless design Contrasting chrome detailing throughout
- Matching chrome armrests and base
- Single lever mechanism for gas lift control adjustment
- Available in high and medium back, and matching visitor versions

Adjustments Dimensions









Tilt Tension Adjustment





OP000256 Nola High Back White Bonded Leather







OP000257 Nola Medium Back White Bonded Leather

Options	Colour	Code	RRP
High Back	Black Bonded Leather	OP000226	£393
High Back	White Bonded Leather	OP000256	£393
Medium Back	Black Bonded Leather	OP000225	£371
Medium Back	White Bonded Leather	OP000257	£371
Set of Glides	-	AC000029	+£21
Chrome Glide Set	-	AC000055	+£57











EZRA

- Stylish one piece seat and backrest
- Cushioned seat design
- Padded fixed armrests
- Single lever mechanism for gas lift control adjustment
- Tilt tension adjustment

Dimensions Adjustments Adjustments Fixed Adjustment Adjustment



Tilt Tension Adjustment Motion



OSCAR







- Anti shock knee tilt synchronised tilt and lock action
- Striking gunmetal armrest and base detail
- Stylish multipanel upholstery
- Fixed armrest with supple faux leather pads





Options	Code	RRP
Black Faux Leather	EX000243	£329
Set of Glides	AC000029	+£21

Dimensions Adjustments



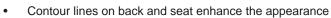
Knee Tilt



Tilt Tension Adjustment



PLAZA





Easy to use twin lever mechanism lockable in any position



Options	Code	RRP
Black Leather	EX000052	£352
5 Star Chrome Base	AC000061	+£58
Set of Glides	AC000029	+£21

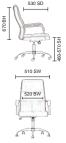






Adjustments

Dimensions





Infinite Tilt Mechanism



Tilt Tension Adjustment





EX000052

Plaza Black Bonded Leather

MOORE DELUXE LEATHER









- Extra deep chrome & leather arm pads
- Panelled ruched upholstery
- Infinite tilt and lock with tension adjustment





Stock Option

Options	Code	RRP
Black Leather	EX000045	£441
Set of Glides	AC000029	+£21
Chrome Glide Set	AC000055	+£57

Dimensions Adjustments





Filt Tension



Gas Heigh



Infinite Tilt Mechanism

MOORE FABRIC & LEATHER







Adjustments



- Two lever infinite lock mechanism
- Matching padded leather arms
- Tension adjustment on tilt
- · Panelled ruched upholstery





EX000043 Moore Black Fabric

Options	Code	RRP
Black Leather	EX000050	£371
Black Fabric	EX000043	£371
5 Star Chrome Base	AC000061	+£58
Set of Glides	AC000029	+£21



Dimensions





Tilt Tension Adjustment



Gas Height Adjustment



Infinite Tilt Mechanism

CARTER LEATHER









Adjustments


- Waterfall seat front
- Matching chrome 5 star base and arms
- Padded armrests





Options	Code	RRP
Black Faux Leather	EX000148	£330
Set of Glides	AC000029	+£21
Chrome Glide Set	AC000055	+£57

Dimensions



Gas Height Adjustment



Fixed Armrest



Tilt Tension Adjustment



ONTARIO LEATHER

- Generously sized seat and backrest
- Pillow top seat and backrest cushions
- Single lever lock or tilt mechanism
- Tension controlled tilt
- Padded armrests with silver accents





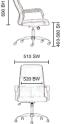
Options	Code	RRP
Black Leather	EX000237	£360
Set of Glides	AC000029	+£21
Chrome Glide Set	AC000055	+£57





Adjustments

Dimensions





Gas Height Adjustment



Fixed Armrest







Stock Option

THRIFT



Dimensions






- Padded upholstered armrests
- Chrome detail armrest frame matches wheelbase
- Generously cushioned seat and back



Options Code RRP Black Bonded Leather EX000163 £300 Set of Glides AC000029 +£21 Chrome Glide Set AC000055 +£57



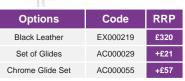
HAWKES LEATHER



- Faux leather black upholstery
- Figure hugging upholstery pads
- · Chrome arms and base
- Tension adjustable lock and tilt action



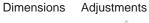
















Gas Height Adjustment



Tilt Tension Adjustment





HATLEY LEATHER







- Clean lines and stylish design
- Plush Pillow top cushion faux leather upholstery
- Striking chrome armrests with soft padded tops
- Single lever tilt and lock mechanism





Options	Code	RRP
Black Leather	EX000445	£300
Set of Glides	AC000029	+£21
Chrome Glide Set	AC000055	+£57

Stock Option

Dimensions Adjustments









Fixed Armrest



Tilt Tension Adjustment



DALLAS LEATHER



- Generously sized seat and backrest Pillow top seat and backrest cushions
- Single lever lock or tilt mechanism
- Tension controlled tilt

p188

Padded chrome armrests with matching chrome





Options	Code	RRP
Black Leather	EX000240	£355
Set of Glides	AC000029	+£21
Chrome Glide Set	AC000055	+£57

Stock Option

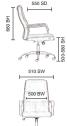






















Lock Tilt Motion









ACE

- Award-winning design
- Folding arms, adjustable lumbar support, and a customisable headrest
- Breathable mesh back



Adjustments







Height Adjustable Headrest



Tilt Tension Adjustment



Adjustable Lumbar Support







KCUP2002	
Ace Mesh Back Bespoke	Э
Maringa Teal Fabric Sea	ıt

Set of Glides

OP000317 Ace Mesh Back Black Fabric Seat

Options	Code	RRP
Mesh Back Black Fabric Seat	OP000317	£233
5 Star Chrome Base	AC000061	+£58

AC000029

KCUP2005

Ace Mesh Back Bespoke Stevia Blue Fabric Seat

Stock Option





SATURN







Adjustments



- Single lever rock and lock mechanism
- Flip back arms for closer at desk work
- Lumbar support pressure pad
- Tension controlled tilt





Options	Code	RRP
Mesh Back	EX000241	£251
5 Star Chrome Base	AC000061	+£58
Set of Glides	AC000029	+£21

Stock Option

Dimensions







Tilt Tension Adjustment



Lock Tilt Motion

VEGALITE MESH BLACK FRAME







- Mixed mesh, leather and fabric for a unique design
- Bonded leather headrest
- Tilt & tension mechanism
- Fixed armrest with PP pad





Options	Code	RRP
Mesh Back	EX000166	£228
Set of Glides	AC000029	+£21
Chrome Glide Set	AC000055	+£57

Dimensions



Adjustments



Gas Height Adjustment



Fixed Armrest



Tilt Tension Adjustment



Stock Option



BAYE MESH/LEATHER







- Ergo designed executive operator chair
- Faux leather and black mesh upholstery
- Single lever lock and tilt action
- Chrome base and boomerang arm design





Stock Option

Option	Code	RRP
Mesh Back & Black Faux Leather	OP000249	£258
Set of Glides	AC000029	+£21
Chrome Glide Set	AC000055	+£57

Dimensions Adjustments











Lock Tilt Motion

SIGMA NEW!



Award-winning design

- Folding arms, adjustable lumbar support, and a customisable headrest
- Breathable mesh back





Options	Code	RRP
Mesh Back & Black Fabric Seat	OP000320	£272
5 Star Chrome Base	AC000061	+£58
Set of Glides	AC000029	+£21





Adjustments





Height Adjustable Headrest



Tilt Tension



Lock Tilt Motion

Stock Option









BELLA LEATHER









- Stylish stitch detailing
- Hard-wearing fixed nylon armrests
- Lock tilt reclining with tension adjustment
- Seat height adjustment






Options	Code	RRP
Black Leather	EX000192	£208
5 Star Chrome Base	AC000061	+£58
Set of Glides	AC000029	+£21

Stock Option

Dimensions Adjustments











BELLA FABRIC



- Defined shoulder and headrest support
- One-touch tension adjustable tilt and lock action





EX000246 Bella Black Fabric EX000248 Bella Charcoal Fabric

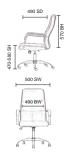
Options	Code	RRP
Blue Fabric	EX000247	£208
Charcoal Fabric	EX000248	£208
Black Fabric	EX000246	£208
5 Star Chrome Base	AC000061	+£58
Set of Glides	AC000029	+£21







Dimensions Adjustments









Fixed Armrest





VISITOR & CONFERENCE SEATING

Meetings – whether you embrace them or not, they often serve as the crucible for forging successful business ventures. In the contemporary, collaborative office environment, the notion of a company being the sole creation of one individual is increasingly rare. The era of collective thinking underscores the importance of harmonizing efforts to maximise our combined potential. This is where the significance of well-structured and effective meetings comes into play.

Whether you're engaged in discussions regarding the next sales and marketing campaign, negotiating pivotal deals, delving into intricate commercial details, or devising innovative internal work methodologies, performing at your best during meetings is paramount. Our range of seating options, designed for comfort, functionality, and style, will ensure you stay refreshed, engaged, and at ease. Our designers have meticulously crafted a diverse portfolio of seating solutions that cater to every need and budget, ensuring that your meetings are not just productive but also comfortable and purposeful.

VISITOR & CONFERENCE

SEATING



MIEN



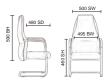


- Luxurious & contemporary design
- Stylish cantilever frame
- Outstanding upholstery & stitch detail





Dimensions









Options	Code	RRP
Black Leather	BR000211	£487
Black & Mink Leather	BR000212	£487

CLASSIC

- Soft padded leather
- Solid chrome frame
- Leather padded arms
- Large contoured seat













Options	Code	RRP
Black Leather	BR000030	£525
Tan Leather	BR000031	£525
White Leather	BR000032	£525







ADVOCATE





- Modern and stylish design
- Comfortable deep cushioning Chrome with cushioned arm pads

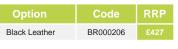




Stock Option

Dimensions





DESIRE



- Contoured backrest and seat fabric panels
- Chrome cantilever frame





Stock Options		
Black	White -eather	



Options	Code	RRP
Black Leather	BR000033	£382
White Leather	BR000034	£382

MOORE DELUXE

- 115kg WEIGHT RATING
- 2 FEARS

- Extra deep arm pads
- Padded chrome armrests
- Chrome cantilever frame





Dimensions



Option	Code	RRP
Black Leather	KC0152	£482

MOORE

- Bonded Black leather
- Matching padded arms
- Comfortable deep cushioning

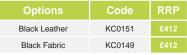














GALLOWAY





- Matching padded armrests
- Soft cushioned seat and backrest
- Black robust cantilever frame





Dimensions



CARMEN

- Fully upholstered in quality Grey fabric
- Natural solid wood frame
- Black foot rail

Stock Option

- Double curvature backrest
- Floor protectors





KC0119

KC0122

KC0123



Dimensions

Black Leather

Black Fabric

Blue Fabric





NOLA







- Classically Italian inspired visitor chair
- Curved seat and back for comfort
- Chrome detailing on frame & arms



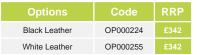
Dimensions











ASTRO



OP000224 Nola Black Bonded Leather Cantilever







- Black seat as standard
- Strong cantilever frame
- Ergonomic curves
- Mesh back support

Dimensions





Stock Option



Band 1 £246 Band 2 £269 Band 3 £292

Seat Upholstery See page 240 for full details Band 4 £315 Band 5 £338 Band 6 £361

Option	Code	RRP
Black Fabric Seat & Black Mesh Back	BR000307	£200

PORTLAND CANTILEVER





- Contoured back support
- Adjustable lumbar support
- Triple curvature seat
- Polished chrome base
- Height adjustable arms

Dimensions







 Bespoke Seat Upholstery
 See page 240 for full details

 Band 1
 £405
 Band 4
 £456

 Band 2
 £422
 Band 5
 £473

 Band 3
 £439
 Band 6
 £490

Mesh Back Black Fabric Seat

Mesh Back Black Fabric Seat

PORTLAND VISITOR

- Black seat as standard
- Extra strong chrome frame
- Features upholstered arm pads
- Heavy duty frame

Dimensions

EX000136



 Upholstery
 See page
 240 for full details

 Band 1
 £351
 Band 4
 £400

 Band 2
 £367
 Band 5
 £417
 Band 3 £384 Band 6 £433

BR000115



FLORENCE

- Stylish stay-clean white shell
- Fabric upholstered seat pad
- Double curvature backrest

Dimensions



Florence Sled Base



Florence High Stool



Florence Operator



Florence Stacker

NEW!



Florence Sled White Frame Fabric Seat Visitor Chair

NEW!



Florence Operator Chair Chrome Base



BR000209 Florence White Frame Fabric Seat Visitor Chair



Band 1 £396 Band 4 £463 Band 2 £418 Band 5 £486 Band 3 £441 Band 6 £508

Sled Frame Upholstery*

 Band 1
 £281
 Band 4
 £347

 Band 2
 £303
 Band 5
 £369

 Band 3
 £325
 Band 6
 £391

 Operator Chair Upholstery*

 Band 1
 £281
 Band 4
 £347

 Band 2
 £303
 Band 5
 £369

 Band 3
 £325
 Band 6
 £391

*See page 240 for full details.

Options	Colour	Code	RRP
Stool	Grey Fabric Seat	BR000210	£351
Sled Base	Grey Fabric Seat	BR000308	£237
Visitor	Grey Fabric Seat	BR000209	£219
Operator	Grey Fabric Seat	BR000312	£237





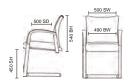
CARTER LEATHER





- Luxuriously dimensioned
- Faux leather upholstery
- Chrome arms
- Robust cantilever frame

Dimensions







Option	Code	RRP
Black Leather	BR000185	£321

METRO



Large cushioned seat

Stackable up to 4 high





Dimensions



 Upholstery
 See page 240 for rule dataset

 Band 1
 £308
 Band 4
 £353

 Band 2
 £323
 Band 5
 £368

 Band 3
 £338
 Band 6
 £383

ACADEMY FABRIC BACK





- Polished chrome frame
- Double curvature seat and back
- Heavy duty frame



ACADEMY BLACK NYLON BACK & FABRIC SEAT

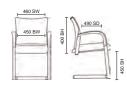


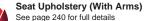


- Extra generous dimensions
- Polished chrome frame
- Double curvature seat and back
- Heavy duty frame



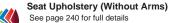
Dimensions





See page 240 for full details **Band 1** £325 **Band** Band 4 £363

Band 2 £338 Band 3 £350 Band 5 £375 Band 6 £388



Band 1 £315 Band 4 £353 Band 2 £328 Band 3 £340 Band 5 £365 Band 6 £378

Black Nylon with Arms BR000010 BR000011 Black Fabric without Arms



SWIFT VISITOR & CANTILEVER





- · Curved soft mesh back
- · Generously sized
- · Lightweight chrome frame
- Stackable up to 2 high



HAVANNA





- Strong sprung chrome frame
- Soft touch roll-around armrests
- Leather upholstery
- · Curved seat and back comfort

BR000050

Havanna Black Leather

Dimensions



Stock Option

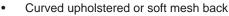
BRUNSWICK DELUXE CHROME FRAME

NEW!

NEW!



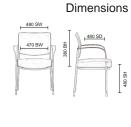




- Generously sized
- Stackable up to 4 high
- Lightweight chrome frame







Full Upholstery

See page 240 for full details

Band 1	£317	Band 4	£443
Band 2	£359	Band 5	£485
Band 3	£401	Band 6	£527

Seat Upholstery

See page 240 for full details

Band 1	£284	Band 4	£360
Band 2	£309	Band 5	£386
Band 3	£335	Band 6	£411

Mesh Back Seat Upholstery

See page 240 for full details

Band 1	£280	Band 4	£356
Band 2	£305	Band 5	£382
Band 3	£331	Band 6	£407

Options	Code	RRP
Mesh Back	BR000220	£229
Fabric Back	BR000222	£233
Castor Set	AC000064	+£27

BRUNSWICK DELUXE BLACK FRAME

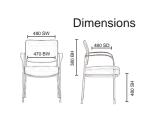




- Curved upholstered or soft mesh back
- Generously sized
- Stackable up to 4 high
- Robust steel frame







Full Upholstery

See page 240 for full details

Band 1	£301	Band 4	£419
Band 2		Band 5	
Band 3	£380	Band 6	£498

Seat Upholstery

oce page 240 for full details				
Band 1	£268	Band 4	£337	
Band 2	£291	Band 5	£360	
Band 3	£314	Band 6	£383	

Mesh Back Seat Upholstery See page 240 for full details

Band 1 £264 Band 2 £287 Band 3 £310 Band 4 £333 Band 5 £356 Band 6 £379

Options	Code	RRP
Mesh Back	BR000221	£218
Fabric Back	BR000223	£222
Castor Set	AC000064	+£27







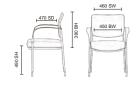
BRUNSWICK CHROME FRAME





- Curved soft mesh back
- Generously sized
- Lightweight chrome frame
- Stackable up to 4 high

Dimensions





Options	Code	RRP
Black Fabric Seat	BR000021	£185
k Fabric Seat with Arms	BR000025	£201

Stock Option





Bespoke Seat Upholstery (With Arms)

Band 4 £296

See page 240 for full details

Band 1 £239 Band

Band 2 £258 Band

Band 3 £277 Band

Band 5 £315 Band 6 £334

Bespoke Seat Upholstery (Without Arms)

See page 240 for full details

Band 1 £221 Band 2 £239 Band 3 £257 Band 4 £275 Band 5 £293 Band 6 £311

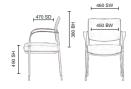
BRUNSWICK BLACK FRAME





- Robust steel frame
- Stackable up to 4 high
- Breathable mesh back
- Double curvature deep seat

Dimensions





BR000020 Black Fabric Seat Black Fabric Seat with Arms BR000024

Stock Option





Bespoke Seat Upholstery (With Arms)

 See page 240 for full details

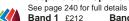
 Band 1 £229
 Banc

 Band 2 £248
 Banc

 Band 3 £267
 Banc

Band 4 £286 Band 5 £305 Band 6 £324

Bespoke Seat Upholstery (Without Arms)



Band 1 £212 Band 2 £230 Band 4 £267 Band 5 £286 Band 6 £304 Band 3 £248

ISO BEECH





- Stackable up to 12 high
- Curved wooden backrest
- · Lightweight robust frame
- · Minimum order of 4, priced individually

Dimensions







Options	Code	RRP
Chrome Frame & Beech	BR000066	£126
Linking clip (Page 211)	AC000060	+£6
Left Handed Writing Tablet (Page 211)	BR000302	+£68
Right Handed Writing Tablet (Page 211)	BR000074	+£53
Arms Set (Page 211)	AC000002	+£41

ISO MESH BACK & FABRIC SEAT

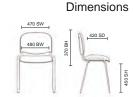




- Stackable up to 12 high
- · Padded seat and ventilated mesh back for comfort
- Minimum order of 4, priced individually

KCUP1193 ISO Black Frame Mesh Back & Bespoke Fabric Tansy Purple





Seat Upholstery Chrome Frame See page 240 for full details

Band 1 £161 Band 4 £207 Band 2 £176 Band 5 £223 Band 3 £192 Band 6 £238

Seat Upholstery Black Frame See page 240 for full details

Band 1 £145 Band 4 £188 Band 2 £159 Band 5 £203 Band 3 £174 Band 6 £217

Options	Code	RRP
Mesh Back & Black Frame	BR000060	£116
Mesh Back & Chrome Frame	BR000073	£130
Linking clip (Page 211)	AC000060	+£6
Left Handed Writing Tablet (Page 211)	BR000302	+£68
Right Handed Writing Tablet (Page 211)	BR000074	+£53
Arms Set (Page 211)	AC000002	+£41

Stock Option

ISO FABRIC & CHROME FRAME





- Available in Black, Blue, Wine and Charcoal as standard
- Stackable up to 12 high
- Lightweight robust frame
- Minimum order of 4, priced individually

Dimensions





Options	Code	RRP
Black Fabric	BR000067	£94
Blue Fabric	BR000068	£94
Charcoal Fabric	BR000069	£94
Wine Fabric	BR000299	£94
Linking clip (Page 211)	AC000060	+£6
Left Handed Writing Tablet (Page 211)	BR000302	+£68
Right Handed Writing Tablet (Page 211)	BR000074	
Arms Set (Page 211)	AC000002	+£41



Full Upholstery See page 240 for full details Band 1 £162 Band 4 £264 Band 2 £196 Band 5 £298 Band 1 £162 Band 2 £196 Band 3 £230 Band 6 £332

ISO FABRIC & BLACK FRAME





- Lightweight black frame
- Available in 4 colours as standard
- Minimum order of 4, priced individually

Dimensions







Options	Code	RRP
Black Fabric	BR000055	£89
Blue Fabric	BR000057	£89
Charcoal Fabric	BR000059	£89
Wine Fabric	BR000064	£89
Linking clip (Page 211)	AC000060	+£6
Left Handed Writing Tablet (Page 211)	BR000302	+£68
Right Handed Writing Tablet (Page 211)	BR000074	+£53
Arms Set (Page 211)	AC000002	+£41

Full Upholstery See page 240 for full details

Band 6 £320

Band 1 £155 Band 2 £188 Band 4 £254 Band 5 £287

Band 3 £221

ISO VINYL & CHROME FRAME





- Available in Black or Blue vinyl
- Stackable up to 12 high
- Wipe clean seat and back
- · Floor protectors
- · Minimum order of 4, priced individually





Dimensions



Options	Code	RRP
Chrome Frame & Black Vinyl	BR000071	£109
ISO Chrome Frame & Blue Vinyl	BR000072	£109
Linking clip (Page 211)	AC000060	+£6
Left Handed Writing Tablet (Page 211)	BR000302	+£68
Right Handed Writing Tablet (Page 211)	BR000074	+£53
Arms Set (Page 211)	AC000002	+£41



ISO VINYL & BLACK FRAME

- Available in Black or Blue vinyl
- · Padded vinyl for additional comfort
- Stackable up to 12 high
- Floor protectors
- Minimum order of 4, priced individually









Options	Code	
Black Frame & Black Vinyl	BR000062	£99
Black Frame & Blue Vinyl	BR000063	£109
Linking clip (Page 211)	AC000060	+£6
Left Handed Writing Tablet (Page 211)	BR000302	+£68
Right Handed Writing Tablet (Page 211)	BR000074	+£53
Arms Set (Page 211)	AC000002	+£41



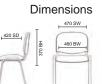
ISO POLY BLACK FRAME





- Easy to wipe clean poly material
- Curved polypropylene seat & back
- Stackable up to 12 high
- Minimum order of 4, priced individually





Options	Code	RRP
Black Frame Poly Black	BR000056	£85
Black Frame Poly Blue	BR000058	£85
Linking clip (Page 211)	AC000060	+£6
Left Handed Writing Tablet (Page 211)	BR000302	£68
Right Handed Writing Tablet (Page 211)	BR000074	+£53
Arms Set (Page 211)	AC000002	+£41

ISO WRITING TABLET KIT & ARMS SET







We recommend not stacking the ISO



AC000060 ISO Linking Clip (Links a pair of any ISO stacking chairs together)

Options	Code	RRP
Left Handed Writing Tablet	BR000302	£68
Right Handed Writing Tablet	BR000074	£53
Arms Set	AC000002	£41
Linking Clip (Single)	AC000060	+£6

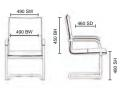
ECHO





- Polished chrome frame
- Stackable up to 4 high
- Supplied fully assembled

Dimensions









Colour	Code	RRP
Black Bonded Leather	BR000178	£270
Red Bonded Leather	BR000037	£270
White Bonded Leather	BR000038	£270

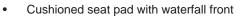
Stock Option







BELLA CANTILEVER



Cushioned dished seat design

Contoured backrest for added comfort





Dimensions









BR000300 Bella Medium Back Black Bonded Leather Black Frame Cantilever Chair

Options	Code	RRP
Black Bonded Leather	BR000300	£208



MILAN FOLDING CHAIR





- Soft vinyl upholstery
- Stylish chrome frame
- Easily folds flat for discreet storage
- Floor protecting feet





Dimensions



Chrome Frame & Black Vinyl BR000304 Writing Table AC000065

SICILY FOLDING CHAIR NEW!







- Soft vinyl upholstery
- Stylish chrome frame
- Easily folds flat for discreet storage
- Floor protecting feet
- Minimum order of 4, priced individually

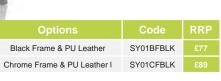


SY01CFBLK Sicily Folding Black PU Leather Stock Options



SY01BFBLK Sicily Folding Black PU Leather Black Frame Chair







BANQUET

- Available with a black frame
- Lightweight
- Stackable up to 10 high
- Minimum order of 4, priced individually



BR000197 Banqueting Black Frame & Blue Fabric

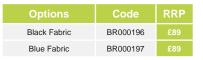








BR000196 Banqueting Black Frame & Black Fabric





MADRID





- Available with or without arms
- Stackable up to 4 high (arm variant cannot be stacked)
- Waterfall comfort seat



POLLY





- Easy to clean
- One-piece polypropylene
- Side supports add to strength
- Stackable up to 12 high
- Minimum order of 4, priced individually



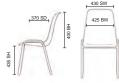
BR000202 Polly Black Polypropylene



BR000203 Polly Blue Polypropylene

Options Code RRP Black Polypropylene BR000202 £57 Blue Polypropylene BR000203 £57









STUDIO SOFT SEATING RANGE

Introducing our exquisite collection of sofas and armchairs, crafted with the utmost attention to detail in sumptuous bouclé and other opulent luxury fabrics. Elevate your living space with timeless elegance and unparalleled comfort, designed to transform your home into a haven of sophistication.

Indulge in the tactile pleasure of our bouclé upholstery, a fabric renowned for its softness and texture, adding a touch of glamour to every room. Our expert artisans have meticulously woven each thread to create a seamless blend of style and substance.

Experience the epitome of relaxation as you sink into the plush cushions of our sofas and armchairs. Sink back, unwind, and let the world melt away as you revel in the support and luxury of our meticulously handcrafted seating.

Our extensive range offers a spectrum of designs, from sleek and contemporary to classic and timeless. Whether you seek the understated beauty of neutral tones or the vibrant allure of bold colors, our collection caters to all tastes and aesthetics.

With meticulous craftsmanship, attention to detail, and a commitment to using only the finest materials, our sofas and armchairs are more than just furniture; they are an embodiment of luxury and comfort, a testament to your discerning taste.

Transform your home into a sanctuary of opulence with our new range of bouclé and luxury fabric sofas and armchairs. Elevate your living space, embrace sophistication, and indulge in unrivaled comfort. Explore our collection today and discover the perfect piece to complement your lifestyle. Your journey to refined living begins here.



STUDIO SOFT SEATING RANGE



PHOEBE CURVED SOFA PAGE 219



PHOEBE SWIVEL CHAIR PAGE 219



PHOEBE FOOTSTOOL PAGE 219







LULU PAGE 223



BOHO PAGE 223

PHOEBE









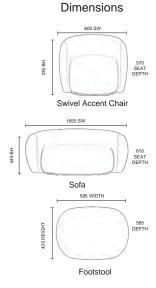
- A masterpiece of comfort and style
- Graceful design and opulent cream bouclé upholstery
- Luxurious cushions for unrivalled comfort
- Matching Footstool and Armchair (sold separately)

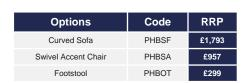


PHBSA
Phoebe Swivel Accent Chair Cream Boucle



PHBSF
Phoebe Curved Sofa Cream Boucle Fabric








PHBOT
Phoebe Footstool Cream Boucle Fabric



MIMI











- Graceful contours and impeccable craftsmanship
- Light grey bouclé fabric adds refinement and sophistication
- Luxurious cushions offer unmatched comfort and support
- Ideal for hosting guests or unwinding at home
- Unique curved design enhances interior decor
- The ultimate focal point for gatherings







EMMY

NEW!



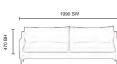


- Exquisite three-seater sofa
- Soft light grey finish for sumptuous elegance
- Designed for ultimate comfort and style
- Plush cushioning for unparalleled lounging
- Inviting retreat for unwinding or hosting guests Timeless elegance with soft light grey upholstery
- Versatile addition to any interior decor





Dimensions



Code	RRP
EMYSF	£1,657



ВОНО



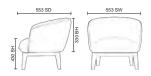






- Available in Old Rosa fabric
- Plush cushions for unparalleled relaxation
- Wooden legs provide stability and warmth
- Crafted with precision for a harmonious blend of textures and hues

Dimensions







Contact us for further information on our range of bespoke upholstery options.

BOHO NEW!

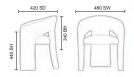






- Available in the captivating forest green fabric
- Exceptional craftsmanship with a touch of British charm
- Generously padded seat and armrests

Dimensions





Code **BOHAR**



AGILE SOFT SEATING

Workspace dynamics are undergoing a profound transformation. We now invest more time within them, face higher expectations during our stay, and engage in a broader spectrum of interactions with colleagues than ever before.

Soft seating eliminates the barriers that can sometimes emerge from conventional desk and visitor arrangements. Instead, it cultivates a collaborative environment where creativity and solution-oriented discussions flourish.

Our range of soft seating is meticulously crafted in the United Kingdom, integrating premium features such as ecofriendly hardwood frames, high-density reflex foams, robust webbing suspension, and top-tier designer fabrics.

You have the freedom to select from a range of foot and leg profiles at no additional cost. Moreover, you can enhance your workspace with optional extras like power outlets and USB charging ports.

AGILE SOFT SEATING



WYNNE SOFA & ARMCHAIR





- Comfy high back seating with curved arms for support
- Reversible seat cushion has removable cover
- All seams double stitched for strength and neatness
- Hardwood frames from eco' sustainable forests



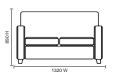
Wynne Armchair in Ultima Atlantic Faux Leather



WYNNWMOCNE1 Wynne Sofa in Ultima Mocha Faux Leather

Dimensions







WYNNSCHINE1 Wynne Armchair in Ultima Chilli Faux Leather



Sofa Upholstery Band 1 £2,243 Band 2 £2,317 Band 3 £2,353













ALTUS





- High sided privacy pod
- All seams double stitched for strength and style
- Hardwood frame from sustainable forests with resin bonded panels
- High density reflex foam on seats and backs



ALTUSCYCCH1SCKT Altus convo' booth in Era Cycle Fabric



ALTUSPERCH1SCKT Altus convo' booth in Era Period Fabric



ALTUSCRECH1SCKT Altus convo' booth in Ultima Cream Faux Leather

















LOOMIS





- Flexible push lock connective system
- Units can be chairs, sofas or multi-unit runs
- Plastic glides as standard
- Hardwood frames from eco' managed sources
- Deep high density reflex foams



Loomis Multi-unit in Warwick Poppy Fabric



LOOMMEVEBP1 Loomis chair in Era Everlasting Fabric

Dimensions





p228



LOOMCPERBP1 Loomis corner unit in Era Period Fabric















ROSELLE



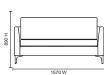


- Executive high back lounger style seating
- Supportive lumbar cushion
- Cushion covers removable for easy cleaning
- Double stitched seams for strength and neatness











Armchair Upholstery Band 1 £1,587 Band 2 £1,628 Band 3 £1,651

Fabric options available on page 245

Swivel Upholstery

Band 1 £1,794 Band 2 £1,840

Band 3 £1,858

Sofa Upholstery

Band 1 £1,977 Band 2 £2,059 Band 3 £2,101



ROSESCRECH1

Roselle Armchair in Ultima Cream Faux Leather

Feet Options

















NAPA

The Napa suite of seating features the highest quality English craftsmanship.

Skilled woodworkers fashion hardwood frames to create a base on which they place resin bonded panels, heavily elasticated webbing suspension and high-density foam overlays.

All upholstery features double stitching for strength and neatness. There is a choice of stylish brushed aluminium, hard or light wood legs.

Napa comes as a single large chair unit, a generous double sofa or a swivel chair version.

NAPA





- Compact sofa chair or sofa system
- Units have simple metal push-lock fasteners
- Choice of leg profiles
- Hardwood frames from sustainable eco' forests
- High density reflex foam seats and backs

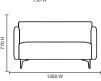


NAPBSCYCSW1 Napa Slim Arm Swivel Chair in Era Cycle Fabric











Armchair Upholstery Band 1 £1,311 Band 2 £1,348 Band 3 £1,367

Fabric options available on page 245

Swivel Upholstery

Band 1 £1,619 Band 2 £1,656 Band 3 £1,674

Sofa Upholstery

Band 1 £1,458 Band 2 £1,504

Band 3 £1,573

Fabric options available on page 245



NAPBSCYCCH1 Napa Slim Armchair in Era Cycle Fabric













Power Module RRP +£333

PELLA





- Double stitched seams for extra strength
- Hardwood frames from sustainable eco' source
- Fitted with acrylic glides as standard



PELCWCYC
Pella Armchair in Era Cycle Fabric



Dimensions



PORSSBLA
Pella Armchair in Flint Faux Leather

OTTAWA & CROFTON





- Hardwood frame from sustainable forest source
- Multi purpose; works as a bench, stool, corner unit or table.
- Heavy duty elasticated webbing suspension
- Highly resilient reflex foam base



OTTASMARBP1
Ottawa Bench/Table in Warwick Marmalade Fabric



CROFSPERBP1
Crofton Stool/Table in Era Perennial Fabric







Crofton Upholstery Band 1 £496 Band 2 £515 Band 3 £525







NEO





- Black soft-touch leather & Black fabric
- Thick padded arms
- · Curvature and cushioned seat and back comfort



BR000099 Neo Single Tub in Black Fabric

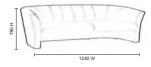


BR000105 Neo Twin Tub in Black Leather

Options	Code	RRP
Single Tub in Black Fabric	BR000099	£549
Single Tub in Black Leather	BR000100	£549
Twin Tub in Black Fabric	BR000106	£779
Twin Tub in Black Leather	BR000105	£779
Neo Table in Black Fabric	BR000095	£245
Neo Table in Black Leather	BR000096	£245
Neo Glass Top	BR000103	+£89

Dimensions







BR000095 (Black Fabric Table) + BR000103 (Glass top) Neo Table in Black Fabric with optional Glass Table Top



INFINITY BLACK LEATHER





- Soft-touch black buttoned bonded leather
- Stylish silver leg and base sub frame
- Modular system for versatile shape building



Infinity Modular in Black Leather

Options	Code	RRP
Modular Corner Unit Sofa Chair	BR000198	£526
Modular Straight Back Sofa Chair	BR000200	£495
Modular Cube Chair	BR000199	£308



BR000199 Infinity Cube Stool in Black Leather











BR000200 Infinity Seat in Black Leather



BR000198 Infinity Corner in Black Leather

Stock Fabric





WORKSPACE & ACCESSORIES

Designing the perfect office ambiance is a comprehensive task that extends beyond the simple act of acquiring a new chair or opting for an alternative desk.

Your office environment places an array of demands upon you, and some of these can be satisfied by customizing a chair to deliver the exact performance or style you desire.

Other demands revolve around the creation of an aesthetically pleasing workspace that significantly impacts the appearance and effectiveness of your work area.

Our carefully curated assortment of accessories and workspace solutions is tailored to ensure that your work environment remains precisely as you desire it: enjoyable, efficient, and visually appealing.

WORKSPACE & ACCESSORIES



STAR BASE PAGE 238

HIGH RISE KIT PAGE 238

SEAT SLIDE PAGE 238



ECLIPSE ARMS PAGE 238



AIR PUMP LUMBAR SUPPORT PAGE 238



ISO LINKING CLIP PAGE 238



CASTORS PAGE 239

COAT STANDS PAGE 239

STAR BASE & GAS LIFTS



AC000062 Black Nylon Base



AC000061 Chrome Base



AC000036 9" Chrome Gas Lift



AC000032 9" Black Gas Lift

Options	Code	RRP
Gas Lift 7" Black	AC000031	£16
Gas Lift 7" Chrome	AC000035	£21
Gas Lift 7" HD Black	AC000052	£105
Gas Lift 8" Black	AC000048	£25
Gas Lift 8" Chrome	AC000049	£31
Gas Lift 9" Black	AC000032	£26
Gas Lift 9" Chrome	AC000036	£27
Gas Lift 11" Black	AC000033	£32
Gas Lift 11" Chrome	AC000050	£42
Gas Lift 15" Black	AC000034	£42
Gas Lift 15" Chrome	AC000051	£55
Memory Return Gas Lift	AC000053	£50

Star Base

5 Star Chrome Base	AC000061	£58
5 Star Nylon Base	AC000062	£51

ASSORTED

Please call to enquire about accessory product compatibility.



KC0179 High Rise Kit Complete



AC000037 Seat Slide Mechanism



AC000063 Air Pump Lumbar Support



AC000060 ISO Linking Clip (Links a pair of any ISO stacking chairs together) See pages 208-211 for ISO seating

Options	Code	RRP
High Rise Kit Complete*	KC0179	£106
Seat Slide*	AC000037	£49
Air Pump Lumbar Support*	AC000063	£51
ISO Linking Clip*	AC000060	£6

*Please note that components are not compatible with all chairs

ARMS



OP000164 Eclipse Plus Height Adjustable Arms See pages 144-149 for Eclipse Plus seating



OP000163 Eclipse Plus Loop Arms See pages 144-149 for Eclipse Plus seating



AC000045 Eclipse Plus Height Adjustable Arms See pages 144-149 for Eclipse Plus seating

Options	Code	RRP
Eclipse Plus Height Adjustable & Folding Arms	AC000045	£72
Eclipse Plus Height Adjustable Arms	OP000164	£56
Eclipse Plus Loop Arms	OP000163	£41

CASTORS & GLIDES

- Twin Castors: Our standard castor set
- Brake Loaded: Only operates when the user is sitting
- Brake Unloaded: Only operates when the user is not sitting
- Soft Wheel: Soft tyres that work better on hard wood floors & vinyl
- Glides: Rubber or plastic feet that provide a protective base



AC000027 Set of castors. Available in different varieties as a set of five



AC000029 Set of 5 Glides

Options	Code	RRP
Brake Loaded Castors (Set of 5)	AC000027	£22
Unloaded Brake Castors (Set of 5)	AC000054	£27
Twin Wheel Castors (Set of 5)	AC000028	£27
Anti Static Castors (Set of 5)	AC000056	£79
Soft Wheel Castors (Set of 5)	AC000024	£27
Chrome Glides (Set of 5)	AC000055	£27
Glides (Set of 5)	AC000029	£21

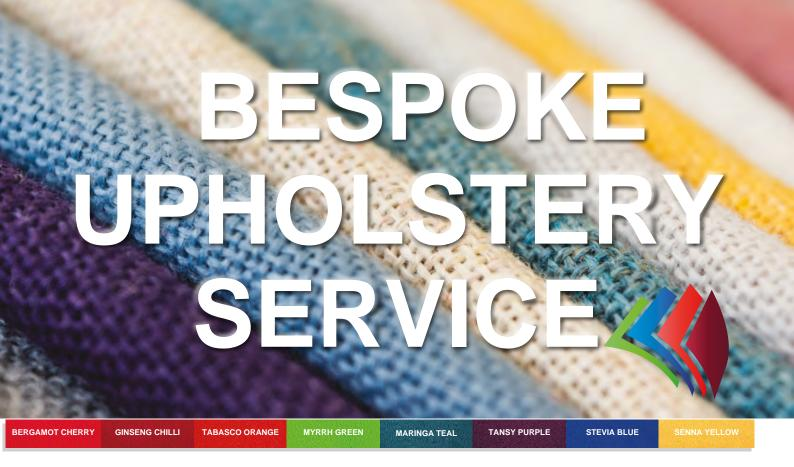
COAT STANDS

Keep coats and jackets tidy with these stylish coat stands.





Options	Code	Width	Depth	Height	RRP
Classic Silver Coat Stand	SS0001	380	380	1870	£231
Revolving Coat Stand	SS0004	380	380	1890	£310
Space Saver 5 Hook Coat Rail	SS0005	200	620	90	£117



Specialised Upholstery

& Fast Track Fabrics

Our dedicated upholstery studio brings together seasoned craftsmen and upholsterers to create customised variations of the exceptional seating and screening solutions we offer.

This allows you to choose from an extensive range of hues, textures, and fabric categories. Many seasoned professionals now opt for non-standard fabric choices to align with corporate branding, distinguish various functional zones within a business setting, or simply as a matter of personal taste to enhance and uplift.

For those in a hurry, we offer rapid turnaround times on our fabric selections, imbuing our products with an added layer of sophistication and a unique tactile experience.

Look out for the custom fabric swatch symbol, which indicates items that can be tailored in a multitude of materials and colour schemes.

Please note, the customised images displayed have either been upholstered using our premium 'Band 1 Fast Track Fabric' or have been digitally manipulated to approximate the appearance. They may not represent a completely accurate depiction, as batch-to-batch colour variations are to be expected. Physical fabric samples are available upon request.



Our in-house machinists, who are highly skilled and possess years of expertise in upholstery, are adept at producing work of an exceptional standard.



Our in-house machinists, who are highly skilled and possess years of expertise in upholstery, are adept at producing work of an exceptional standard.



MATERIAL NAME	B1	B2	В3	В4	В5	В6	WOOL PERCENTAGE	BS 7176 Medium Hazard
Cara	0						100% Polypropylene	
Carlow	0						100% Polypropylene	
Citadel	0						100% FR Polypropylene	
Era	_						100% Polyester	
Phoenix							100% Polyester	
Rivet	0						100% Repreve® Recycled Polyester	
Target							100% Polyester	Yes
Advantage		0					60% Polypropylene, 30% Wool, 10% Viscose	
Château		0					100% FR Polypropylene	
Era 170		0					100% Polyester	
Gravity		0					100% Polyester	
Lucia							100% Post Consumer Recycled Polyester	
Lucia CS							100% Trevira CS® Flame Retardant Polyester	
Manhattan							100% Recycled Polyester	
Quest**							100% post-consumer recycled polyester including 75% SEAQUAL fibre	
Replay**								
Sonus							FHR: 72% Polyester, 18% Polyamide, 10% Viscose FHU: 57% Polyester, 43% Poly-amide	
Sprint							100% Polyester	
Urban							100% Recycled FR Polyester	Yes
Vita							Surface: 98.5% PVC, 1.5% PU Substrate: 50% Polyester, 50% Cotton	Yes
X2							100% Recycled FR Polyester	Yes
Xtreme							100% Recycled FR Polyester	Yes
Aspect							75% Trevira CS® FR Polyester, 25% Polyester	Yes
Main Line Flax							70% Virgin Wool, 30% Flax	Yes
Main Line Plus							67% Wool, 20% FR Viscose, 13% Viscose	Yes
Manila							Surface: 100% PVC Substrate: 100% Cotton	Yes
Nexus							100% Polyester	
24/7 Flax							50% Polyamide, 30% Wool, 20% Flax	Yes
24/7+							50% Polyamide, 33% Wool, 10% FR Viscose, 7% Viscose	Yes
Blazer Lite							100% Virgin Wool. Non metallic dyestuffs	
Halcyon Aspen							100% Polyester with TriOnyx backcoat	Yes
Halcyon Blossom							100% Polyester with TriOnyx backcoat	Yes
Halcyon Cedar							100% Polyester with TriOnyx backcoat	Yes
Hemp							60% Virgin Wool, 40% True Hemp	Yes
Hi-Tech							60% Polypropylene, 29% Wool, 10% Viscose, 1% Carbon Fibre	
Intervene Plain							100% Recycled Polyester with TriOnyx backcoat	Yes
Intervene Texture							100% Recycled Polyester with TriOnyx backcoat	Yes
Main Line Twist**							70% Virgin Wool, 30% Flax	Yes
Oceanic**							100% Post-consumer Recycled Polyester, including 50% SEAQUAL yarn	Yes with cotton backing
Sumi**							90% wool, 10% Polyamide	Yes with cotton backing
Synergy							95% Virgin Wool, 5% Polyamide	Yes +FR
Synergy 170							95% Virgin Wool, 5% Polyamide	Yes*
Aquarius							100% Virgin Wool	Yes +FR
Blazer							100% Virgin Wool	Yes +FR
Silk							67% Wool, 22% Flax, 11% Silk	Yes
Synergy							95% Virgin Wool, 5% Polyamide	Yes
Synergy 170							95% Virgin Wool, 5% Polyamide	Yes
Track							100% Trevira CS® FR Polyester	Yes
Craggan Flax							85% Virgin Wool, 10% Flax, 5% Polyamide	V
Deca**							Surface 100% PU/ Substrate 100% cotton	Yes
Individuo							95% Virgin Wool, 5% Polyamide	Yes +FR
Kyoto**							90% wool, 10% Polyamide	Yes with cotton backing
Stripes							95% Virgin Wool, 5% Polyamide	Yes
Regent**							100% FR Polyester	Yes
Yoredale**							95% Wool, 3% Polyester, 2% Polyamide	Yes

CAMIRA RANGE FABRIC GUIDE

Fabric:

Our primary partner is Camira Fabrics who are one of the world's leading manufacturers of fabrics for commercial interiors market from their base in Yorkshire, England. They make more than eight million metres of fabric a year and are registered to ISO 9001 and 14001 standards.

The popular Fast Track textiles selection features eight of Camira's best-selling options from the Phoenix and Xtreme ranges. Phoenix (prefixed YP) is a heavy-duty, 100% polyester material with 10 years guarantee and rated to up to 100,000 Martindale rub testing. It has EN1221 Cigarette and Match flammability rating and BS 7176 low hazard rating.

Fabric name Camira name/code

Bergamot Cherry
Ginseng Chilli
Tabasco Orange
Myrrh Green

Belize YP105
Guyana YP051
Tortuga YS168
Madura YS156

Maringa Teal Montserrat YP011
Tansy Purple Tarot YP084
Stevia Blue Scuba YP082
Senna Yellow Solano YP110

Xtreme (prefixed YS) is a 100% recycled flame retardant polyester fabric. It is guaranteed for 10 years and certified to 100,000 Martindale rub cycles. It is rated to EN 1021 – 1 Cigarette, EN 1021 – 2 Match and BS 5852 Ignition Source 5.

Our new Agile Office range of soft seating (separate brochure) features Camira's best-selling Era range of subtle, two-tone baby herringbone weave as an entry-level option. The fabrics are highly rated with a 10-year guarantee certified to 100,000 Martindale rub cycles. It is rated to EN 1021 – 1 Cigarette, EN 1021 – 2 Match and BS 7176 Low Hazard flammability.

We can upholster in any other Camira fabric including sumptuous 100% virgin wool weaves such as Craggan and Blazer, earth naturals such as Nettle Nomad and designer favourites like Contact and Synergy.

You can view them all online:

www.camirafabrics.com/fabrics-and-samples

CAMIRA FABRIC SAMPLES

FAST TRACK



XTREME



X2



BLAZER





RIVET



MACFLEX RANGE FABRIC GUIDE

Our first line vinyl supplier is the family-run Macflex international. We stock a large range of their contract vinyls and can access others immediately.

Vinyls covering educational, commercial, leisure, public seating and hospitality. There are also specialist wipe-clean vinyls for industrial and heavy-duty use, fabrics for healthcare and similar areas that feature an antibacterial/anti-fungal treatment.

You can view the ranges and certifications at www.macflex.com/contract-upholstery

MATERIAL NAME	В1	B2	В3	В4	B5	В6	COMPOSITION	RATING
Alvor							PVC 90% Cotton 5% Polyester 5%	CRIB 5
Oporto							90% PVC 10% Polycotton	BS 5820 0 + 1
Estoril							PVC 83% PU 2% Viscose 5% PES 10%	CRIB 5 SANIPROOFED
Garbe							88% PVC 12% poly/cotton	CRIB 5 SANIPROOFED, UV STABLE
Portus							90% PVC 10% polycotton	CRIB 5 SANIPROOFED, UV STABLE
Savanna							90% PVC 10% polycotton	CRIB 5 SANIPROOFED
Sintra							90% PVC 10% polyester	CRIB 5 SANIPROOFED
Delta							83% PVC 17% CO/PES	CRIB 5 SANIPROOFED

MACFLEX FABRIC SAMPLES



AGILE SOFT SEATING FABRIC GUIDE

ERA

A stylish, clean-cut fabric family from the international Yorkshire mill, Camira. It is highly specified in achieving outstanding resistance to rub tests and is extensively used in domestic and contract applications.

ULTIMA

A cornerstone of the prestigious Christina Marrone design house these faux leather finishes have exceptional soft-touch appeal and the high wear factors of a high quality product. They are easy to wipe clean (avoiding any chemicals or soap) and have a 30% cotton content for a natural feel.

DOLLY

A richly textured, deceptively hard-wearing fabric suite with the look and feel of wool. Treated with a super stain guard finish that helps protect against stains & spills.

For free samples:

www.camirafabrics.com/fabrics-and-samples/era www.warwick.co.uk/qualities/dolly

BAND 1 - CAMIRA ERA



BAND 2 - CRISTINA MARRONE ULTIMA



BAND 3 - WARWICK DOLLY





INDEX

FURNITURE

HEIGHT ADJUSTABLE DESKS

Air Back to Back Desks Air Back to Back Accessories Air Sit Stand Desks Air Sit Stand Accessories

OSLO DESKS

P18 Bench Desks

EVOLVE PLUS BENCH DESKS

Bench Desks Bench Accessories

IMPULSE FURNITURE RANGE

Bench Desks Box Frame Tables **Black Series** P17 Conference Panel End Tables P**70** Conference Tables P**70** Contract Cantilever Desks P**42** Folding & Fliptop Tables P68 Italia Tables P**60** Contract Panel End Desks P**50** P80 P66 Desk Accessories Post Leg Tables P**72** Contract Cable Managed Desks P46 Contract Two Tone Desks P54

HOME OFFICE

Chester Desk Fleur Desk

HIGH GLOSS

Desk High Cupboard Height Adjustable Tables Writable Tables

DESK ACCESSORIES

Cable Management Trays Cable Management Spines Desk Top Screens (Impulse) Steel Mobile Pedestals

OFFICE SCREENS

Backdrop Screen Desktop Screen Floor Screen Vision Screen

QUBE STORAGE

Accessories Stationary Cupboards Filing Cabinets Steel Lockers Tambour Cupboards

SECURITY

Cash Deposit Datacombi Safe Fire & Security Safe Fire Ranger Safe Fortress Security Safe Home & Office Safe Key Cabinet Key Deposit Safe Vertical Fire File

SEATING

POSTURE

Chiro Range Chiro Plus Range P**102** Domino P120 Ergo Click Ergo Click Plus P**112** Ergo Twist Onyx P110 Sitall Deluxe Spry Stealth II

TASK & OPERATOR

Barcelona Deluxe Camden P143 Chiro Range P132 Crew P151 Denver P134 Dura P142 Eclipse Plus Range P144 Ergo Twist P129 Esme P136 Flex P127 Florence P141 Fuller P137 Galaxy P133 Iris P150 Jackson P143 Jet P134 **Kneeling Stools** P151 Lisbon P135 Malaga & Draughtsmans Kit P141 Palma P137 Portland Range P130 Regent P124 Relay P138 Storm P135 The Mave P140 Victor II P136 Zeus

HEAVY DUTY (HD)

Houston HD Portland HD Texas HD

EXECUTIVE

Ace P189 Advocate P177 Baye P191 Bella Range P192 Carter P186 Chelsea P169 Chesterfield P169 Classic P170 Dallas P188 Desire P179 Ezra P183 Galloway P181 Hatley P188 Hawkes P187 Horizon P174 Lucia P166 Lula P171 Mien Range P171 Mirage II P168 Moore Range P185 Nola Range P182 Olive P160 Ontario P186 Oscar P184 Penza P177 Plaza P184 Rocky P180 Sanderson II P168 Saturn P190 Savoy P168 Sigma P191 Thrift P187 Tunis P150 Vegas P180 Vegalite P190 Winsor P178 Xenon P172 Zure P160

VISITOR & CONFERENCE

Academy Advocate Astro Banquet Bella Cantilever Brunswick & Deluxe Carmen Range Carter Cantilever Classic Cantilever Desire Cantilever Echo Florence Range Galloway Cantilever Havanna ISO Range Madrid Metro Mien

Milan Moore Cantilever Range Nola Cantilever Pollv Portland Range Sicily Swift Range

STUDIO SOFT SEATING

Boho P**223** P**221** Emmy P223 Lulu Mimi P221 Phoebe

AGILE SOFT SEATING

Crofton Infinity Loomis P230 P234 P233 Napa Neo Ottawa Pella Roselle Wynne

WORKSPACE & ACCESSORIES

Arms Castors & Glides Coat Stands Gas Lifts P**238** ISO Linking Clip Seat Slide & Air Pump Star Bases

UPHOLSTERY

Fast Track Upholstery P240 Camira Range P**242** Macflex Range P**244** Agile Soft Seating P245

